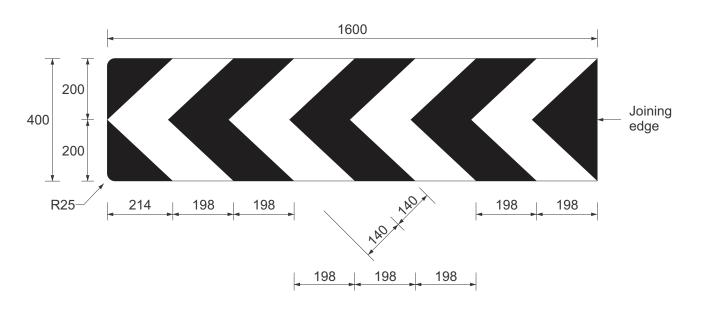
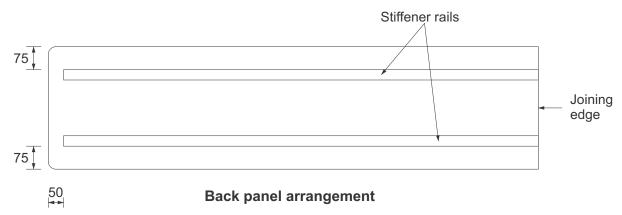
# Signface Design Specifications

"D" Q-Series





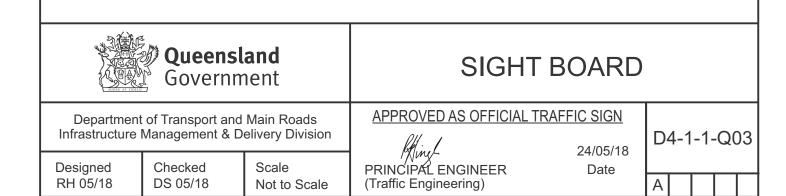


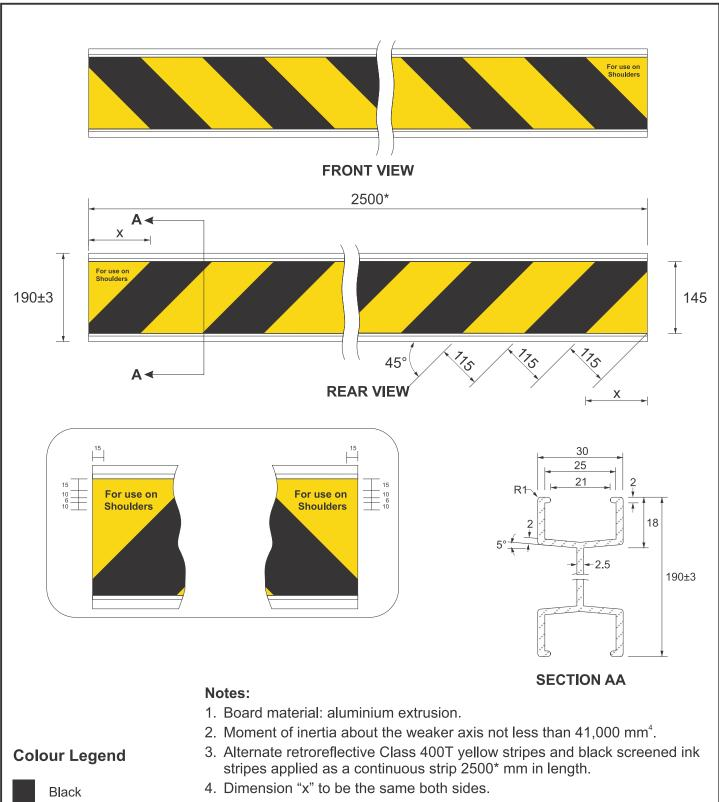
Black

Retroreflective white

#### **Notes**

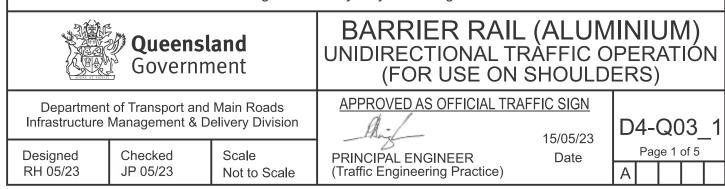
- 1. This sign is used for new sight board installations where two D4-1-1-Q03 unidirectional hazard markers may be used.
- 2. Sight board installation and connection details are shown in SD1452.
- 3. Utilise D4-1-1-Q03 with type 1 stiffener rails only. Type 2 stiffener rails are not permitted.

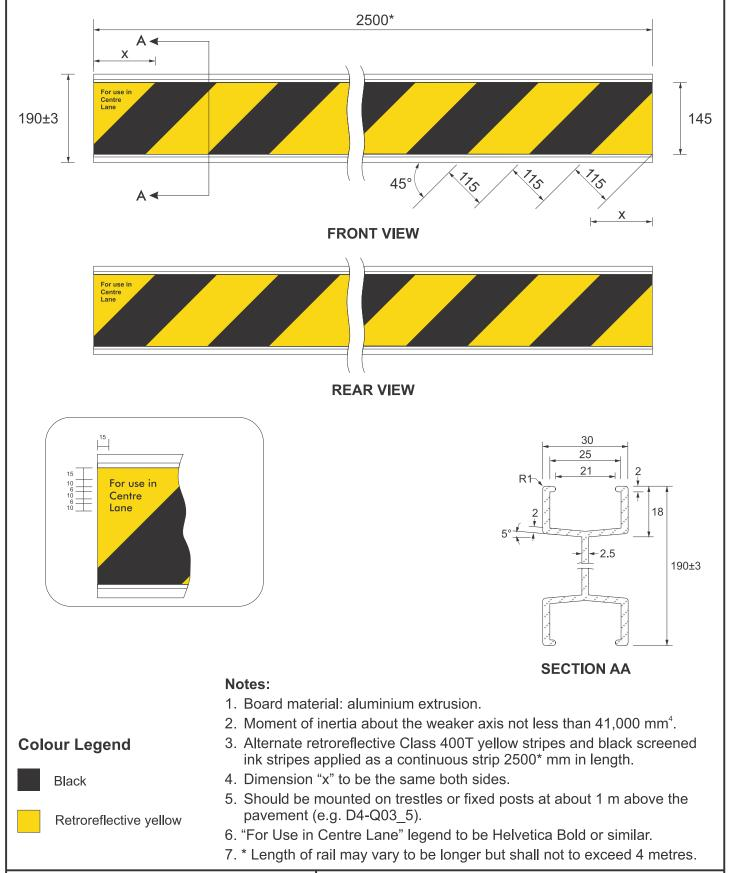


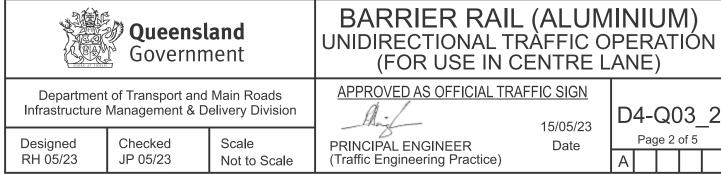


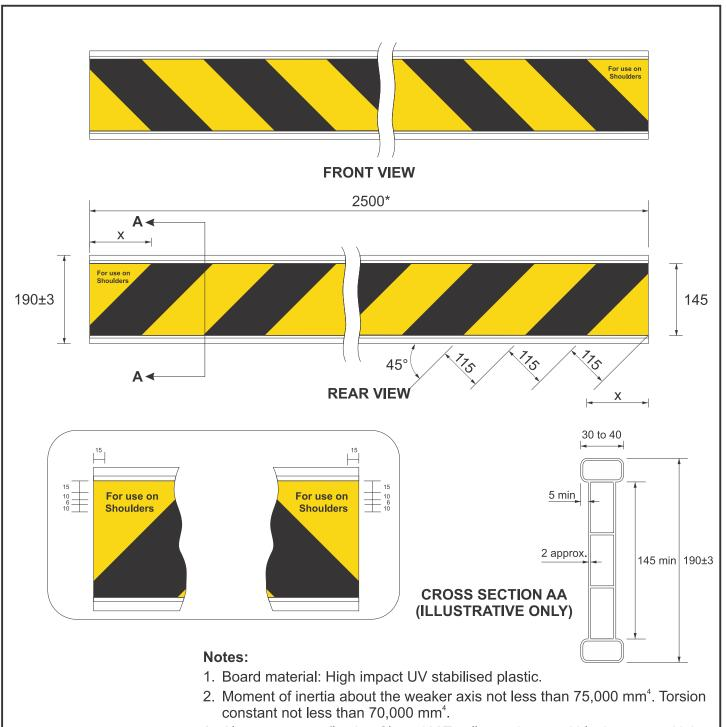
Retroreflective yellow

- 5. Should be mounted on trestles or fixed posts at about 1 m above the pavement (e.g. D4-Q03 5).
- 6. "For Use on Shoulder" legend to be Helvetica Bold or similar.
- 7. \* Length of rail may vary to be longer but shall not to exceed 4 metres.





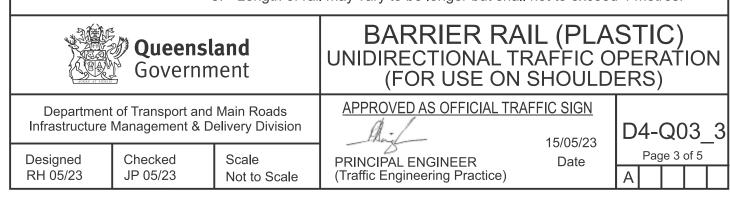


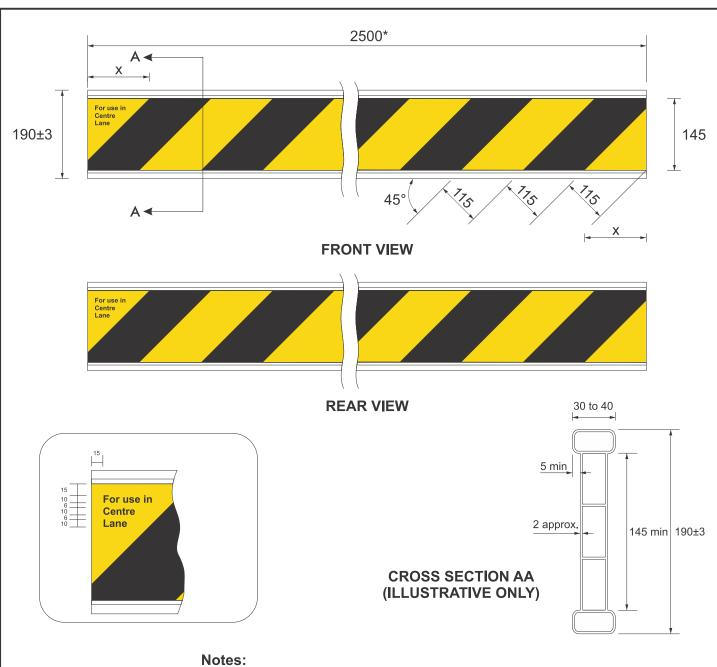


Black

Retroreflective yellow

- 3. Alternate retroreflective Class 400T yellow stripes and black screened ink stripes applied as a continuous strip 2500 mm in length.
- 4. "For Use on Shoulder" legend to be Helvetica Bold or similar.
- 5. Dimension "x" to be the same both sides.
- 6. Should be mounted on trestles or fixed posts at about 1 m above the pavement (e.g. D4-Q03\_5).
- 7. Plastic barrier rail is NOT suited for extreme temperature areas.
- 8. \* Length of rail may vary to be longer but shall not to exceed 4 metres.

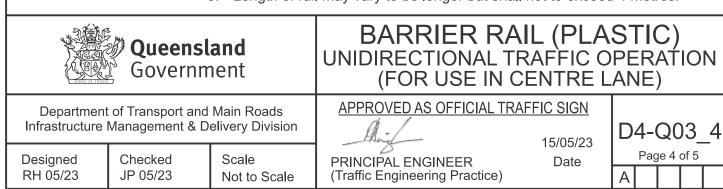


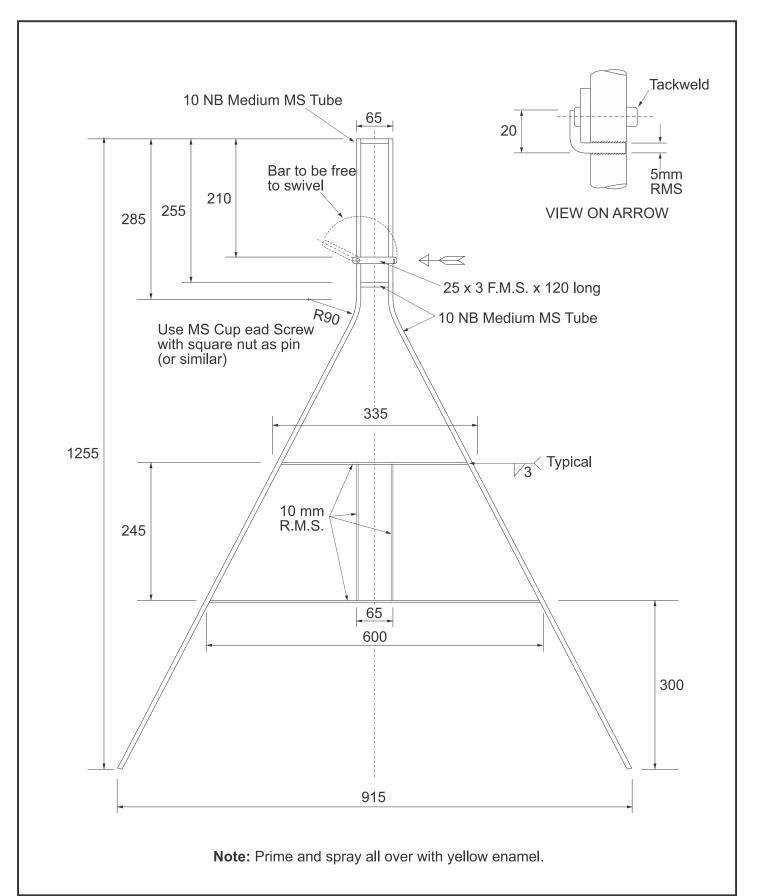


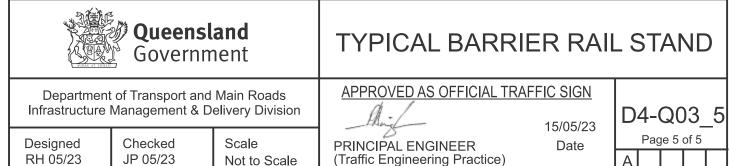
Black

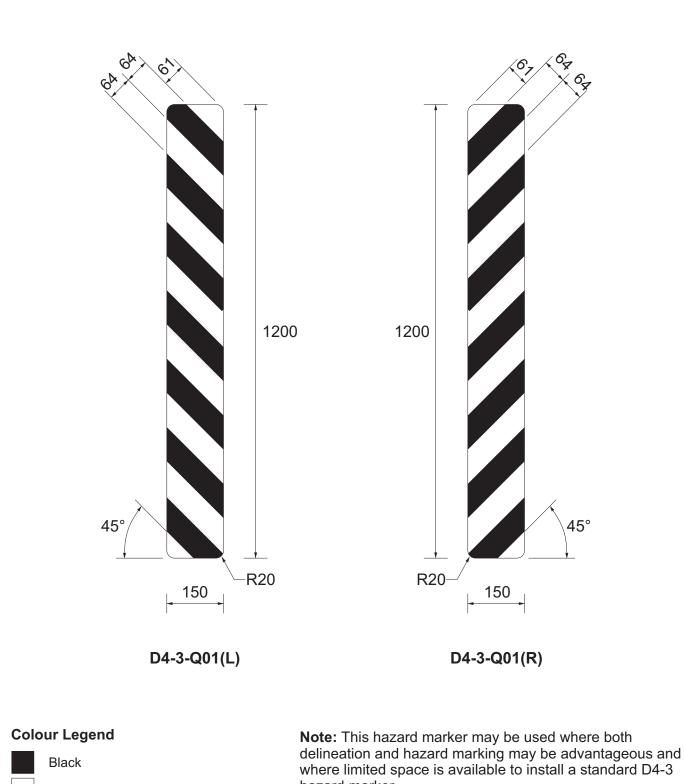
Retroreflective yellow

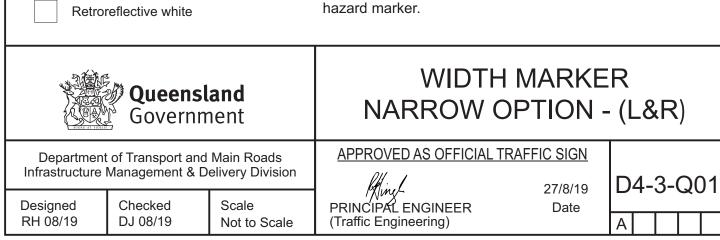
- 1. Board material: High impact UV stabilised plastic.
- 2. Moment of inertia about the weaker axis not less than 75,000 mm<sup>4</sup>. Torsion constant not less than 70,000 mm<sup>4</sup>.
- 3. Alternate retroreflective Class 400T yellow stripes and black screened ink stripes applied as a continuous strip 2500 mm in length.
- 4. "For Use in Centre Lane" legend to be Helvetica Bold or similar.
- 5. Dimension "x" to be the same both sides.
- 6. Should be mounted on trestles or fixed posts at about 1 m above the pavement (e.g. D4-Q03 5).
- 7. Plastic barrier rail is NOT suited for extreme temperature areas.
- 8. \* Length of rail may vary to be longer but shall not to exceed 4 metres.

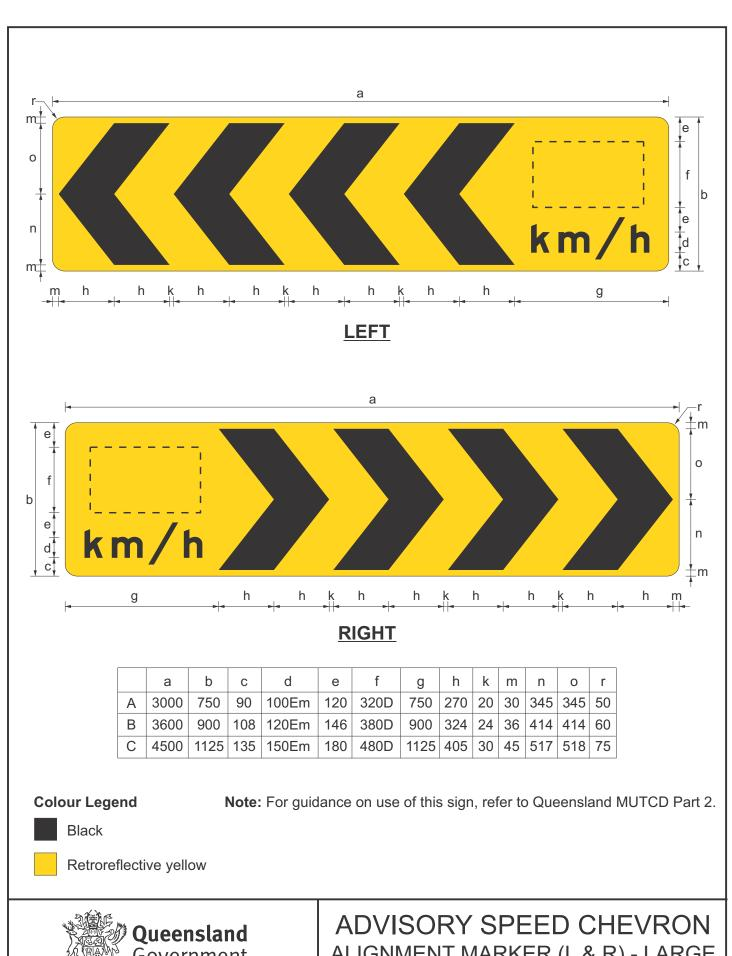


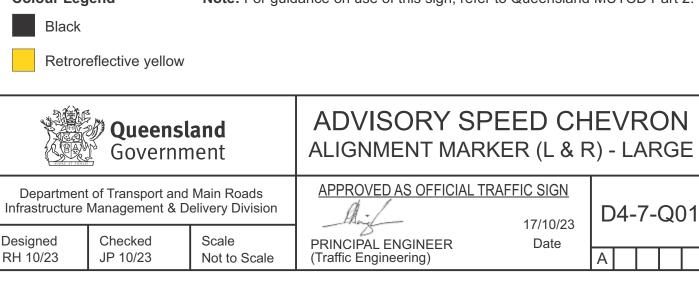






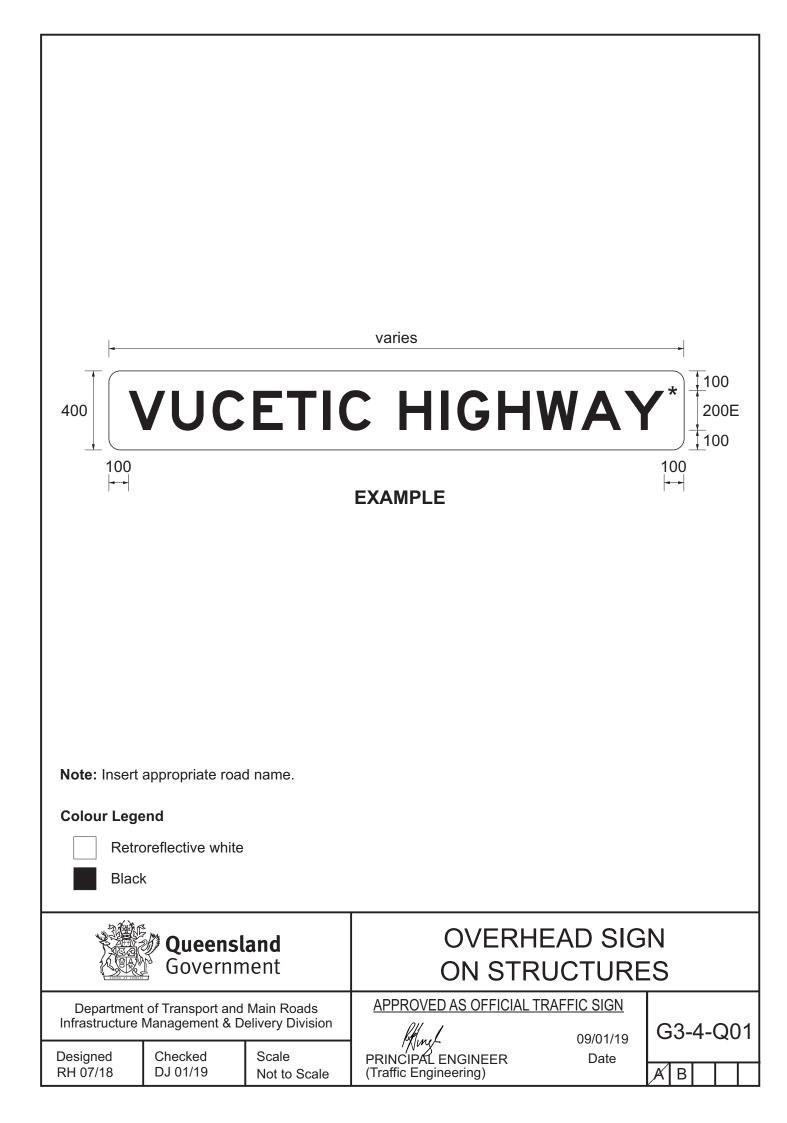


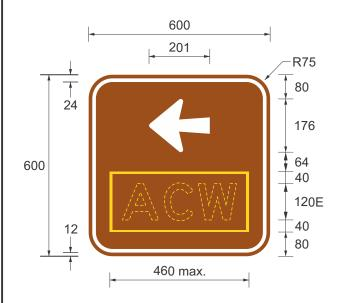


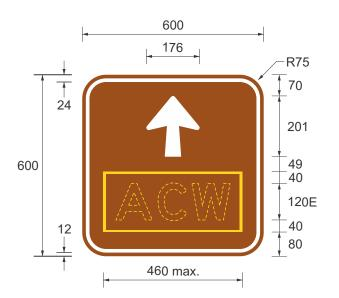


# Signface Design Specifications

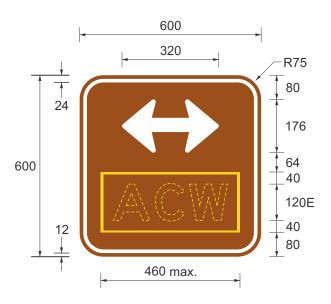
"G" Q-Series

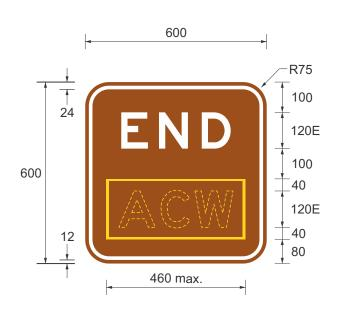






Note: Arrow may be left or right.





#### **Colour Legend**

- Retroreflective white
- Retroreflective brown
  - Retroreflective yellow

#### Notes:

- 1. Touring Route Initials Logo (e.g. ACW) to have a 10 mm yellow border.
- 2. Insert appropriate logo, refer TL-Q02.
- 3. See page 9 for examples.



# STATE STRATEGIC TOURING ROUTE MARKER PLATES

Department of Transport and Main Roads Infrastructure Management & Delivery Division

Designed RH 02/23

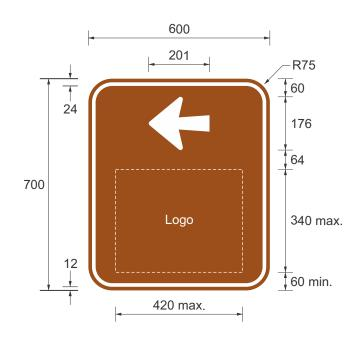
Checked JP 02/23

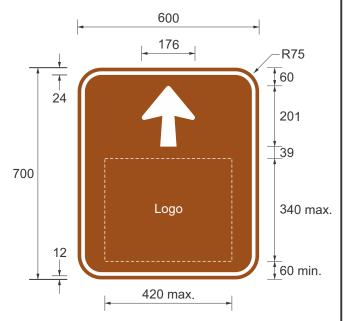
Scale Not to Scale -And-

PRINCIPAL ENGINEER (Traffic Engineering Practice)

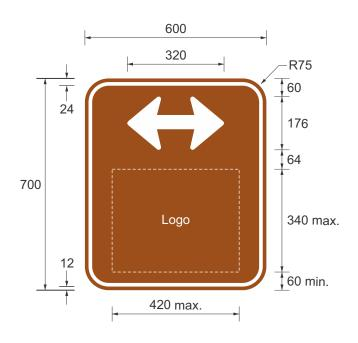
APPROVED AS OFFICIAL TRAFFIC SIGN

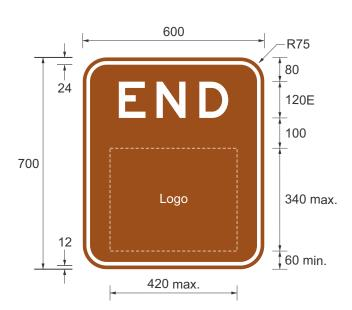
09/02/23 Date G8-9-Q01\_1
Page 1 of 9





Note: Arrow may be left or right.





#### **Colour Legend**

- Retroreflective white
- Retroreflective brown

#### Notes:

- 1. State Strategic Touring Route logos to be sized to the first reached maximum horizontal or vertical limits.
- 2. Insert appropriate logo, refer TL-Q01 and TL-Q02.
- 3. See page 9 for examples.



Department of Transport and Main Roads Infrastructure Management & Delivery Division

Designed RH 02/23

Checked JP 02/23

Scale Not to Scale

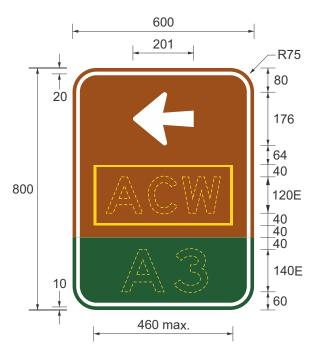
### STATE STRATEGIC TOURING ROUTE MARKER PLATES (ONE LOGO) (LOGOS)

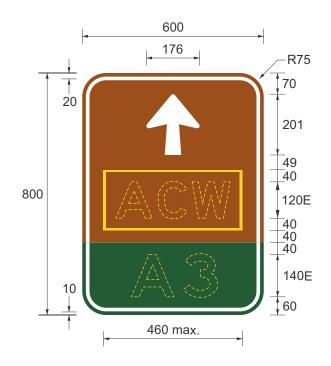
APPROVED AS OFFICIAL TRAFFIC SIGN

Air

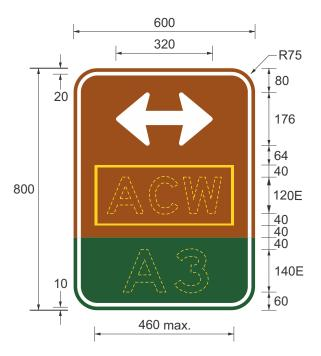
PRINCIPAL ENGINEER (Traffic Engineering Practice) 09/02/23 Date G8-9-Q01\_2 Page 2 of 9

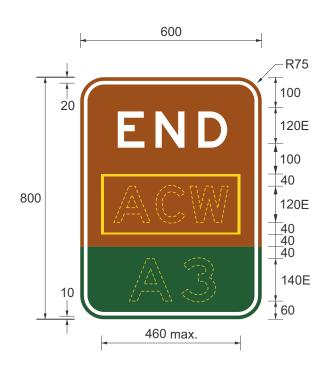
A





**Note:** Arrow may be left or right.





#### **Colour Legend**

- Retroreflective white
- Retroreflective brown
- Retroreflective yellow
  - Retroreflective green

#### Notes:

- 1. Touring Route Initials Logo (e.g. ACW) to have a 10 mm yellow border.
- 2. Insert appropriate logo, refer TL-Q02.
- 3. Insert appropriate national route marker, e.g. A3.
- 4. See page 9 for examples.



MARKER PLATES
(ONE LOGO) (INITIALS)

APPROVED AS OFFICIAL TRAFFIC SIGN

STATE STRATEGIC TOURING ROUTE

Department of Transport and Main Roads Infrastructure Management & Delivery Division

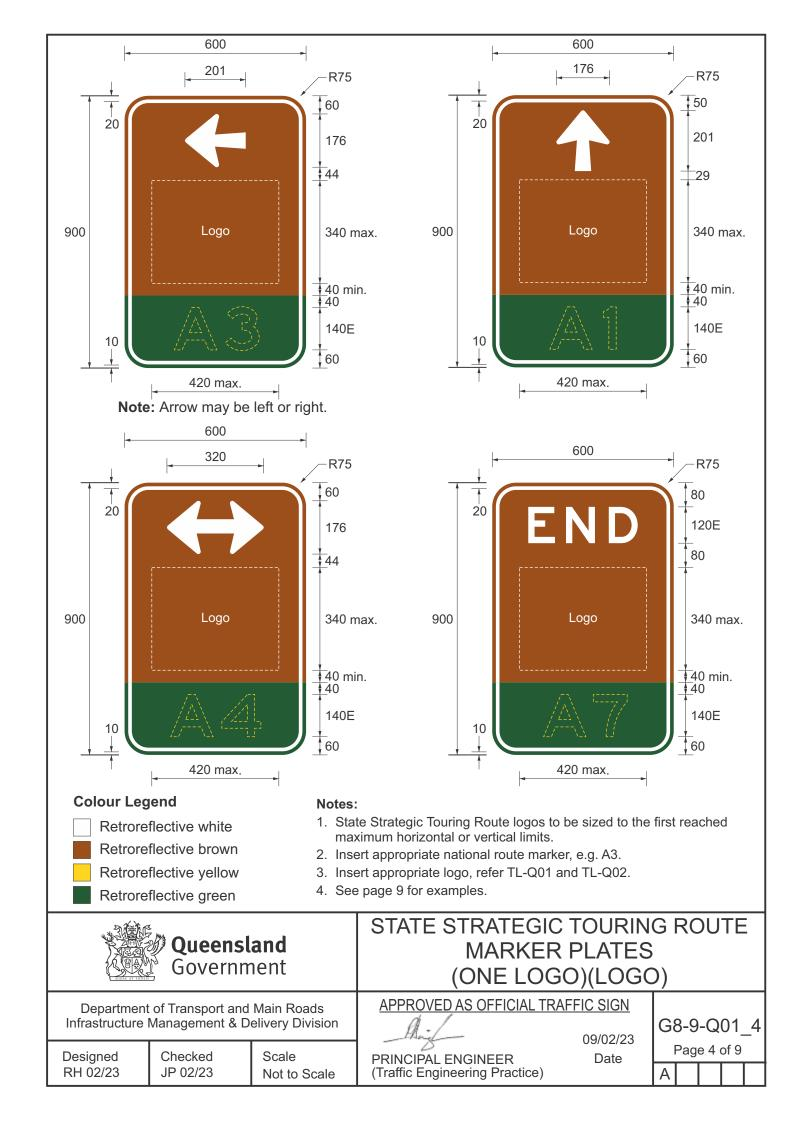
Designed RH 02/23

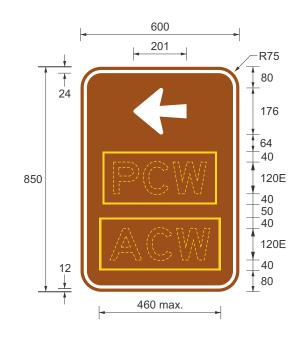
Checked JP 02/23

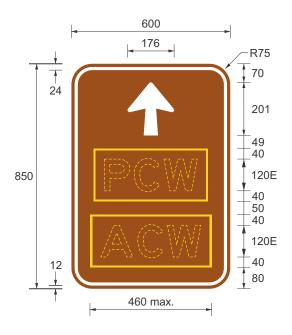
Scale Not to Scale Ø -/

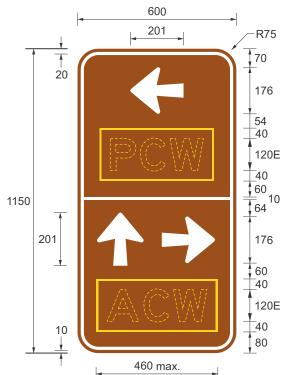
PRINCIPAL ENGINEER (Traffic Engineering Practice)

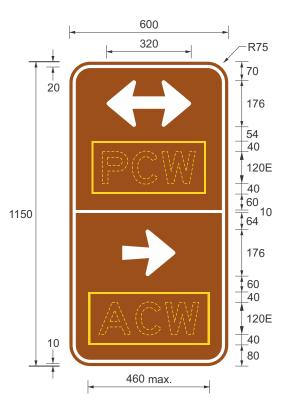
09/02/23 Date G8-9-Q01\_3
Page 3 of 9











- Retroreflective white
  - Retroreflective brown
    - Retroreflective yellow

#### Notes:

- 1. Touring Route Initials Logo (e.g. PCW/ACW) to have a 10 mm yellow border.
- 2. Insert appropriate logo, refer TL-Q02.
- 3. Insert arrows as appropriate.
- 4. See page 9 for examples.



Department of Transport and Main Roads Infrastructure Management & Delivery Division

Designed RH 02/23

Checked JP 02/23 Scale Not to Scale

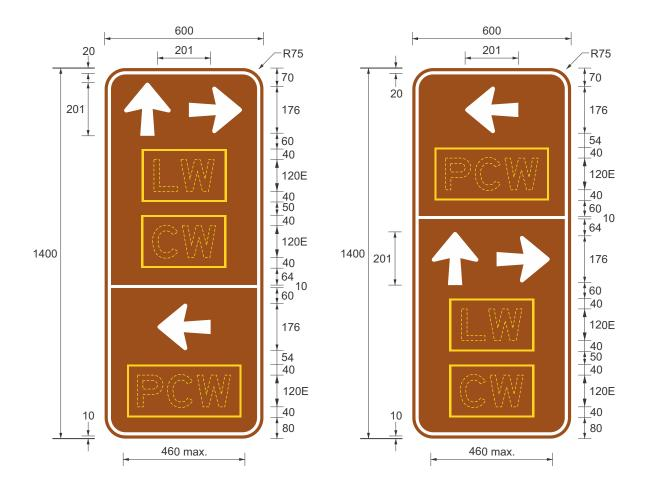
# STATE STRATEGIC TOURING ROUTE MARKER PLATES (TWO LOGOS)(INITIALS)

APPROVED AS OFFICIAL TRAFFIC SIGN

Air

PRINCIPAL ENGINEER (Traffic Engineering Practice) 09/02/23 Date G8-9-Q01\_5 Page 5 of 9

A



- Retroreflective white
  - Retroreflective brown
  - Retroreflective yellow

#### Notes:

- 1. Touring Route Initials Logo (e.g. PCW/ACW) to have a 10 mm yellow border.
- 2. Insert appropriate logo, refer TL-Q02.
- 3. Insert arrows as appropriate.
- 4. See page 9 for examples.



Department of Transport and Main Roads Infrastructure Management & Delivery Division

Designed RH 02/23

Checked JP 02/23

Scale Not to Scale

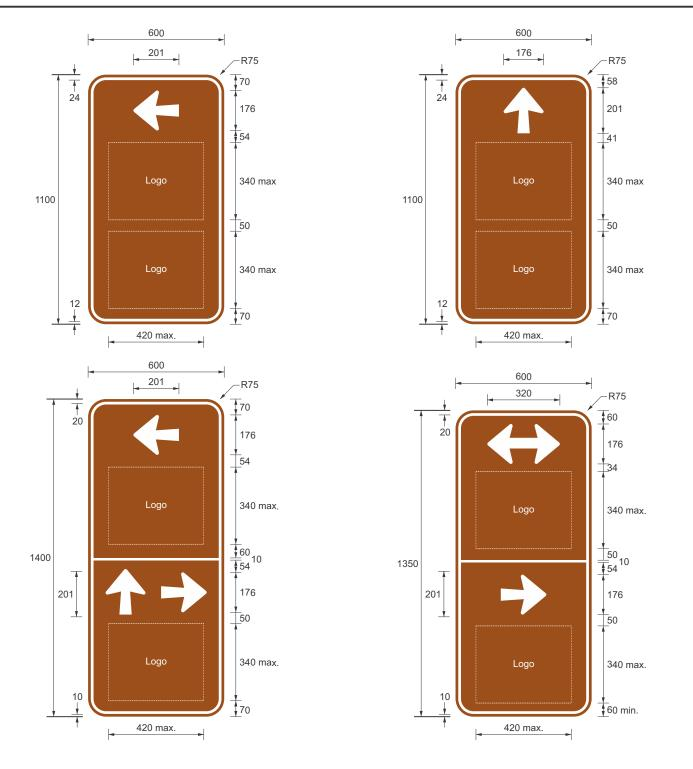
# STATE STRATEGIC TOURING ROUTE MARKER PLATES (THREE LOGOS)(INITIALS)

APPROVED AS OFFICIAL TRAFFIC SIGN

Air

09/02/23 Date G8-9-Q01\_6 Page 6 of 9

PRINCIPAL ENGINEER (Traffic Engineering Practice)



Retroreflective white Retroreflective brown

- 1. State Strategic Touring Route logos to be sized to the first reached maximum horizontal or vertical limits.
- 2. Insert arrows as appropriate.
- 3. Insert appropriate logo, refer TL-Q01 and TL-Q02.
- 4. See page 9 for examples.



### STATE STRATEGIC TOURING ROUTE MARKER PLATES (TWO LOGOS)(LOGO)

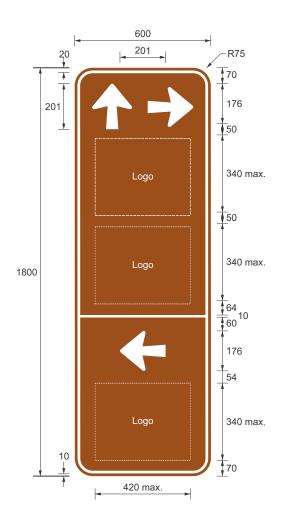
Department of Transport and Main Roads Infrastructure Management & Delivery Division

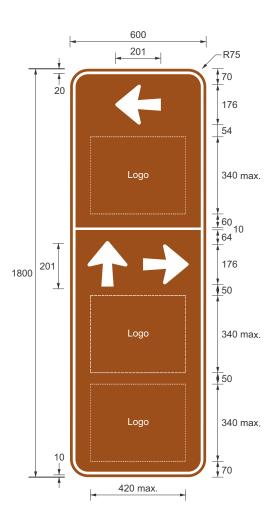
Designed RH 02/23 Checked JP 02/23

Scale Not to Scale APPROVED AS OFFICIAL TRAFFIC SIGN

PRINCIPAL ENGINEER (Traffic Engineering Practice) 09/02/23 Date

G8-9-Q01\_7 Page 7 of 9





Retroreflective white

Retroreflective brown

#### Notes:

- 1. State Strategic Touring Route logos to be sized to the first reached maximum horizontal or vertical limits.
- 2. Insert arrows as appropriate.
- 3. Insert appropriate logo, refer TL-Q01 and TL-Q02.
- 4. See page 9 for examples.



# STATE STRATEGIC TOURING ROUTE MARKER PLATES (THREE LOGOS)(LOGO)

Department of Transport and Main Roads Infrastructure Management & Delivery Division

Designed RH 02/23

Checked JP 02/23

Scale Not to Scale -Aif

PRINCIPAL ENGINEER (Traffic Engineering Practice)

APPROVED AS OFFICIAL TRAFFIC SIGN

09/02/23 Date G8-9-Q01\_8 Page 8 of 9

#### **EXAMPLES**























Department of Transport and Main Roads Infrastructure Management & Delivery Division

Designed RH 02/23

Checked JP 02/23

Scale Not to Scale

# TOURIST ROUTE MARKER PLATES EXAMPLES

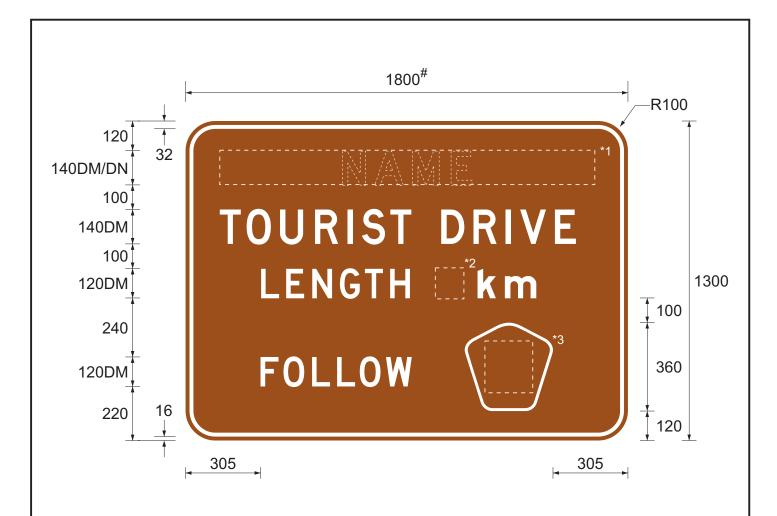
APPROVED AS OFFICIAL TRAFFIC SIGN

-Air

PRINCIPAL ENGINEER (Traffic Engineering Practice)

09/02/23 Date G8-9-Q01\_9 Page 9 of 9

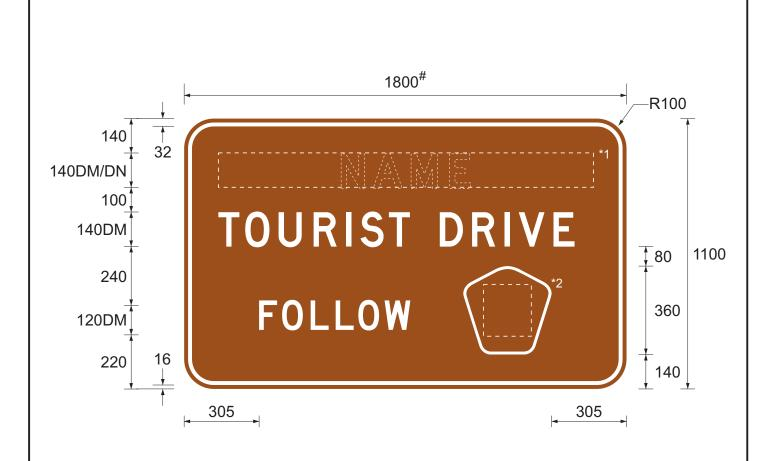
A



#### Notes:

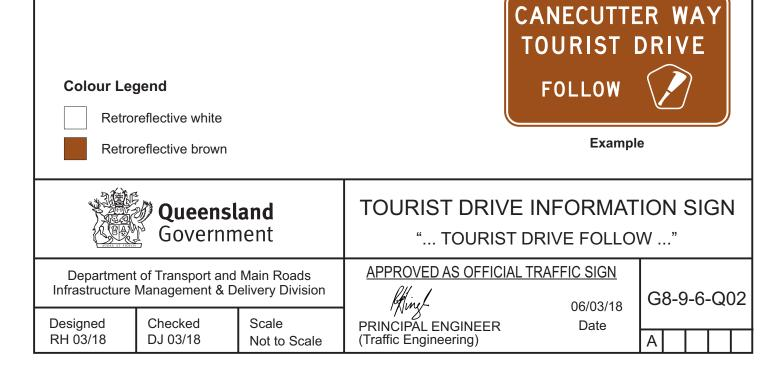
1. Insert appropriate tourist drive name.

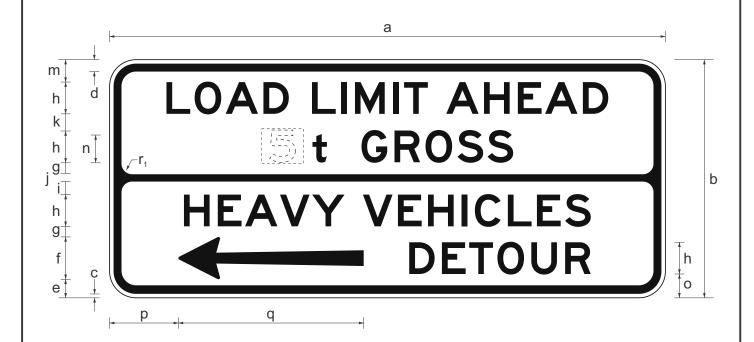




#### Notes:

- 1. Insert appropriate tourist drive name.
- 2. Insert appropriate tourist route marker or number.
- 3. # Sign width to be increased for longer tourist drive names.





	а	b	С	d	е	f	g	h	i	j	k	m	n	0	р	q	r	r <sub>1</sub>
Α	2100	900	15	20	70	160	40	120E	50	30	65	85	105Em	90	260	700	100	40
В	3150	1350	45	60	105	240	60	180E	75	45	98	127	160Em	135	390	1050	200	60



Black



Retroreflective white

#### Notes:

- 1. Insert appropriate gross weight, e.g. 5.
- 2. Size A to be used for posted speeds £ 70 km/h.
- 3. Size B to be used for posted speeds of <sup>3</sup> 80 km/h.



Department of Transport and Main Roads Infrastructure Management & Delivery Division

Designed RH 04/19 Checked JP 05/23

Scale Not to Scale

TRAFFIC INSTRUCTION SIGN

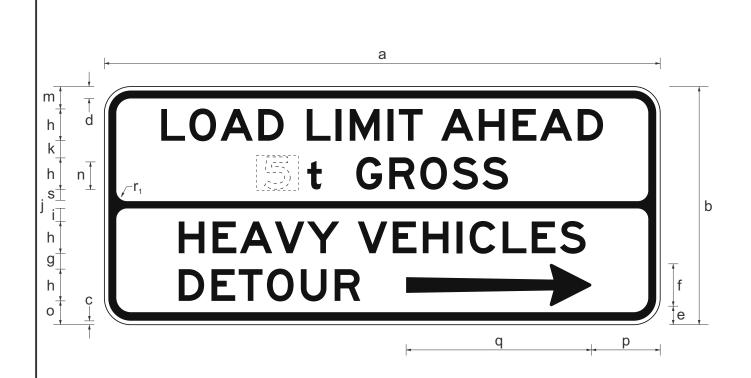
LOAD LIMIT AHEAD ...t GROSS **HEAVY VEHICLES DETOUR - LEFT** 

APPROVED AS OFFICIAL TRAFFIC SIGN

PRINCIPAL ENGINEER (Traffic Engineering Practice) 16/05/23 Date

Page 1 of 2

G9-4-Q01 1



	а	b	С	d	е	f	g	h	i	j	k	m	n	0	р	q	S	r	r <sub>1</sub>
Δ	2100	900	15	20	70	160	60	120E	50	30	65	85	105Em	90	260	700	40	100	40
Е	3150	1350	45	60	105	240	90	180E	75	45	98	127	160Em	135	390	1050	60	200	60



Black



Retroreflective white

#### Notes:

- 1. Insert appropriate gross weight, e.g. 5.
- 2. Size A to be used for posted speeds £ 70 km/h.
- 3. Size B to be used for posted speeds of <sup>3</sup> 80 km/h.



Department of Transport and Main Roads Infrastructure Management & Delivery Division

Designed RH 04/19

Checked JP 05/23

Scale Not to Scale

## TRAFFIC INSTRUCTION SIGN

LOAD LIMIT AHEAD ...t GROSS HEAVY VEHICLES DETOUR - RIGHT

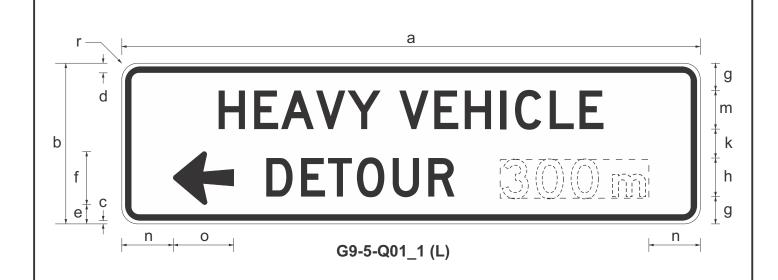
APPROVED AS OFFICIAL TRAFFIC SIGN

-Aif-

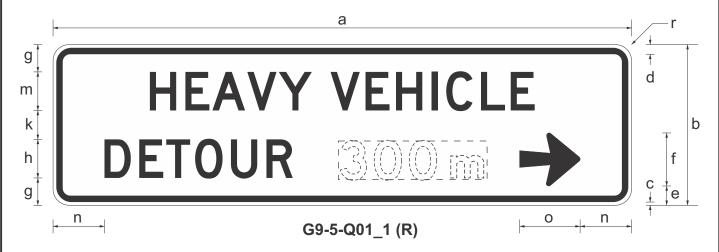
PRINCIPAL ENGINEER Date (Traffic Engineering Practice)

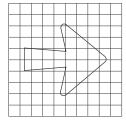
16/05/23 | G9-4-Q01\_2 Page 2 of 2

Page 2 of 2



	а	b	С	d	е	f	g	h	k	m	n	0	r
P	1400	350	5	15	42	80	60	84D/50Em	62	84D	112	132	25
Е	1800	500	10	30	60	115	85	120D/70Em	90	120D	160	188	50







Black

Retroreflective white

#### **Notes**

- 1. This sign to be used in advance of a heavy vehicle detour where heavy vehicles can not use the through route. It shall be used with appropriate intersection guide signs (e.g. G9-5-2).
- 2. This sign should also be used in conjunction with R6-4 erected on the immediate approaches to the restricted section.

APPROVED AS OFFICIAL TRAFFIC SIGN

- 3. Use left and right option as required.
- 4. \*Insert appropriate distance, e.g. 300m.



## **GUIDE SIGN**

"HEAVY VEHICLE DETOUR ... m"

Department of Transport and Main Roads Infrastructure Management & Delivery Division

Designed RH 05/23

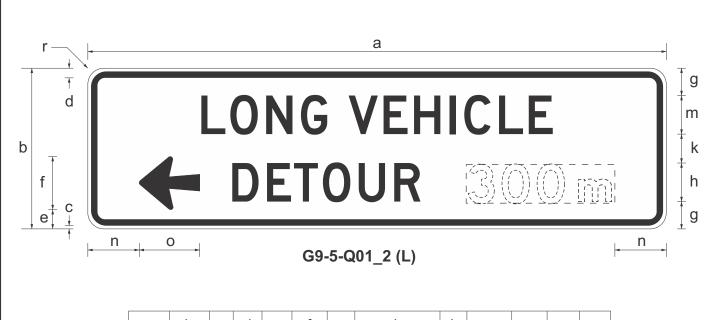
Checked DJ 07/24

Scale Not to Scale PRINCIPAL ENGINEER (Traffic Engineering Practice)

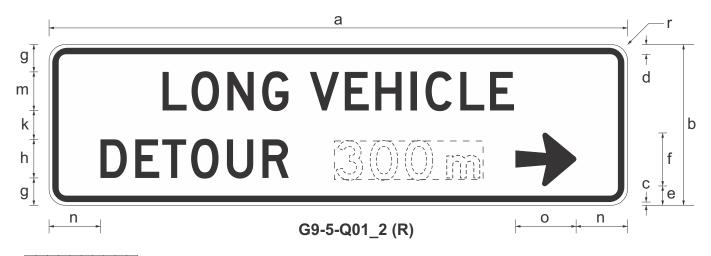
24/07/24 Date

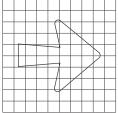
G9-5-Q01 1 Page 1/5

В



	а	b	С	d	е	f	g	h	k	m	n	0	r
Α	1400	350	5	15	42	80	60	84D/50Em	62	84D	112	132	25
В	1800	500	10	30	60	115	85	120D/70Em	90	120D	160	188	50







Black

Retroreflective white

#### **Notes**

- 1. This sign to be used in advance of a long vehicle detour where long vehicles can not use the through route. It shall be used with appropriate intersection guide signs (e.g. G9-5-3).
- 2. Use left and right option as required.
- 3. \*Insert appropriate distance, e.g. 300m.



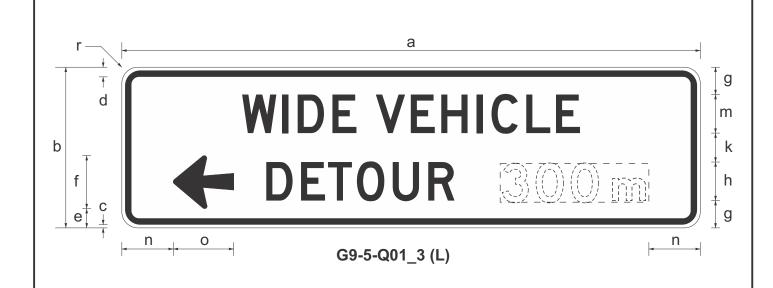
# GUIDE SIGN "LONG VEHICLE DETOUR ... m"

Department of Transport and Main Roads
Infrastructure Management & Delivery Division

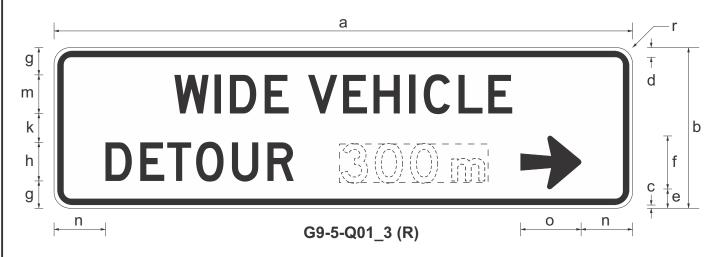
APPROVED AS OFFICIAL TRAFFIC SIGN

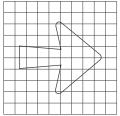
Designed RH 05/23 Checked DJ 07/24 Scale Not to Scale PRINCIPAL ENGINEER (Traffic Engineering Practice) 24/07/24 Date G9-5-Q01\_2 Page 2/5

AВ



	а	b	С	d	е	f	g	h	k	m	n	0	r
Α	1400	350	5	15	42	80	60	84D/50Em	62	84D	112	132	25
В	1800	500	10	30	60	115	85	120D/70Em	90	120D	160	188	50







Black

F

Retroreflective white

#### **Notes**

1. This sign to be used in advance of a wide vehicle detour where wide vehicles can not use the through route. It shall be used with appropriate intersection guide signs (e.g. G9-5-4).

APPROVED AS OFFICIAL TRAFFIC SIGN

- 2. Use left and right option as required.
- 3. \*Insert appropriate distance, e.g. 300m.



## GUIDE SIGN

"WIDE VEHICLE DETOUR ... m"

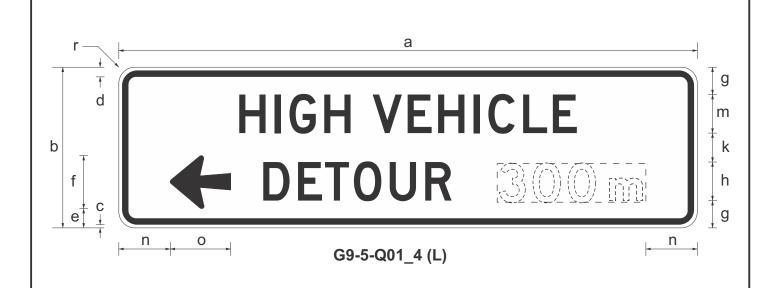
Department of Transport and Main Roads Infrastructure Management & Delivery Division

Designed RH 05/23

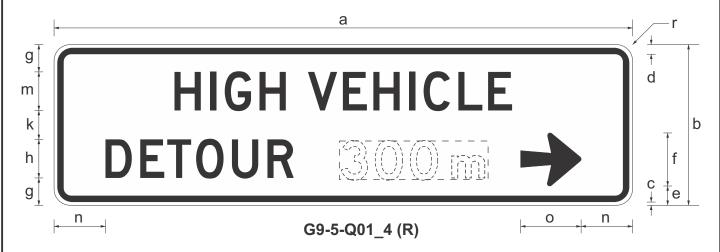
Checked DJ 07/24 Scale
Not to Scale

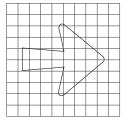
PRINCIPAL ENGINEER (Traffic Engineering Practice) 24/07/24 Date G9-5-Q01\_3 Page 3/5

AВ



	а	b	С	d	е	f	g	h	k	m	n	0	r
P	1400	350	5	15	42	80	60	84D/50Em	62	84D	112	132	25
Е	1800	500	10	30	60	115	85	120D/70Em	90	120D	160	188	50







Black

Retroreflective white

#### Notes

1. This sign to be used in advance of a high vehicle detour where high vehicles can not use the through route. It shall be used with appropriate intersection guide signs (e.g. G9-5-1).

APPROVED AS OFFICIAL TRAFFIC SIGN

- 2. Use left and right option as required.
- 3. \*Insert appropriate distance, e.g. 300m.



## **GUIDE SIGN**

"HIGH VEHICLE DETOUR ... m"

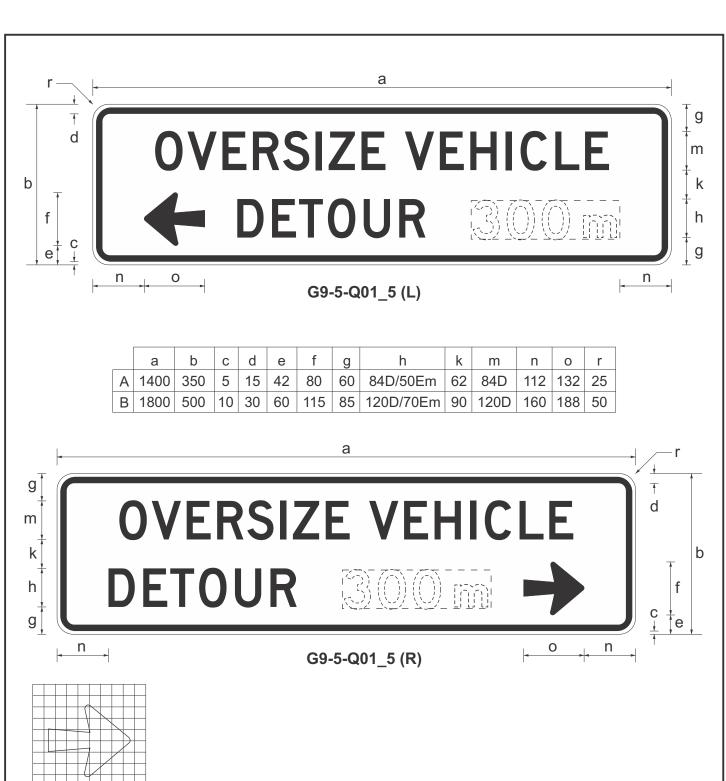
Department of Transport and Main Roads Infrastructure Management & Delivery Division

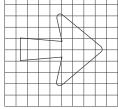
Designed RH 05/23

Checked DJ 07/24 Scale Not to Scale Allen

PRINCIPAL ENGINEER (Traffic Engineering Practice) 24/07/24 Date G9-5-Q01\_4 Page 4/5

A B







Black

Retroreflective white

#### **Notes**

1. This sign to be used in advance of a oversize vehicle detour where oversize vehicles can not use the through route. It shall be used with appropriate intersection guide signs (e.g. G9-5-Q02).

APPROVED AS OFFICIAL TRAFFIC SIGN

- 2. Use left and right option as required.
- 3. \*Insert appropriate distance, e.g. 300m.



### **GUIDE SIGN**

"OVERSIZE VEHICLE DETOUR ... m"

Department of Transport and Main Roads Infrastructure Management & Delivery Division

Designed RH 05/23 Checked DJ 07/24

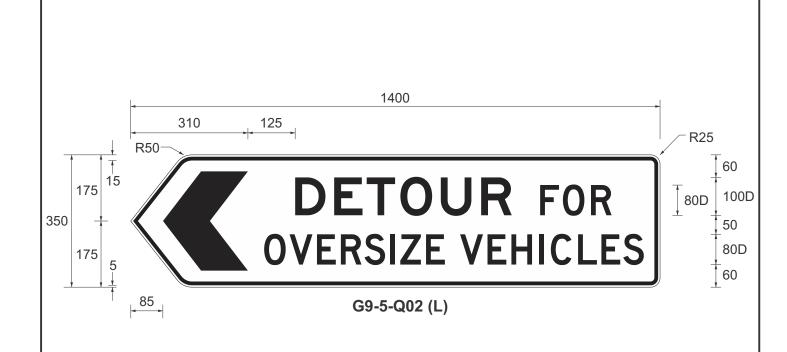
Scale Not to Scale PRINCIPAL ENGINEER

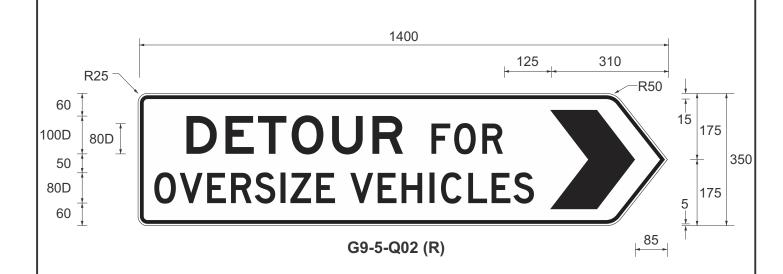
(Traffic Engineering Practice)

24/07/24 Date

G9-5-Q01 5 Page 5/5

В







Black

Retroreflective white

#### Notes:

- 1. This sign should be installed at an intersection with a oversize vehicle detour where oversize vehicles can not use the through
- 2. Use left or right option as required.



## **GUIDE SIGN DETOUR FOR OVERSIZE VEHICLES**

Department of Transport and Main Roads Infrastructure Management & Delivery Division

Designed RH 07/24 Checked DJ 07/24

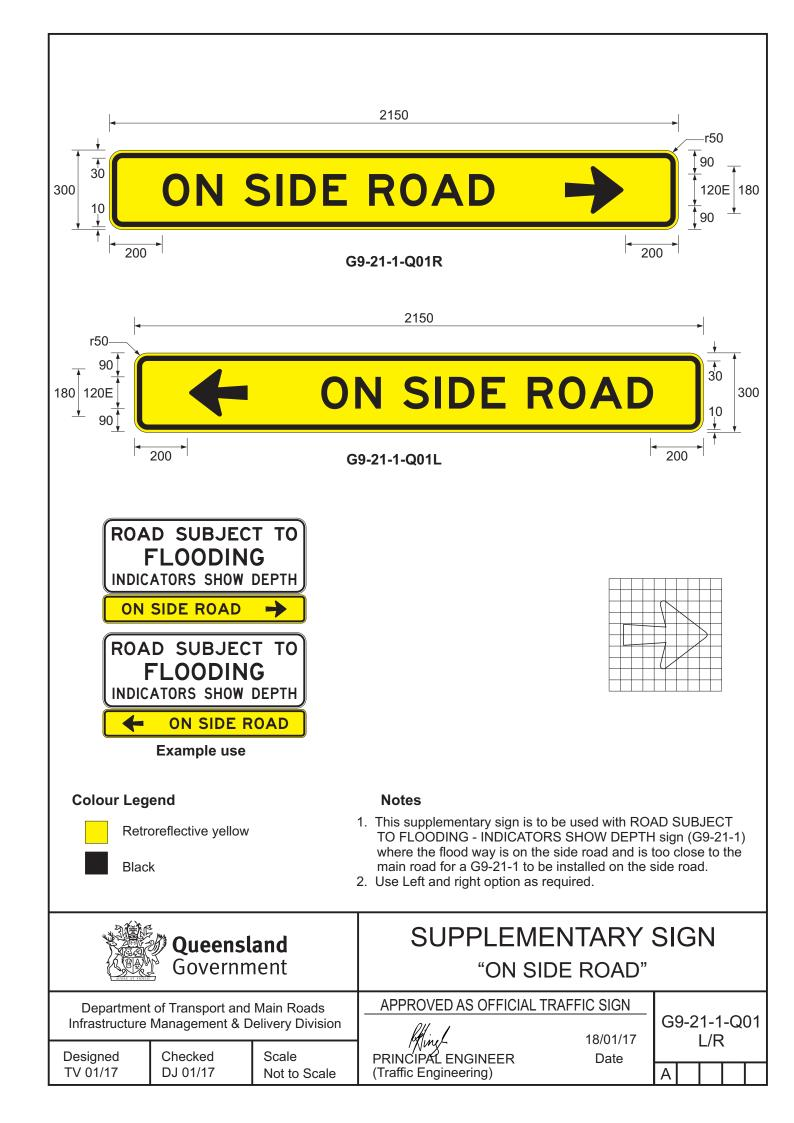
Scale Not to Scale

PRINCIPAL ENGINEER (Traffic Engineering Practice)

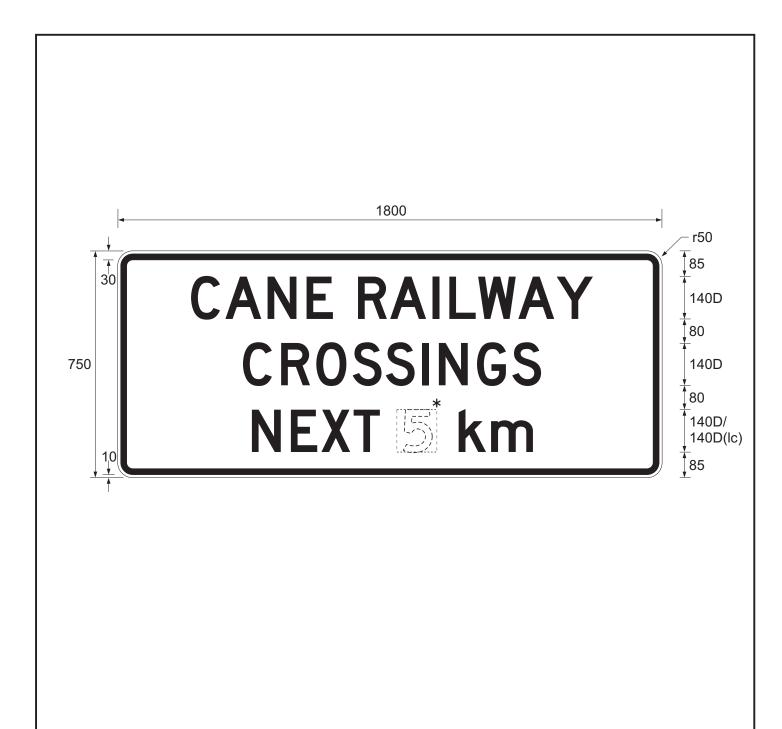
APPROVED AS OFFICIAL TRAFFIC SIGN

24/07/24 Date

G9-5-Q02









Retroreflective white

Black (legend and border)

#### **Notes**

1. \* Insert appropriate distance. e.g 5.

APPROVED AS OFFICIAL TRAFFIC SIGN



### **GUIDE SIGN**

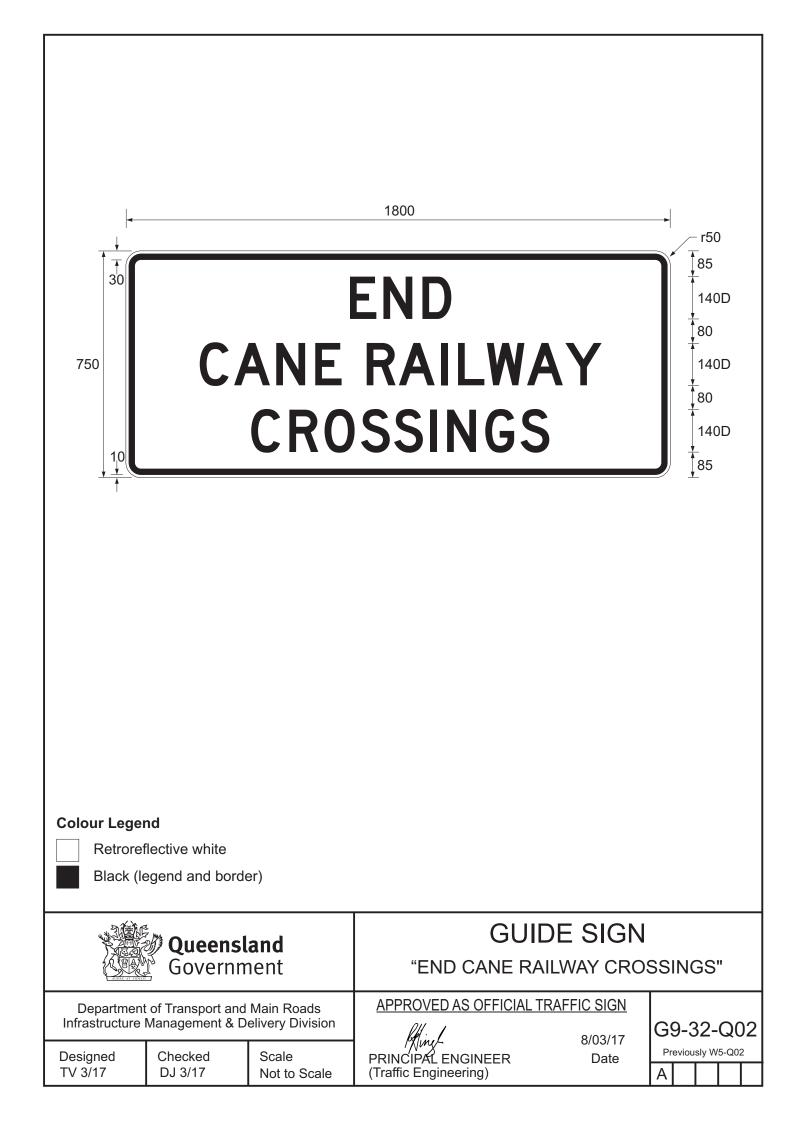
"CANE RAILWAY CROSSINGS NEXT ...km"

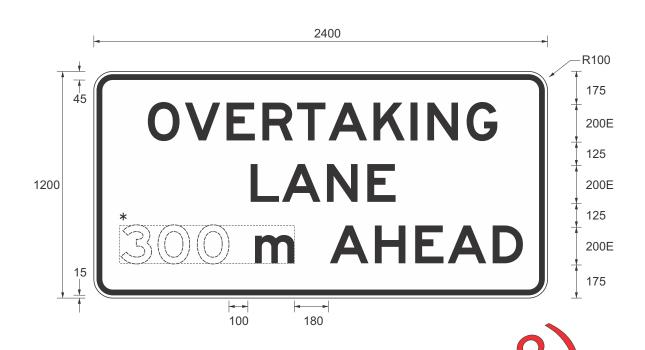
Department of Transport and Main Roads Infrastructure Management & Delivery Division

Designed TV 3/17

Checked DJ 3/17 Scale Not to Scale PRINCIPAL ENGINEER (Traffic Engineering) 8/03/17 Date G9-32-Q01

Previously W5-Q01





Black (legend and border)

Retroreflective white (background)

- 1. This sign may be used as a smaller replacement to the standard G9-37 sign.
- 2. \* Insert appropriate distance in metres. E.g. 300.
- 3. For distance in kilometres refer to G9-38-Q01



## TRAFFIC INSTRUCTION SIGN

"OVERTAKING LANE ... m AHEAD"

Department of Transport and Main Roads Infrastructure Management & Delivery Division

Designed TV 05/15

Checked DJ 05/15

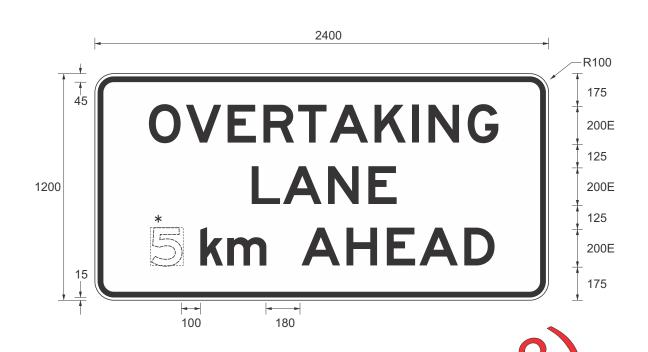
Scale Not to Scale Kling-

APPROVED AS OFFICIAL TRAFFIC SIGN

PRINCIPAL ENGINEER (Traffic Engineering)

19/05/16 Date G9-37-Q01

A B





Black (legend and border)

Retroreflective white (background)

- 1. This sign may be used as a smaller replacement to the standard G9-38 sign.
- 2. \* Insert appropriate distance in kilometres. E.g. 5.
- 3. For distance in metres refer to G9-37-Q01.

APPROVED AS OFFICIAL TRAFFIC SIGN

4. \*\* Distance increased to 100mm for numeral "1".



### TRAFFIC INSTRUCTION SIGN

"OVERTAKING LANE ... km AHEAD"

Department of Transport and Main Roads Infrastructure Management & Delivery Division

Designed TV 05/15

Checked DJ 05/15

Scale Not to Scale PRINCIPAL ENGINEER (Traffic Engineering) 19/05/16 Date G9-38-Q01

A B



	а	b	С	d	е	f	g	h	r
Α	600	500	10	30	55	300	25	65D	50
В	750	650	10	30	81	375	33	80D	50

- Retroreflective white (background)
- Black (legend and border)

#### Notes:

- 1. G9-57-Q01\_1 may be used where it is not practical to install the G9-57 sign because of its size.
- 2. G9-57-Q01\_2 may be used at locations where pedestrians may also be encountered.



# TRAFFIC INSTRUCTION SIGN "WATCH FOR BICYCLES"

Department of Transport and Main Roads Infrastructure Management & Delivery Division

Designed TV 01/16 Checked DJ 05/20

Scale Not to Scale PRINCIPAL ENGINEER

(Traffic Engineering)

APPROVED AS OFFICIAL TRAFFIC SIGN

11/05/20 Date G9-57-Q01\_1 Page 1/2

A B C



	а	b	С	d	е	f	g	h	k	m	n	0	р	r
Α	600	500	10	30	105	200	55	300	25	65D	299	32	150	50
В	750	650	10	30	144	250	81	375	33	80D	373	40	188	50
С	900	800	15	45	150	300	105	450	40	100D	448	48	225	100
D	1200	1000	15	45	210	400	110	600	50	130D	598	64	300	100

- Retroreflective white (background)
- Black (legend and border)

## Notes:

- 1. This sign may be used to warn motorists that bicycles or pedestrian traffic may come into conflict with motor traffic at a specific point due to a particular road feature or hazard.
- 2. It may be used to replace either G9-57 or G9-57-Q01 signs, at locations where pedestrians may also be encountered.



## TRAFFIC INSTRUCTION SIGN

"WATCH FOR BICYCLES AND PEDESTRIANS"

APPROVED AS OFFICIAL TRAFFIC SIGN

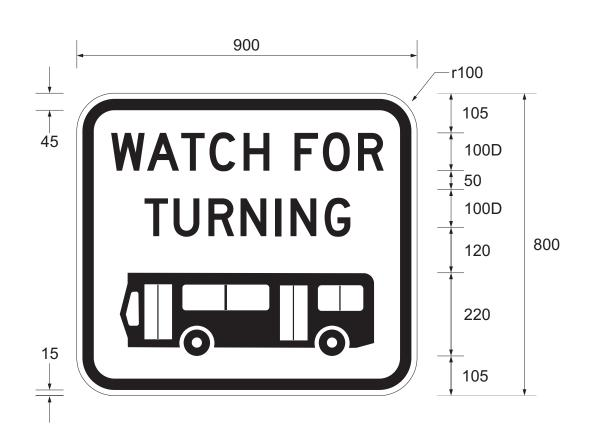
Department of Transport and Main Roads Infrastructure Management & Delivery Division

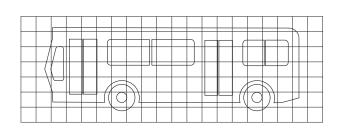
Designed RH 02/06 Checked DJ 05/20

Scale Not to Scale PRINCIPAL ENGINEER (Traffic Engineering)

11/05/20 Date G9-57-Q01\_2 Page 2/2

A B C





Retroreflective white

Black

## **Notes**

1. This sign is restricted only for use at the intersection of William St. and Elizabeth St. Brisbane.



## TRAFFIC INSTRUCTION SIGN

"WATCH FOR TURNING BUS"

APPROVED AS OFFICIAL TRAFFIC SIGN

Department of Transport and Main Roads Infrastructure Management & Delivery Division

Designed TV 12/16 Checked LM 12/16 Scale Not to Scale PRINCIPAL ENGINEER (Traffic Engineering) 08/12/16 Date G9-57-Q02



	а	b	С	d	е	f	g	h	r
SIZE A	450	450	10	30	55	90C	50	60B	50
SIZE B	600	600	10	30	70	120C	70	80B	50

F

Retroreflective white



Black

### **Notes**

 This guide sign may be installed at an intersection to discourage queuing across that intersection and where the "KEEP CLEAR" pavement marking has proven to be ineffective.

## Queensland Government

## GUIDE SIGN KEEP INTERSECTION CLEAR

Department of Transport and Main Roads Infrastructure Management & Delivery Division

Designed TV 1/15

Checked JP 08/23

Scale Not to Scale DRINGIPAL ENGL

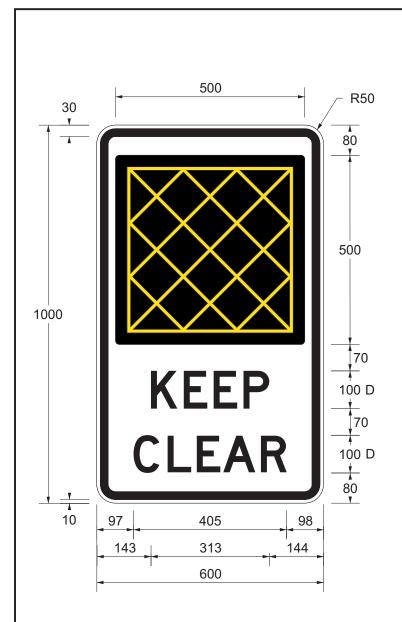
PRINCIPAL ENGINEER (Traffic Engineering Practice)

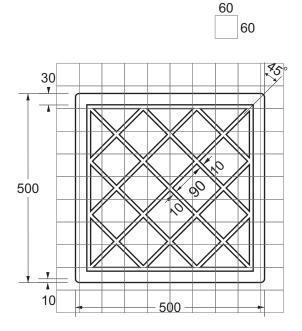
APPROVED AS OFFICIAL TRAFFIC SIGN

08/05/23

Date

G9-67-Q01







Retroreflective white



## Notes:

- 1. This sign shall be used where yellow box markings have been placed on a roadway.
- 2. Yellow box markings may be used to indicate an area where traffic queueing is likely to obstruct other road users.

APPROVED AS OFFICIAL TRAFFIC SIGN



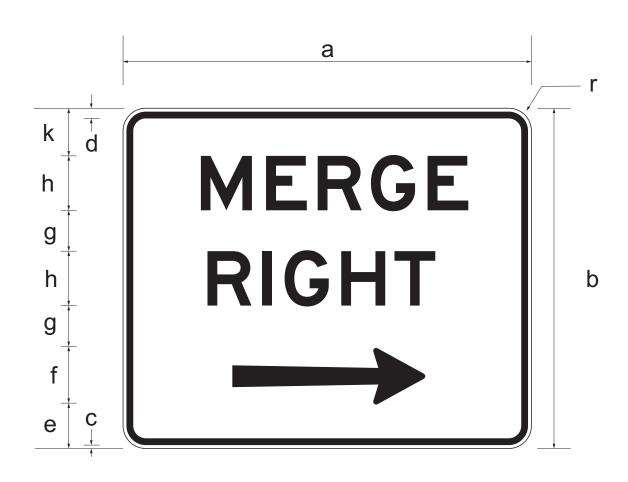
# GUIDE SIGN "KEEP CLEAR"

Department of Transport and Main Roads Infrastructure Management & Delivery Division

Designed RB 04/22

Checked DJ 04/22 Scale Not to Scale PRINCIPAL ENGINEER (Traffic Engineering)

04/04/22 Date G9-67-2-Q01



	а	b	С	d	е	f	g	h	k	r
Size C	1800	1500	15	45	200	250	180	240E	210	100
Size D	2400	2000	20	60	270	330	240	320E	280	200

Retroreflective white



**Black** 

### Notes:

- 1. This sign is only to be used on freeway and motorway exit ramps where merging is required across multiple lanes.
- 2. Size D should be considered for a multi lane Motorways.
- 3. Size C may be considered where there are installation space limitations.

APPROVED AS OFFICIAL TRAFFIC SIGN

4. For signs utilised at locations with slower speed zones, refer to G9-73.



## FREEWAY GUIDE SIGN MERGE RIGHT

(FREEWAY / MOTORWAY)

Department of Transport and Main Roads

Infrastructure Management & Delivery Division

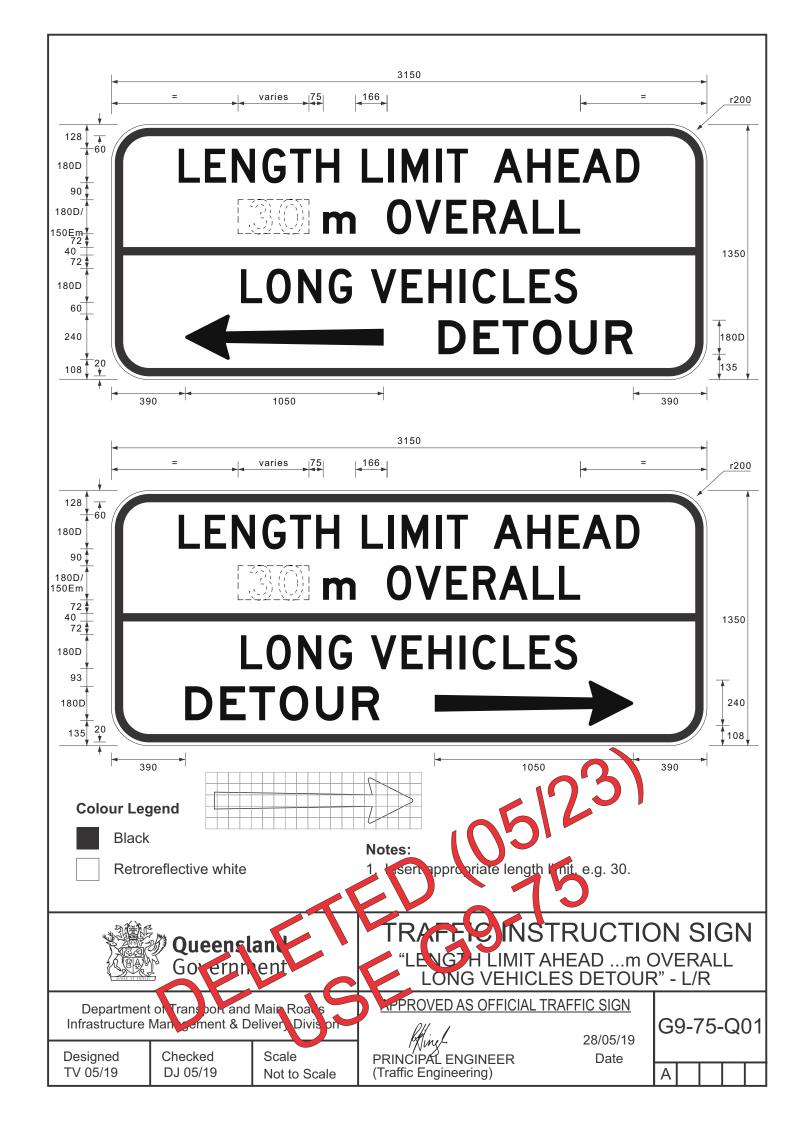
Designed TV 02/17

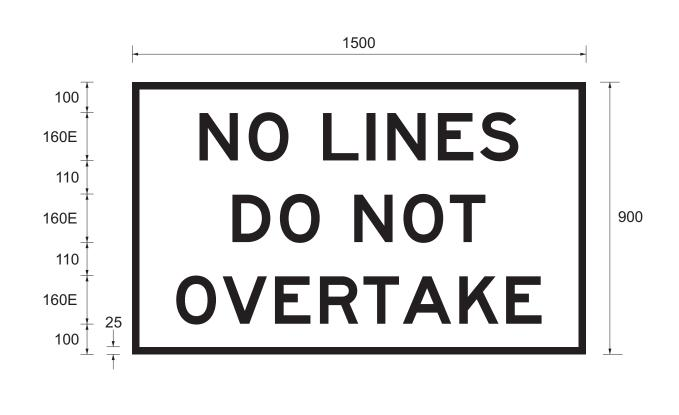
Checked DJ 02/17

Scale Not to Scale PRINCIPAL ENGINEER (Traffic Engineering)

27/02/17 Date

G9-73-Q01





Retroreflective white



Black



ROAD CONDITION SIGN "NO LINES DO NOT OVERTAKE"


APPROVED AS OFFICIAL TRAFFIC SIGN


Department of Transport and Main Roads Infrastructure Management & Delivery Division

Designed RH 04/20

Checked DJ 04/20 Scale
Not to Scale

PRINCIPAL ENGINEER (Traffic Engineering) 08/04/20 Date G9-89









Retroreflective white

Retroreflective yellow

Black



Department of Transport and Main Roads Infrastructure Management & Delivery Division

Designed RH 3/95

Checked DJ 12/22 Scale Not to Scale

## WARNING SIGN

SUGAR CANE AREA - SLOW VEHICLES

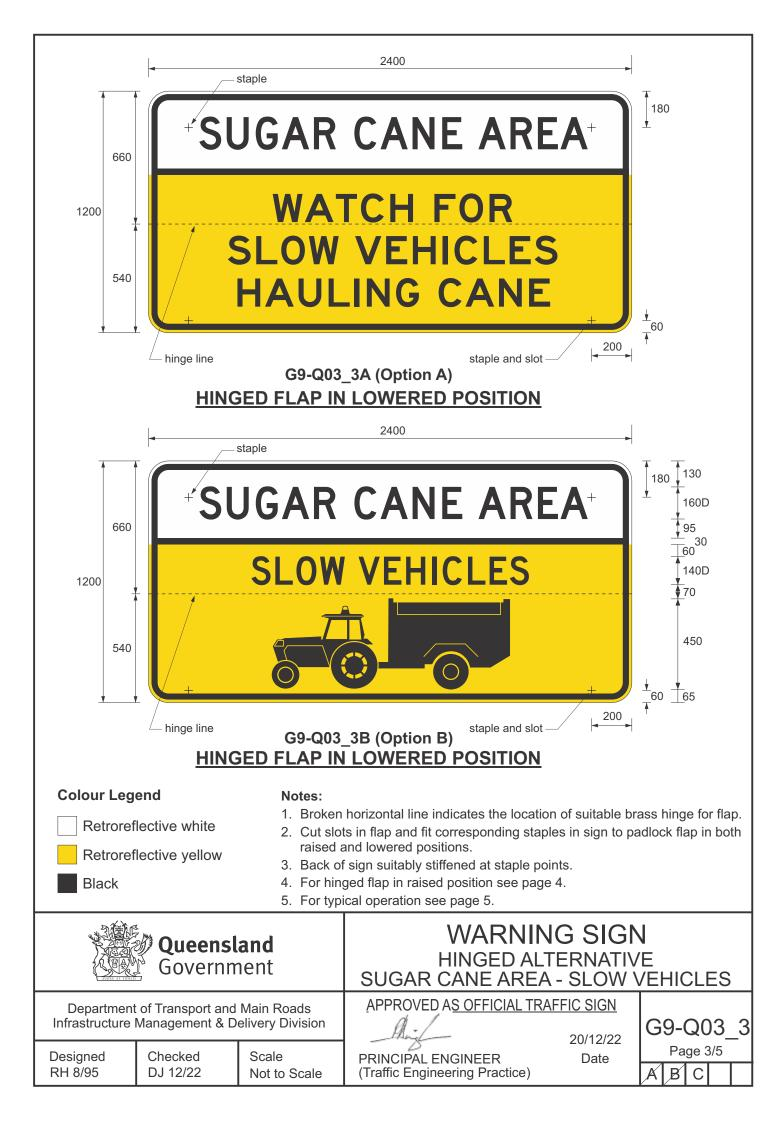
APPROVED AS OFFICIAL TRAFFIC SIGN

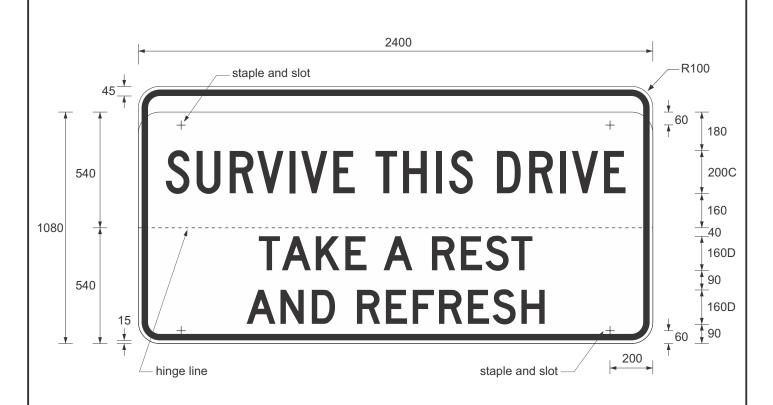
PRINCIPAL ENGINEER

(Traffic Engineering Practice)

20/12/22 Date G9-Q03\_2 Page 2/5

A B C





G9-Q03\_3A and G9-Q03\_3B
HINGED FLAP IN RAISED POSITION

#### Notes:

- 1. Broken horizontal line indicates the location of suitable brass hinge for flap.
- 2. Cut slots in flap and fit corresponding staples in sign to padlock flap in both raised and lowered positions.

WARNING SIGN

HINGED ALTERNATIVE

- 3. Back of sign suitably stiffened at staple points.
- 4. For hinged flap in lowered position see page 3.
- 5. For typical operation see page 5.

## **Colour Legend**

Retroreflective white





Department of Transport and Main Roads Infrastructure Management & Delivery Division

Designed RH 8/95 Checked DJ 12/22 Scale Not to Scale

## SUGAR CANE AREA - SLOW VEHICLES APPROVED AS OFFICIAL TRAFFIC SIGN

And 20/1

PRINCIPAL ENGINEER (Traffic Engineering Practice)

20/12/22 Date G9-Q03\_4 Page 4/5

ABC

**G9-Q03 3A (Option A)** 

SUGAR CANE AREA

WATCH FOR TAKE A REST AND REFRESH

**BASE SIGN** 

SURVIVE THIS DRIVE

TAKE A REST AND REFRESH

HINGED FLAP IN RAISED POSITION

SUGAR CANE AREA

SURVIVE THIS DRIVE

TAKE A REST **AND REFRESH** 

SUGAR CANE AREA

**WATCH FOR** 

AND REFRESH

SUGAR CANE AREA

WATCH FOR **SLOW VEHICLES** HAULING CANE

HINGED FLAP IN LOWERED POSITION

**G9-Q03 3B (Option B)** 

SUGAR CANE AREA

**SLOW VEHICLES** TAKE A REST AND REFRESH

**BASE SIGN** 

SURVIVE THIS DRIVE

TAKE A REST AND REFRESH

**HINGED FLAP IN RAISED POSITION** 

SUGAR CANE AREA

SURVIVE THIS DRIVE

TAKE A REST AND REFRESH

SUGAR CANE AREA

**SLOW VEHICLES** 

AND REFRESH

SUGAR CANE AREA

SLOW VEHICLES



HINGED FLAP IN LOWERED POSITION

WARNING SIGN

SUGAR CANE AREA - SLOW VEHICLES



Department of Transport and Main Roads Infrastructure Management & Delivery Division

Designed RH 8/95

Checked DJ 12/22

Scale Not to Scale TYPICAL OPERATION

APPROVED AS OFFICIAL TRAFFIC SIGN

PRINCIPAL ENGINEER (Traffic Engineering Practice) 20/12/22 Date

G9-Q03 5

Page 5/5

AIBIC



Retroreflective white (background)

Black (legend and border)

## **Notes**

1. This sign is for use only at roadworks.



GUIDE SIGN
"KEEP LEFT DO NOT OVERTAKE"

APPROVED AS OFFICIAL TRAFFIC SIGN

Department of Transport and Main Roads Infrastructure Management & Delivery Division

Designed RH 2/96

Checked JD 2/96 Scale Not to Scale PRINCIPAL ENGINEER (Traffic Engineering) 23/05/16 Date G9-Q04

ABC





Black



Retroreflective white

#### **Notes**

- 1. This sign is to be installed to advise travellers that the rest area is not a camping area and the maximum period that the travellers are permitted to remain at that rest area is 20 hours including overnight.
- 2. For rest areas where overnight camping is not permitted , see G9-Q05\_2.
- 3. This sign may, where necessary, be erected at other roadside stopping places.

APPROVED AS OFFICIAL TRAFFIC SIGN



## GUIDE SIGN

"NOTICE THIS AREA IS PROVIDED FOR THE CONVENIENCE OF THE TRAVELLING PUBLIC MAX STAY 20 HRS, PENALTIES APPLY"

Department of Transport and Main Roads Infrastructure Management & Delivery Division

Designed RH 7/99 Checked JD 07/03 Scale Not to Scale PRINCIPAL ENGINEER (Traffic Engineering) 23/05/16 Date G9-Q05\_1

Page 1 of 2

F & H





Black



Retroreflective white

#### **Notes**

- 1. This sign is to be installed to advise travellers that the rest area is meant for short breaks to manage fatigue and shall not be utilised as an overnight camping area.
- 2. For rest area where lengths of stay is permitted for up to twenty (20) hours, including overnight, see G9-Q05\_1.
- 3. This sign may, where necessary, be erected at other roadside stopping places.

APPROVED AS OFFICIAL TRAFFIC SIGN



## **GUIDE SIGN**

"NOTICE THIS AREA IS PROVIDED FOR THE CONVENIENCE OF THE TRAVELLING PUBLIC NO OVERNIGHT CAMPING, PENALTIES APPLY"


Department of Transport and Main Roads Infrastructure Management & Delivery Division

Designed Ch

Checked JD 07/03 Scale Not to Scale PRINCIPAL ENGINEER (Traffic Engineering) 23/05/16 Date G9-Q05\_2

Page 2 of 2

F S H



					f					
Α	400	5	15	30	50C	20	200	50D	180	25
В	600	10	20	45	75C	30	300	75D	270	50



Black



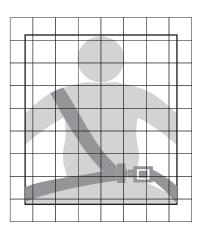
Retroreflective white



Retroreflective red

## Note:

 Shall be erected at the exits from roadside stopping places and rest areas. (Refer to Part 6 of the Manual of Uniform Traffic Control Devices)



# **Queensland**Government

TRAFFIC INSTRUCTION SIGN
"FASTEN SEAT BELTS"

Department of Transport and Main Roads Infrastructure Management & Delivery Division

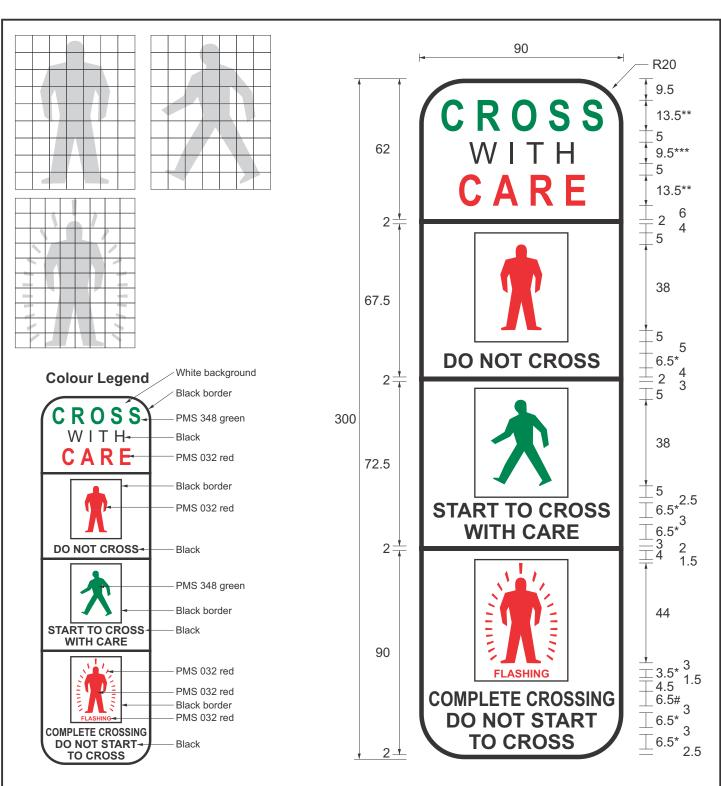
Designed RH 10/02

Checked JD 09/04 Scale Not to Scale PRINCIPAL ENGINEER (Traffic Engineering)

APPROVED AS OFFICIAL TRAFFIC SIGN

23/05/16 Date G9-Q09

FG



#### Notes:

- 1. Screen printing using polyscreen inks, clear coated.
- 2. Material is adhesive 3M scotch CAL or equivalent with a minimum expected life of 5 years in outdoor applications.
- 3. Label to be positioned facing the standing pedestrian, 50mm above the top level of pedestrian push button.
- \* Arial Bold.
- \*\* Arial Narrow Bold with character spacing 100% of space width.
- \*\*\* Arial Normal with character spacing 120% of space width. # Arial Narrow Bold.



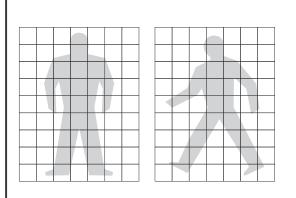
TRAFFIC SIGNAL PEDESTAL ADHESIVE LABEL "CROSS WITH CARE"

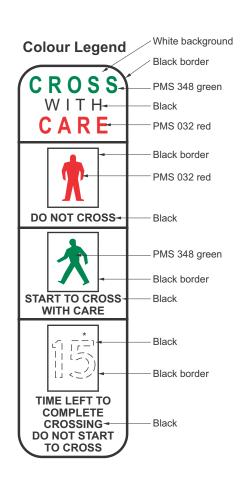
Department of Transport and Main Roads Infrastructure Management & Delivery Division

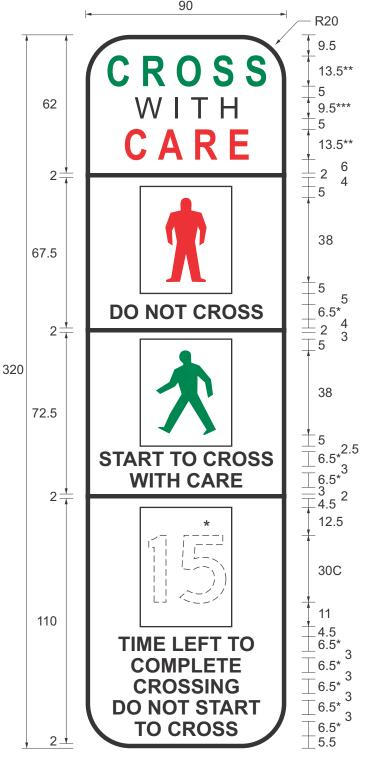
Designed Checked RH 12/01 DJ 10/18

ecked Scale 10/18 Not to Scale APPROVED AS OFFICIAL TRAFFIC SIGN

PRINCIPAL ENGINEER (Traffic Engineering) 12/10/18 Date G9-Q10\_1 Page 1 of 2



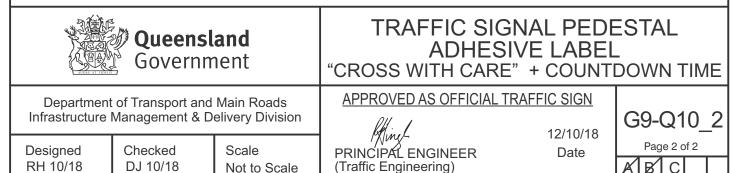




#### Notes:

- 1. Screen printing using polyscreen inks, clear coated.
- 2. Material is adhesive 3M scotch CAL or equivalent with a minimum expected life of 5 years in outdoor applications.
- 3. Label to be positioned facing the standing pedestrian, 50mm above the top level of pedestrian push button.
- 4. ## Insert appropriate maximum countdown time. e.g 15.

- \* Arial Bold.
- \*\* Arial Narrow Bold with character spacing 100% of space width.
- \*\*\* Arial Normal with character spacing 120% of space width.
- # Arial Narrow Bold.





	а	b	С	d	е	f	g	r
G9-Q11A	1200	800	15	45	100	140D	90	100
G9-Q11B	1800	1200	15	45	150	210D	135	100

Black (legend and border)

Retroreflective white (background)



## INFORMATION SIGN "END ROCKFALL AREA"

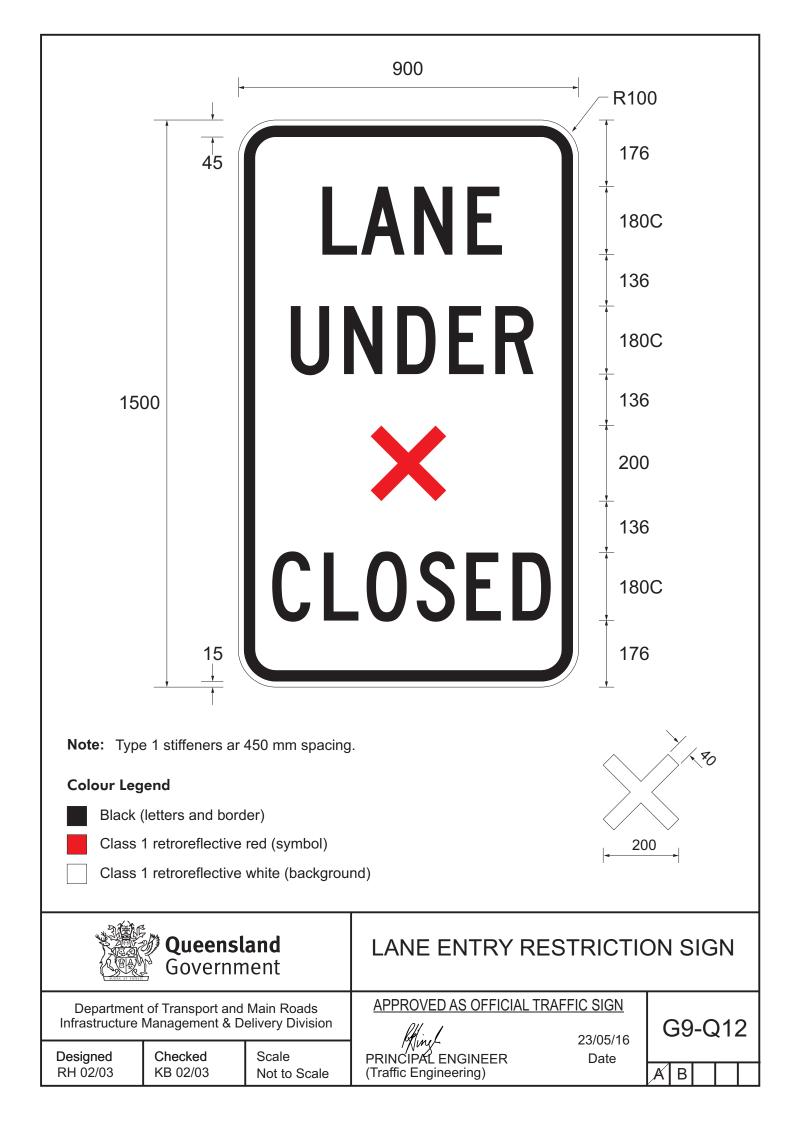
APPROVED AS OFFICIAL TRAFFIC SIGN


Department of Transport and Main Roads Infrastructure Management & Delivery Division


Designed C RH 02/03 K

Checked KB 02/03 Scale Not to Scale PRINCIPAL ENGINEER (Traffic Engineering) 23/05/16 Date G9-Q11

A B









	а	b	С	d	е	f	g	h	k	m	r
Α	1000	1200	15	45	90	100D	80	60	500	800	100
В	1500	1800	20	60	135	150D	120	90	750	1200	200

Retroreflective white



Black

#### Notes:

- 1. This sign may be used in conjunction with the application of a wide centre line treatment.
- 2. For guidance on wide centreline treatment, refer to the MUTCD Part 2.
- 3. Size A signs used for speeds of 80 km/h and below. Size B signs to be used for speeds above 80 km/h.

APPROVED AS OFFICIAL TRAFFIC SIGN

- 4. For typical sign layout, refer to details on Page 5.
- 5. For image detail refer wide centre line image detail (1) on page 6.



INFORMATION SIGN
WIDE CENTRE LINE TREATMENT
"OVERTAKING NOT PERMITTED"

Department of Transport and Main Roads Infrastructure Management & Delivery Division

Designed RH 06/23

Checked RSN 10/24 Scale Not to Scale Gratel

A/PRINCIPAL ENGINEER (Traffic Engineering Practice)

30/10/24 Date G9-Q14\_1 Page 1 of 9

A B C



	а	b	С	d	е	f	g	h	k	m	r
Α	1000	1200	15	45	90	100D	80	60	500	800	100
В	1500	1800	20	60	135	150D	120	90	750	1200	200

Retroreflective white



Black

#### Notes:

- 1. This sign may be used in conjunction with the application of a wide centre line
- 2. For guidance on wide centreline treatment, refer to the MUTCD Part 2.
- 3. Size A signs used for speeds of 80 km/h and below. Size B signs to be used for speeds above 80 km/h.

APPROVED AS OFFICIAL TRAFFIC SIGN

- 4. For typical sign layout, refer to details on Page 5.
- 5. For image detail refer wide centre line image detail (2) on page 7.



INFORMATION SIGN WIDE CENTRE LINE TREATMENT "OVERTAKING NOT PERMITTED"

Department of Transport and Main Roads Infrastructure Management & Delivery Division

Designed RH 06/23 Checked RSN 10/24

Scale Not to Scale A/PRINCIPAL ENGINEER (Traffic Engineering Practice) 30/10/24 Date

G9-Q14 2

Page 2 of 9



	а	b	С	d	е	f	g	h	k	m	r
Α	1000	1200	15	45	90	100D	80	60	500	800	100
В	1500	1800	20	60	135	150D	120	90	750	1200	200

Retroreflective white



Black

## Notes:

- 1. This sign may be used in conjunction with the application of a wide centre line
- 2. For guidance on wide centreline treatment, refer to the MUTCD Part 2.
- 3. Size A signs used for speeds of 80 km/h and below. Size B signs to be used for speeds above 80 km/h.

APPROVED AS OFFICIAL TRAFFIC SIGN

- 4. For typical sign layout, refer to details on Page 5.
- 5. For image detail refer wide centre line image detail (3) on page 8.



INFORMATION SIGN WIDE CENTRE LINE TREATMENT "OVERTAKING PERMITTED WHEN SAFE"

Department of Transport and Main Roads Infrastructure Management & Delivery Division

Designed RH 06/23 Checked RSN 10/24 Scale Not to Scale

A/PRINCIPAL ENGINEER (Traffic Engineering Practice) 30/10/24 Date

G9-Q14 3

Page 3 of 9





	а	b	С	d	е	f	g	h	k	m	r
Α	1000	1200	15	45	90	100D	80	60	500	800	100
В	1500	1800	20	60	135	150D	120	90	750	1200	200

Retroreflective white



Black

## Notes:

- 1. This sign may be used in conjunction with the application of a wide centre line
- 2. For guidance on wide centreline treatment, refer to the MUTCD Part 2.
- 3. Size A signs used for speeds of 80 km/h and below. Size B signs to be used for speeds above 80 km/h.

APPROVED AS OFFICIAL TRAFFIC SIGN

- 4. For typical sign layout, refer to details on Page 5.
- 5. For image detail refer wide centre line image detail (4) on page 9.



INFORMATION SIGN WIDE CENTRE LINE TREATMENT "OVERTAKING PERMITTED WHEN SAFE"

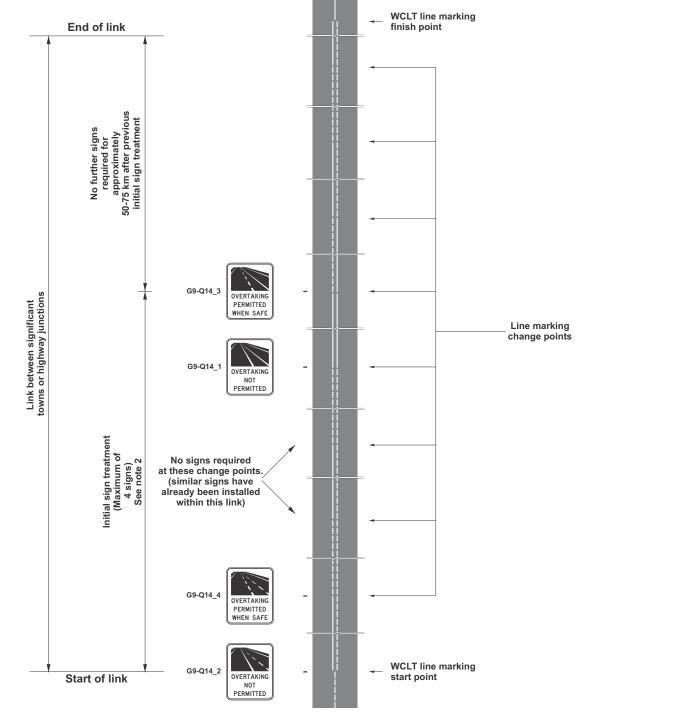
Department of Transport and Main Roads Infrastructure Management & Delivery Division

Designed RH 06/23 Checked RSN 10/24 Scale Not to Scale A/PRINCIPAL ENGINEER (Traffic Engineering Practice) 30/10/24 Date

G9-Q14 4

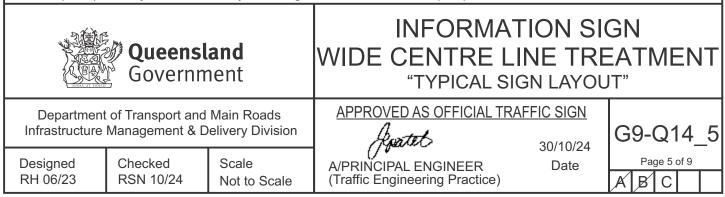
Page 4 of 9

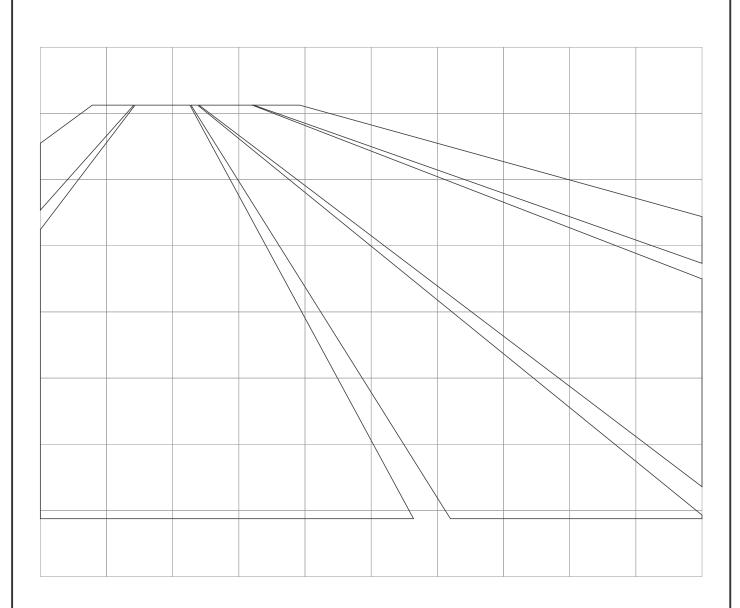




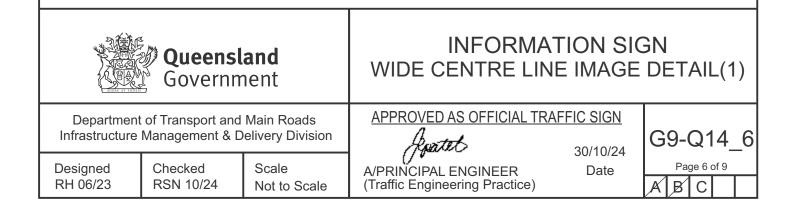
## **Notes**

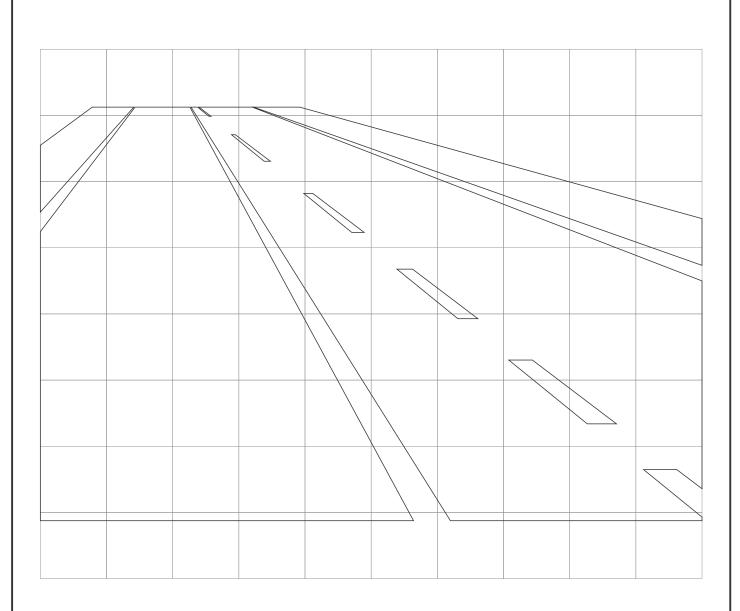
- 1. For specific sign details refer to relevant pages 1 to 4.
- 2. A maximum of 4 signs to be installed at the start of and in each direction of a link that exists between significant towns or highway junctions. These signs are to be installed as part of the "initial sign treatment" with a sign change occurring only at each initial change of wide centre line treatment (WCLT) line marking.
- 3. After the initial sign treatment, further signs are generally not to be spaced any closer than 50–75 km apart (in many instances they will be greater than 100 km apart).



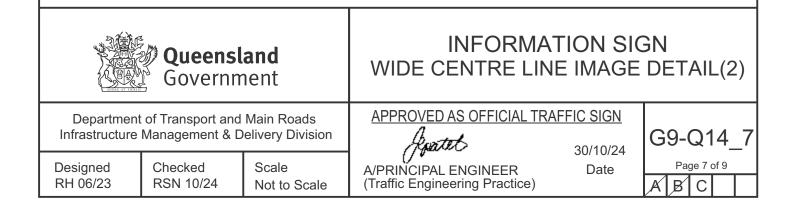


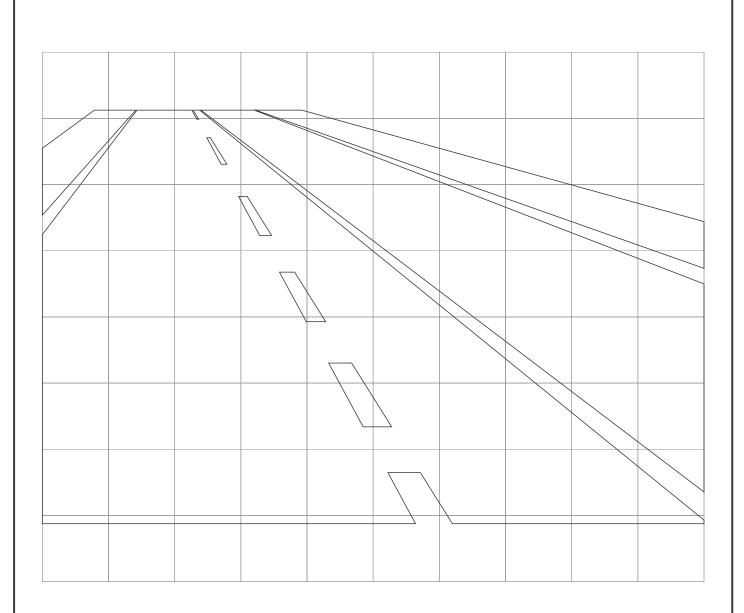
Note: For sign details see page 1.



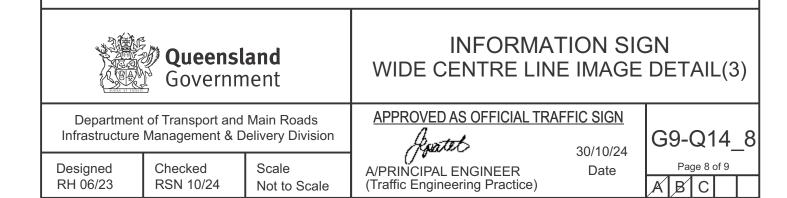


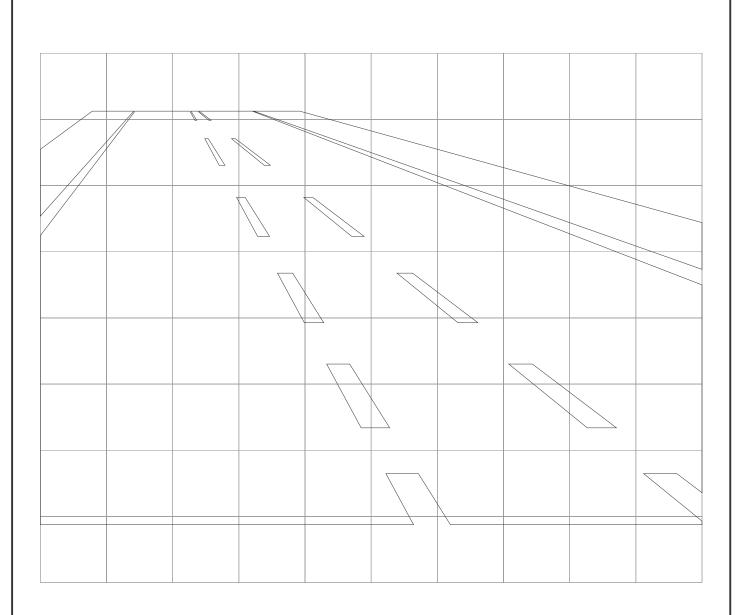
Note: For sign details see page 2.



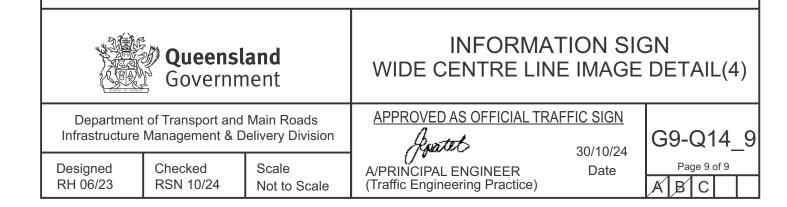


Note: For sign details see page 3.





Note: For sign details see page 4.





#### Notes:

- 1. Insert appropriate tourist drive name.
- 2. Insert appropriate tourist route marker or number.
- 3. Insert appropriate tourist drive length.
- 4. Insert appropriate destination and distance in whole kilometres.
- 5. # Sign width to be increased for longer tourist drive names/destinations.

## Colour Legend





**Example** 



## TOURIST DRIVE REASSURANCE SIGN

"... TOURIST DRIVE LENGTH ...km"

APPROVED AS OFFICIAL TRAFFIC SIGN

Department of Transport and Main Roads Infrastructure Management & Delivery Division

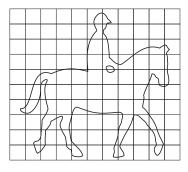
Infrastructure Management & Delivery Division


Designed RH 03/18 Checked DJ 03/18 Scale
Not to Scale

PRINCIPAL ENGINEER (Traffic Engineering) 06/03/18 Date G11-1-Q01

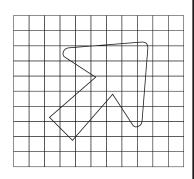


Note: Arrow - standard short arrow (110 x 125) - refer AS 1743.





APPROVED AS OFFICIAL TRAFFIC SIGN



## **Colour Legend**

Non-retroreflective brown

Retroreflective white



## NATIONAL TRAIL DIRECTION SIGN

Department of Transport and Main Roads Infrastructure Management & Delivery Division

Designed Checked RH 2/96 JD 2/96

Scale Not to Scale PRINCIPAL ENGINEER (Traffic Engineering) 24/05/16 Date G11-Q01

В





Typical dimension example

Retroreflective brown

Retroreflective white

Retroreflective yellow

Retroreflective green

#### Notes:

1. 'x' to be a minimum of 150mm (i.e. minimum sign depth = 1200 mm).

APPROVED AS OFFICIAL TRAFFIC SIGN

2. For colour and shape of symbol see TC9328.



### INFORMATION SIGN (TOURIST) TYPICAL "RESORT/AREA" SIGN

Department of Transport and Main Roads Infrastructure Management & Delivery Division

Designed Checked RH 2/96 JD 2/96

ked Scale /96 Not to Scale PRINCIPAL ENGINEER (Traffic Engineering) 27/06/16 Date G11-Q02



2400 1200 1800 400 20 16 250 140Em

TC1345 1C (Motorway) 4800 2400 3000 800 40 32 500 280Em 80

3600 1800 2400 600 30 24 375 210Em 60

k	m	n	0	р	q	<b>r</b> 1	<b>r</b> 2
730	50	140	55			200	50
1095	75	210	85	140	135	300	75
1460	100	280	110	190	180	400	100

## Welcome to MISSION BEACH Mission Beach 2 Example

#### **Colour Legend**

Retroreflective white

Retroreflective blue

Detus velle eti ve vellev

Retroreflective yellow

#### Notes:

RH 02/21

- 1. This sign may be installed as an alternative to the MUTCD G6-1 Town Name sign. If an image is not required and the town is not a state strategic touring route, TC1692 may be used in lieu.
- 2. \*1 Insert appropriate town name. Text to be Helvetica Bold or equivalent. If the name is longer than the space allowed, email TrafficEngineering.support@tmr.qld.gov.au for assistance.
- 3. \*2 Insert appropriate destination name of the next accredited Visitor Information Centre (VIC) which may be the same as the town name above. If it is longer than the space allowed, email TrafficEngineering.support@tmr.qld.gov.au for assistance.
- 4. \*3 Insert appropriate distance to the VIC in kilometres.
- 5. The visitor information centre panel must be installed with the welcome to town sign for towns which have an accredited VIC. It is optional for towns which do not have a VIC and if desired may be installed either with the welcome to town sign or as a stand-alone sign a short distance after the welcome sign.

Not to Scale

6. The white on blue roman "i" is not to be used as a substitute for the vellow italic "i".

TC1345\_1A (Single lane roadway)
TC1345\_1B (Dual lane roadway)

- 7. # Text to be Helvetica Bold or equivalent.
- 8. ## Dimension "k" for the image height may be increased if required to suit the approved image. In this case, dimension "b" will also be increased by the same amount. The increase of total height of the sign is not to exceed dimension b<sub>max</sub>.
- 9. Image is to be a single high resolution image.
- 10. The image must be approved and supported by both the relevant Regional Tourism Organisation (RTO) and local government.
- 11. Image to be printed on a transparent overlay on a Class 1W retroreflective white background.
- 12. Protective overlay film is recommended for this sign (excluding the VIC panel).
- 13. Where single lane, dual lane and motorway signs are required, utilise G11-Q03\_1A, G11-Q03\_1B and G11-Q03\_1C signs respectively.
- 14. Where signs with a tourist slogan may be required, refer to Page 2.

Queensland	Department of Transport and Main Roads			
Government	Infrastructure Management & Delivery Division			
Designed	Checked	Scale	Р	

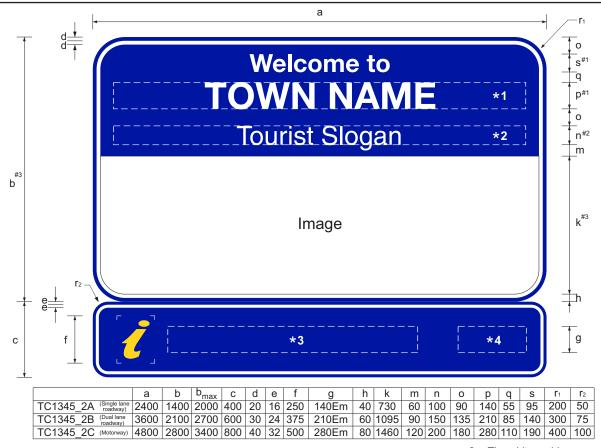
DJ 02/21

APPROVED AS OFFICIAL TRAFFIC SIGN
17/02/21

PRINCIPAL ENGINEER Date (Traffic Engineering)

TOWN WELCOME SIGN
WITH IMAGE ONLY

G11-Q03\_1 Page 1 of 2



# Welcome to MALENY Discover the Magic Montville 15 Example Colour Legend Retroreflective white Retroreflective blue Retroreflective yellow

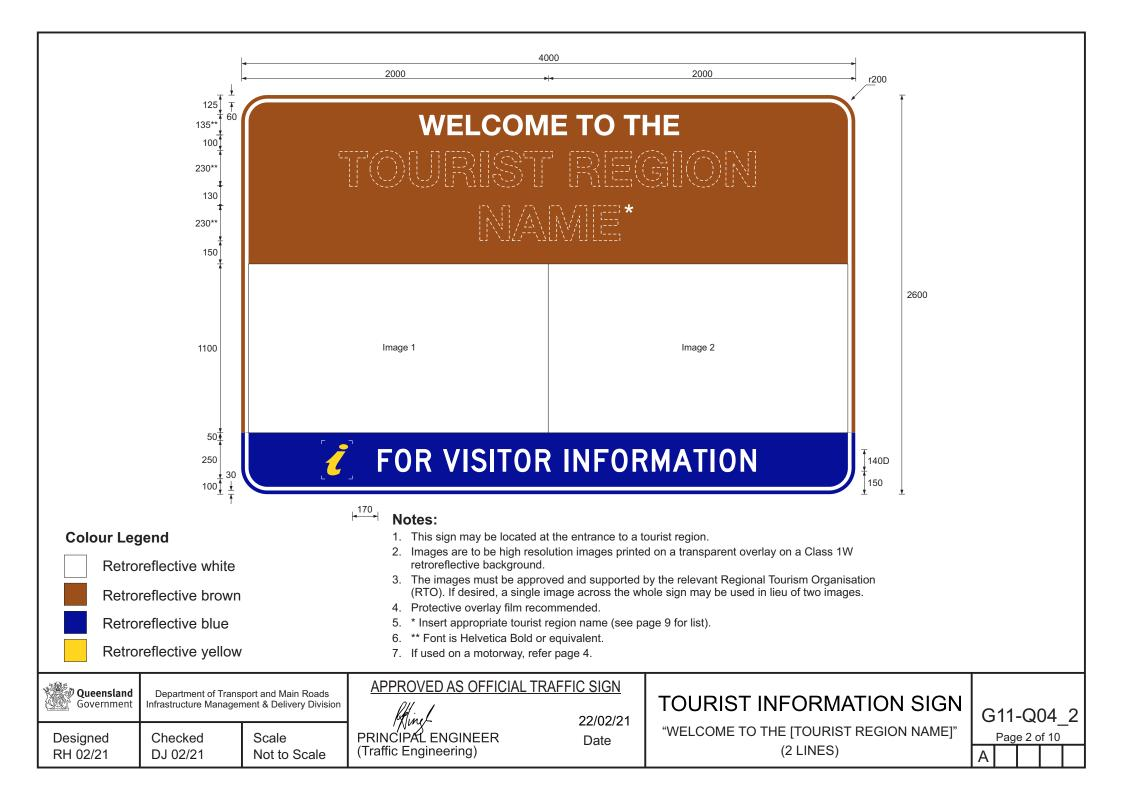
#### Notes:

- 1. This sign may be installed as an alternative to the MUTCD G6-1 Town Name sign. If an image is not required and the town is not a state strategic touring route, TC1692 may be used in lieu.
- 2. \*1 Insert appropriate town name. Text to be Helvetica Bold or equivalent. If the name is longer than the space allowed, email TrafficEngineering.support@tmr.gld.gov.au for assistance.
- \*2 Insert appropriate tourist slogan. Text to be Helvetica or equivalent. The tourist slogan must be approved and supported by both the relevant Regional Tourism Organisation (RTO) and local government.
- 4. \*3 Insert appropriate destination name of the next accredited Visitor Information Centre (VIC) which may be the same as the town name above. If the name is longer than the space allowed, email TrafficEngineering.support@tmr.gld.gov.au for assistance.
- 5. The visitor information centre panel must be installed with the welcome to town sign for towns which have an accredited VIC. It is optional for towns which do not have a VIC and if desired may be installed either with the welcome to town sign or as a stand-alone sign a short distance after the welcome sign.

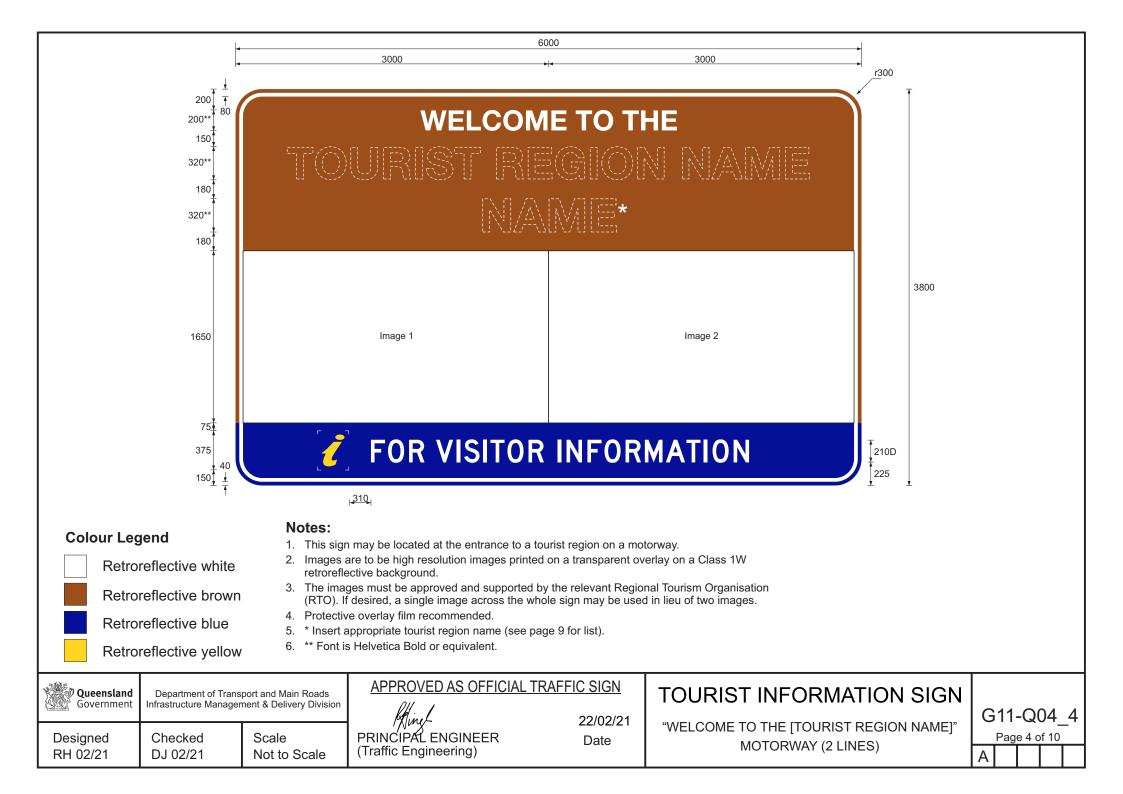
- 6. The white on blue roman "i" is not to be used as a substitute for the yellow italic "I".
- 7. \*4 Insert appropriate distance to the VIC in kilometres.
- 8. #1 Text to be Helvetica Bold or equivalent.
- 9. #2 Text to be Helvetica or equivalent.
- 10. #3 Dimension "k" for the image height may be increased if required to suit the approved image. In this case, dimension "b" will also be increased by the same amount. The increase of total height of the sign is not to exceed dimension b.........
- 11. Image is to be a single high resolution image.
- 12. The image must be approved and supported by both the relevant Regional Tourism Organisation (RTO) and local government.
- 13. Image to be printed on a transparent overlay on a Class 1W retroreflective white background.
- 14. Protective overlay film is recommended for this sign (excluding the VIC panel).
- 15. Where single lane, dual lane and motorway signs are required, utilise G11-Q03\_2A, G11-Q03\_2B and G11-Q03\_2C signs respectively.
- 16. Where signs without a tourist slogan may be required, refer to Page 1.

Queensland Government		sport and Main Roads ment & Delivery Division	APPROVED AS OFFICIAL	_TRAFFIC SIGN 17/02/21	TOWN WELCOME SIGN	G11-Q03	
Designed RH 02/21	Checked DJ 02/21	Scale Not to Scale	PRINCIPAL ENGINEER (Traffic Engineering)	Date	WITH IMAGE & TOURIST SLOGAN	Page 2 of 2	

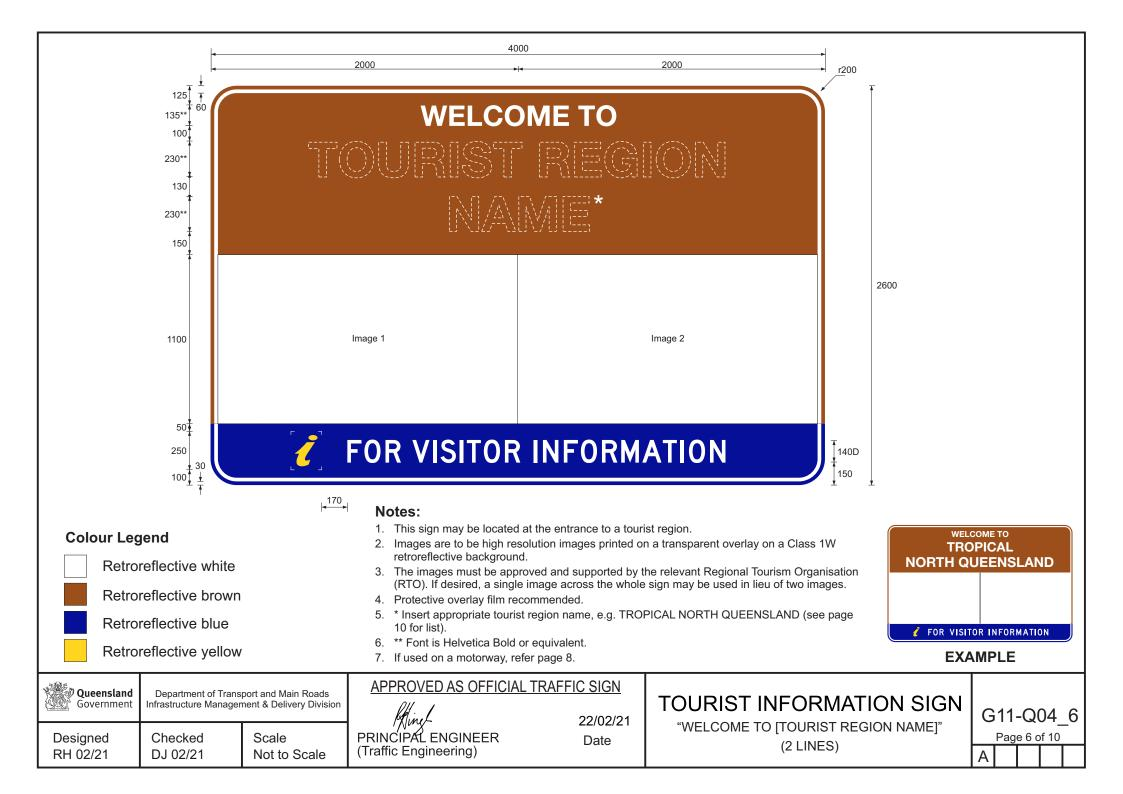
















#### "WELCOME TO THE" Tourist Region Name options

- 1. Gold Coast
- 2. Brisbane Region
- 3. Sunshine Coast
- 4. Fraser Coast
- 5. Gladstone Region
- 6. Capricorn Region
- 7. Mackay Region





Queensland Government

Department of Transport and Main Roads Infrastructure Management & Delivery Division

Designed RH 02/21

Checked DJ 02/21

Scale Not to Scale APPROVED AS OFFICIAL TRAFFIC SIGN

PRINCIPAL ENGINEER (Traffic Engineering)

22/02/21 Date TOURIST INFORMATION SIGN

"WELCOME TO THE [TOURIST REGION NAME]" EXAMPLES

G11-Q04\_9

Page 9 of 10

#### "WELCOME TO" Tourist Region Name options

- 1. Southern Queensland Country
- 2. Bundaberg North Burnett
- 3. The Whitsundays
- 4. Townsville North Queensland
- 5. Tropical North Queensland
- 6. Outback Queensland

## WELCOME TO TROPICAL NORTH QUEENSLAND

Image 1

Image 2

#### FOR VISITOR INFORMATION



Image 1

Image 2

l

FOR VISITOR INFORMATION

Department of Transport and Main Roads Infrastructure Management & Delivery Division

Designed RH 02/21

Checked DJ 02/21 Scale Not to Scale APPROVED AS OFFICIAL TRAFFIC SIGN

PRINCIPAL ENGINEER (Traffic Engineering) 22/02/21 Date TOURIST INFORMATION SIGN

"WELCOME TO [TOURIST REGION NAME]" EXAMPLES

G11-Q04\_10

Page 10 of 10



Retroreflective white



Retroreflective blue

#### Notes:

- 1. \* Text is Helvetica Bold.
- 2. This sign may be installed at minor state border crossing points (i.e. any border crossing that is not located on a state strategic touring route) as an alternative to State Border Queensland (G6-3 MUTCD) sign.
- 3. This sign should be installed as close as possible to the Queensland border but must be located within Queensland.

APPROVED AS OFFICIAL TRAFFIC SIGN



#### WELCOME TO QUEENSLAND

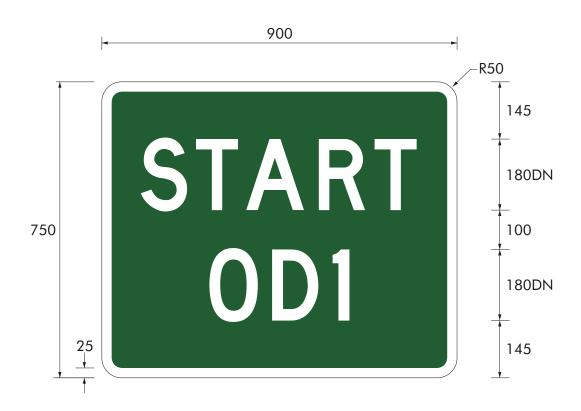
FOR NON-STATE STRATEGIC TOURING ROUTE

Department of Transport and Main Roads Infrastructure Management & Delivery Division

Designed RH 02/21

Checked DJ 02/21 Scale Not to Scale PRINCIPAL ENGINEER (Traffic Engineering) 23/02/21 Date G11-Q05

A | |



Route	Colours				
Number	Legend & Border	Background			
1	Retroreflective white	Retroreflective green			
2	Retroreflective white	Retroreflective red			
3	Retroreflective white	Retroreflective blue			
4	Retroreflective white	Retroreflective brown			
5	Black	Retroreflective yellow			
6	Black	Retroreflective white			
7	Retroreflective white	Retroreflective green			

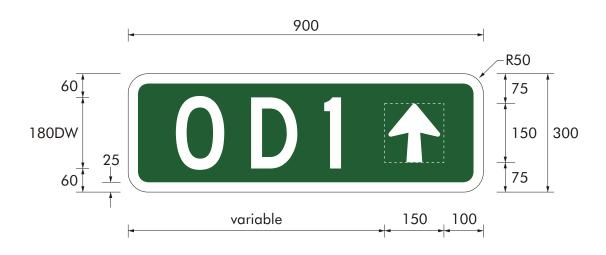
Note: Route numbers as ordered.

Colour Legend

Retroreflective green

Retroreflective white

Queensland Government Department of Main Roads			OVER DIMENSIONAL SIGN (START)					
Traffic & Road Use Management Division Traffic Engineering Section			APPROVED AS OFFICIAL TRAFFIC SIGN  612-Q0  (previously G12-1					- 1
Designed RH 2/96	Checked JD 2/96	Scale Not to Scale	MANAGER Date (Traffic Engineering & Operations)	(p <b>A</b>	revio	usly (	-12 ف	. 1)



TYPE 1





TYPE 2 (L or R)

TYPE 3 (L or R)

Route			
Number	Legend & Border Colo	Background	
1	Retroreflective white	Retroreflective green	
2	Retroreflective white	Retroreflective red	
3	Retroreflective white	Retroreflective blue	
4	Retroreflective white	Retroreflective brown	
5	Black	Retroreflective yellow	
6	Black	Retroreflective white	
7	Retroreflective white	Retroreflective green	

#### Colour Legend



Retroreflective green



Retroreflective white

#### Notes:

- 1. Route number, direction and type as ordered.
- 2. Centre letters and arrow on panel.



#### OVER DIMENSIONAL SIGN (DIRECTION ARROW)

Traffic & Road Use Management Division Traffic Engineering Section

Designed RH 2/96

Checked JD 2/96

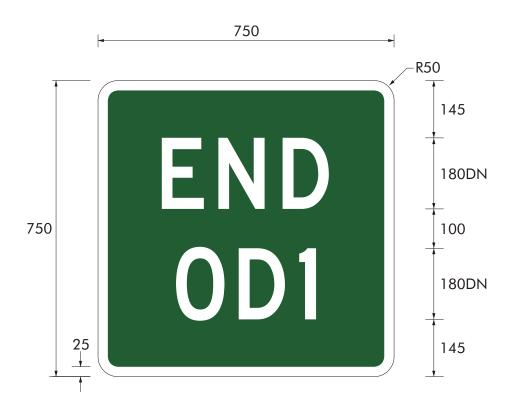
Scale Not to Scale APPROVED AS OFFICIAL TRAFFIC SIGN

(Traffic Engineering & Operations)

01/03/01 Date

(previously G12-2)

G12-Q02



Route	Colours				
Number	Legend & Border	Background			
1	Retroreflective white	Retroreflective green			
2	Retroreflective white	Retroreflective red			
3	Retroreflective white	Retroreflective blue			
4	Retroreflective white	Retroreflective brown			
5	Black	Retroreflective yellow			
6	Black	Retroreflective white			
7	Retroreflective white	Retroreflective green			

Retroreflective green

Retroreflective white

Note: Route numbers as ordered.



#### OVER DIMENSIONAL SIGN (END)

Traffic & Road Use Management Division Traffic Engineering Section

Designed Checked RH 2/96 JD 2/96

Scale Not to Scale

(Traffic Engineering & Operations)


APPROVED AS OFFICIAL TRAFFIC SIGN

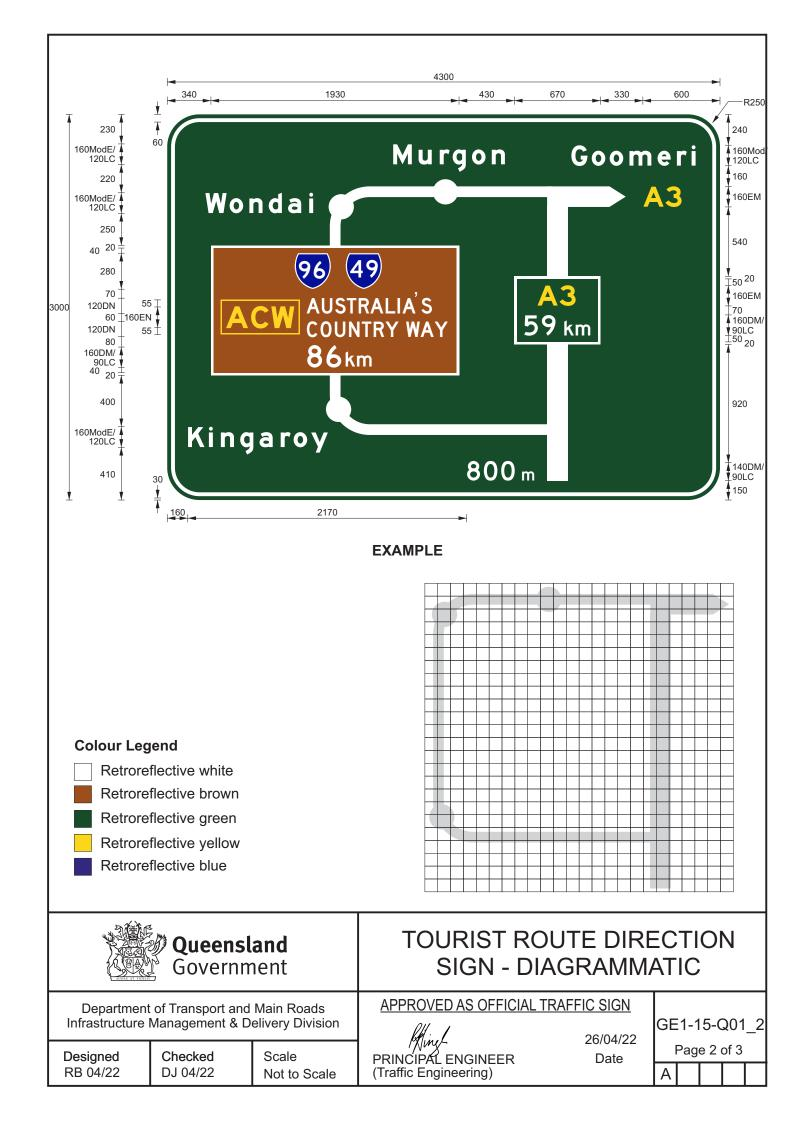
01/03/01 Date

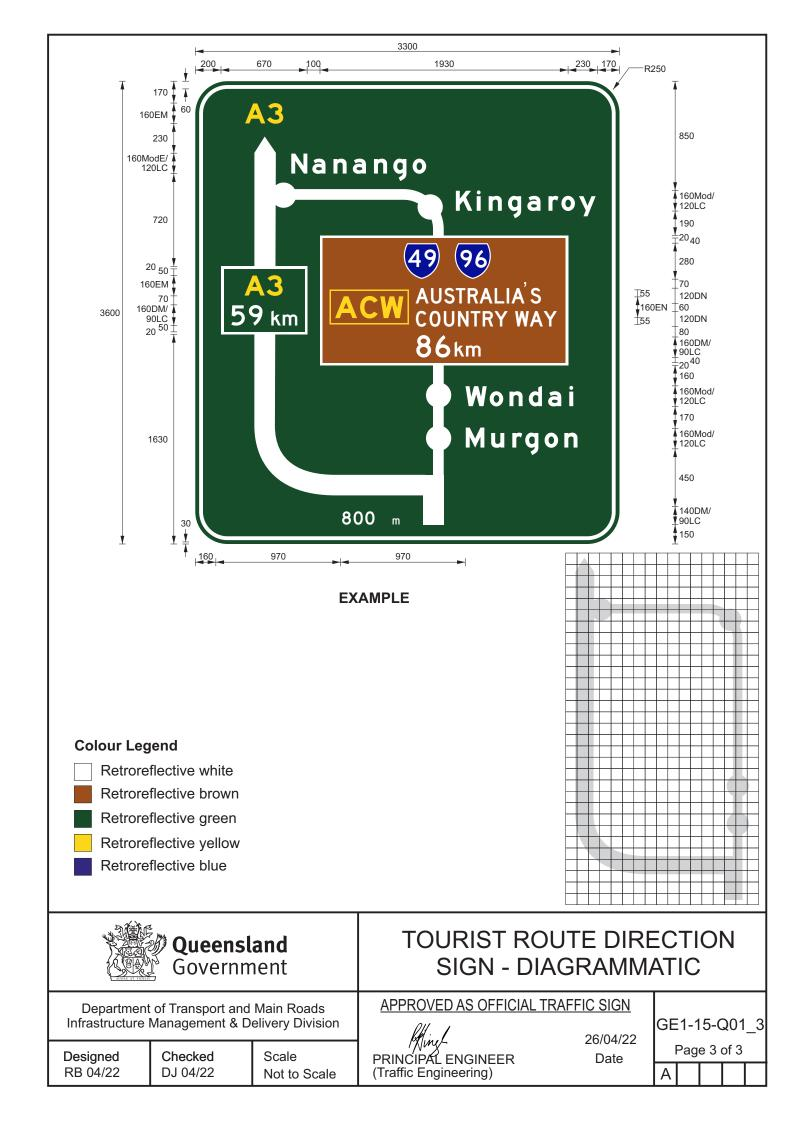
G12-Q03 (previously G12-3)

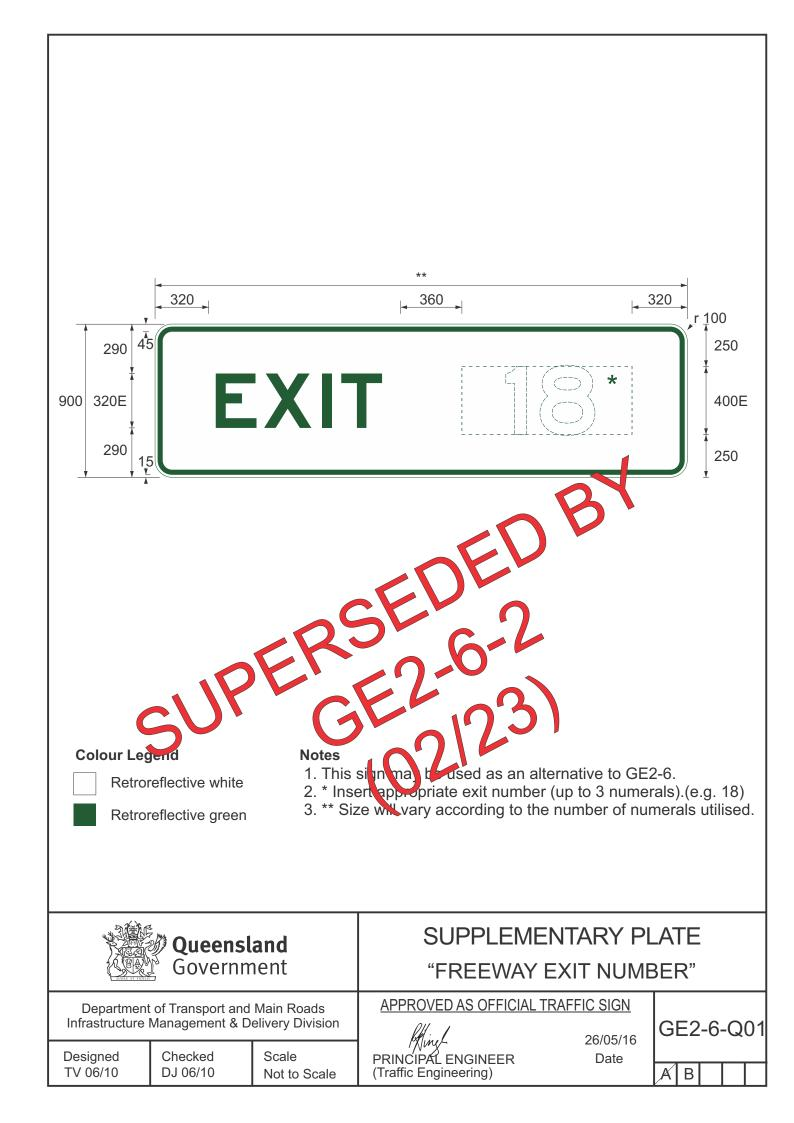
## Signface Design Specifications

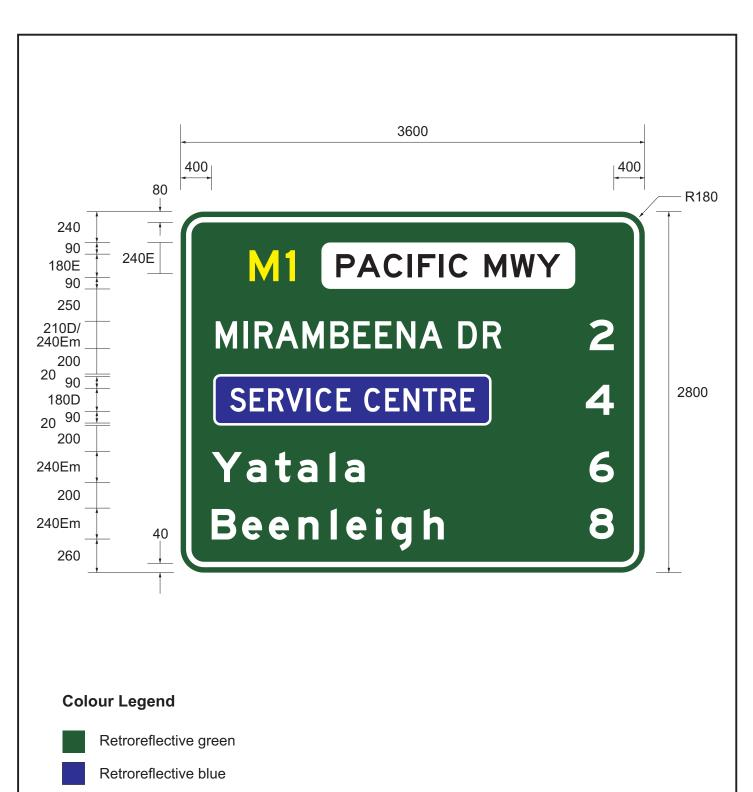
"GE" Q-Series











Retroreflective white

Retroreflective fluorescent yellow

Black



Department of Transport and Main Roads

Infrastructure Management & Delivery Division

Designed RH 10/20 Checked DJ 10/20

Scale Not to Scale

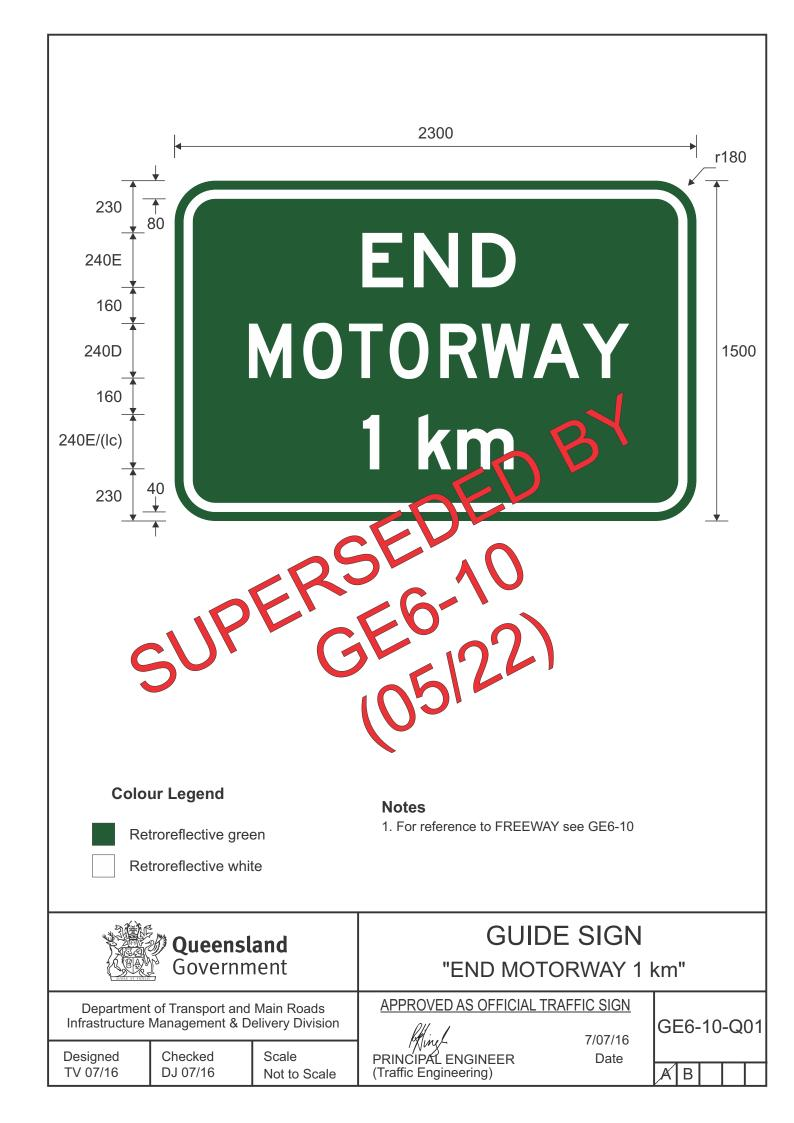
#### **REASSURANCE SIGN** "INTERCHANGE SEQUENCE SERVICE CENTRE"

APPROVED AS OFFICIAL TRAFFIC SIGN

A/PRINCIPAL ENGINEER (Traffic Engineering)

13/10/20 Date

GE4-1-Q01





Retroreflective blue

Retroreflective white

#### **Notes**

1. \* Insert appropriate distance (e.g. 45).



Department of Transport and Main Roads Infrastructure Management & Delivery Division

Designed TV 07/10

Checked DJ 07/10 Scale Not to Scale

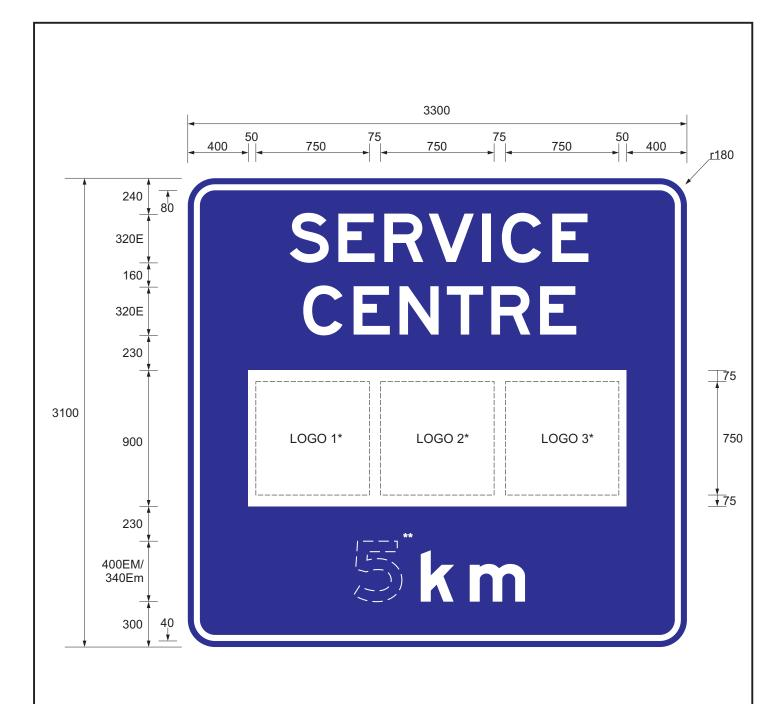
#### GUIDE SIGN FREEWAY SERVICE CENTRES "NEXT EXIT / NEXT SERVICE"

APPROVED AS OFFICIAL TRAFFIC SIGN

Mind PRINCIPAL ENGINEER

(Traffic Engineering)

27/05/16 Date GE6-Q08





Retroreflective blue

Retroreflective white

#### Notes

- 1. \* No more than three logos are to be utilised on the sign. If an accredited Tourism Queensland information booth is located at the Service Centre Information symbol SQ04 shall be one of the three logos used on the sign.
- 2. The Service Centre management to determine the logos to be displayed.
- 3. \*\* Insert appropriate number for the distance to the Service Centre. e.g. 5.

APPROVED AS OFFICIAL TRAFFIC SIGN



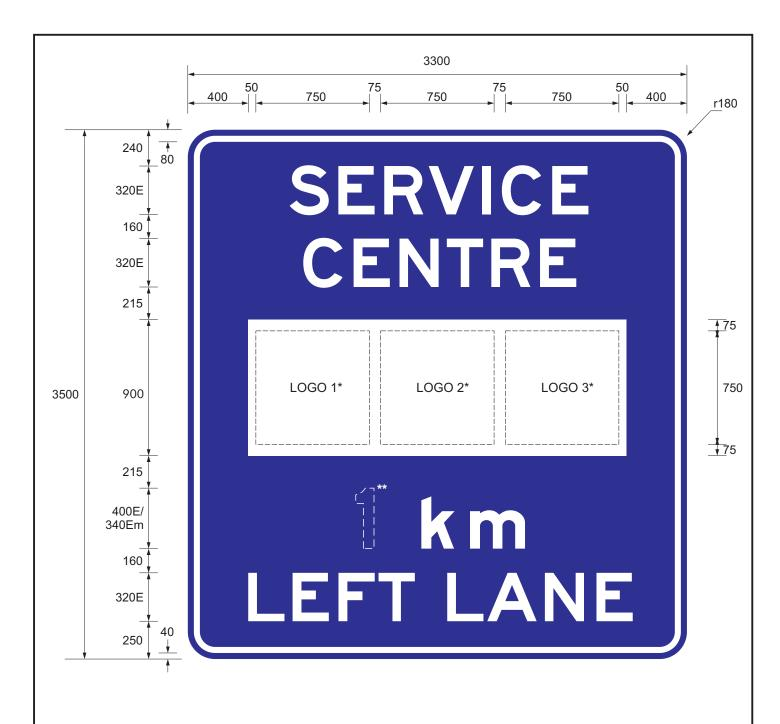
#### FREEWAY GUIDE SIGN

"SERVICE CENTRE .... km" with logos

Department of Transport and Main Roads
Infrastructure Management & Delivery Division

Designed TV 6/08

Checked DJ 6/08 Scale Not to Scale PRINCIPAL ENGINEER (Traffic Engineering) 5/05/17 Date GE7-3-Q01







Retroreflective blue

Retroreflective white

#### Notes

- 1. \* No more than three logos are to be utilised on the sign. If an accredited Tourism Queensland information booth is located at the Service Centre Information symbol SQ04 shall be one of the three logos used on the sign.
- 2. The Service Centre management to determine the logos to be displayed.
- 3. \*\* Insert appropriate number for the distance to the Service Centre. e.g. 1.

APPROVED AS OFFICIAL TRAFFIC SIGN



#### FREEWAY GUIDE SIGN

"SERVICE CENTRE .... km LEFT LANE" with logos

Department of Transport and Main Roads Infrastructure Management & Delivery Division

Designed TV 6/08

Checked DJ 6/08 Scale Not to Scale PRINCIPAL ENGINEER (Traffic Engineering) 5/05/17 Date GE7-3-Q02







Retroreflective blue

Retroreflective white

#### Notes

1. This sign to be used prior to the Service Centre when there is no other Service Centre less than 50km away.

APPROVED AS OFFICIAL TRAFFIC SIGN

#### Queensland Government

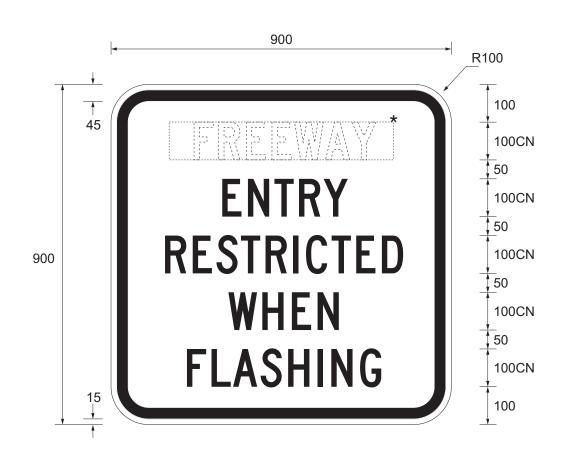
#### FREEWAY GUIDE SIGN

"SERVICE CENTRE NEXT EXIT"

Department of Transport and Main Roads Infrastructure Management & Delivery Division

Designed TV 6/08

Checked DJ 6/08 Scale Not to Scale PRINCIPAL ENGINEER (Traffic Engineering) 5/05/17 Date GE7-3-Q03



**FREEWAY ENTRY** RESTRICTED WHEN **FLASHING** 

**MOTORWAY ENTRY** RESTRICTED WHEN **FLASHING** 

**Examples** 

**Colour Legend Note:** \* Insert appropriate type of arterial e.g. Motorway or Freeway.

Black

Retroreflective white



Department of Transport and Main Roads Infrastructure Management & Delivery Division

Designed RH 2/96

Checked JD 2/96

Scale Not to Scale **GUIDE SIGN** 

"FREEWAY/MOTORWAY ENTRY RESTRICTED WHEN FLASHING"

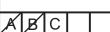
APPROVED AS OFFICIAL TRAFFIC SIGN

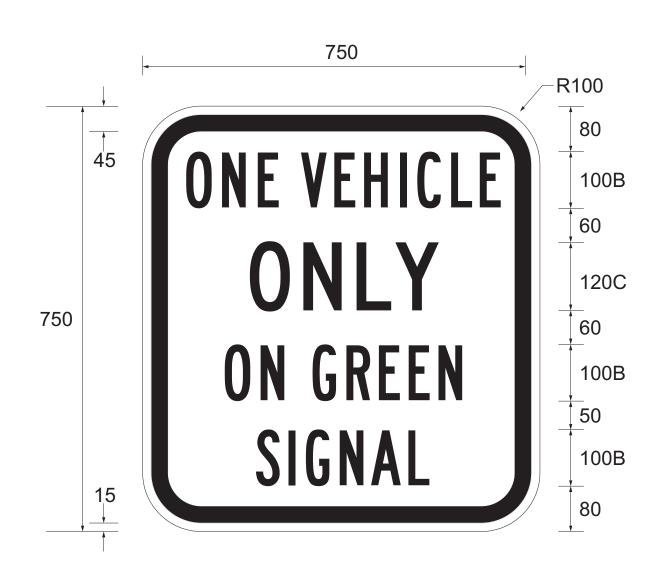
PRINCIPAL ENGINEER (Traffic Engineering)

27/05/16

Date

GE9-Q02







Black

Retroreflective white



#### FREEWAY GUIDE SIGN

"ONE VEHICLE ONLY ON GREEN SIGNAL"

APPROVED AS OFFICIAL TRAFFIC SIGN

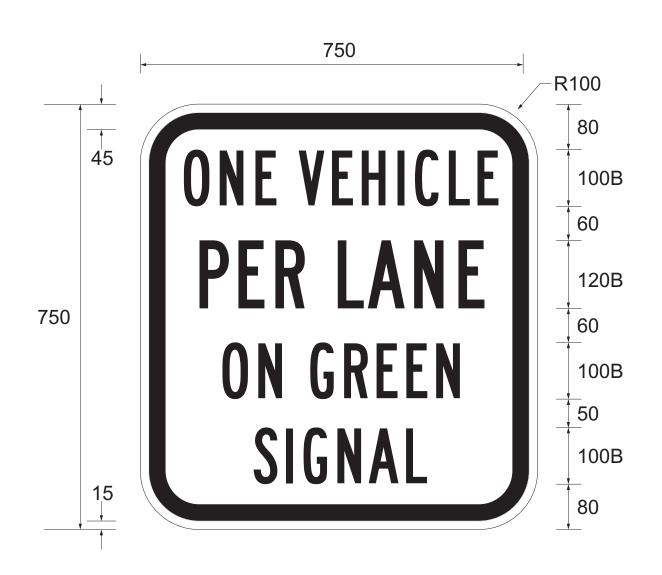
Department of Transport and Main Roads Infrastructure Management & Delivery Division

Designed RH 2/96

Checked JD 2/96 Scale Not to Scale PRINCIPAL ENGINEER (Traffic Engineering) 27/05/16

Date

GE9-Q03





Black

Retroreflective white



#### FREEWAY GUIDE SIGN

"ONE VEHICLE PER LANE ON GREEN SIGNAL"

APPROVED AS OFFICIAL TRAFFIC SIGN

Department of Transport and Main Roads Infrastructure Management & Delivery Division

Designed RH 2/96

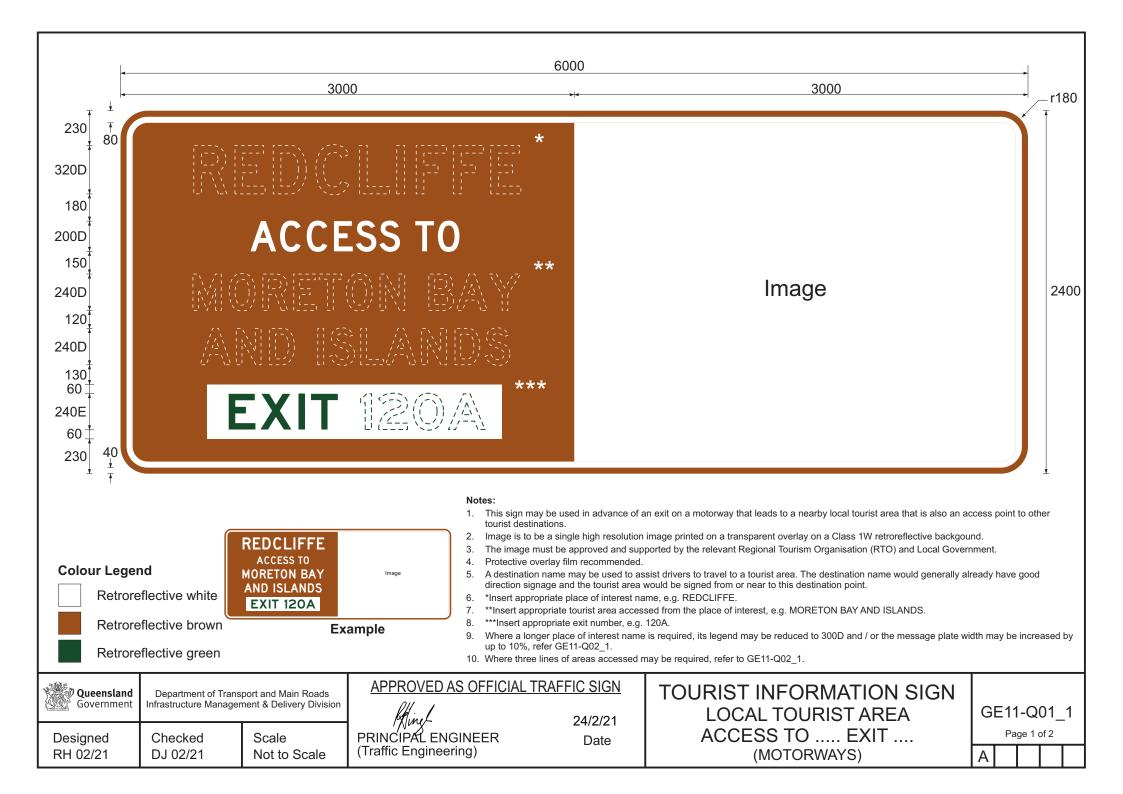
Checked JD 2/96


Scale Not to Scale PRINCIPAL ENGINEER (Traffic Engineering)

27/05/16

Date

GE9-Q04





Retroreflective white

Retroreflective brown

REDCLIFFE
ACCESS TO
MORETON BAY
AND ISLANDS
TURN LEFT
250 m

**Example** 

Image

#### Notes:

- 1. This sign may be used in advance of an intersection that leads to a nearby local tourist area that is also an access point to other tourist destinations
- 2. Image is to be a single high resolution image printed on a transparent overlay on a Class 1W retroreflective backgound.
- 3. The image must be approved and supported by the relevant Regional Tourism Organisation (RTO) and Local Government.
- 4. Protective overlay film recommended.
- 5. A destination name may be used to assist drivers to travel to a tourist area. The destination name would generally already have good direction signage and the tourist area would be signed from or near to this destination point.
- \*Insert appropriate place of interest name, e.g. REDCLIFFE.
- 7. \*\*Insert appropriate tourist areas accessed from the place of interest, e.g. MORETON BAY AND ISLANDS.
- 8. #Insert appropriate direction. e.g. LEFT / RIGHT.
- 9. ##Insert appropriate distance to the intersection, e.g. 250.
- 10. Where three lines of areas to accessed are required, refer to GE11-Q02 2.
- 11. Where place of interest names may be required to be longer the legend can be reduced to be 10% smaller.

Queensland Department of Transport and Main Roads Infrastructure Management & Delivery Division

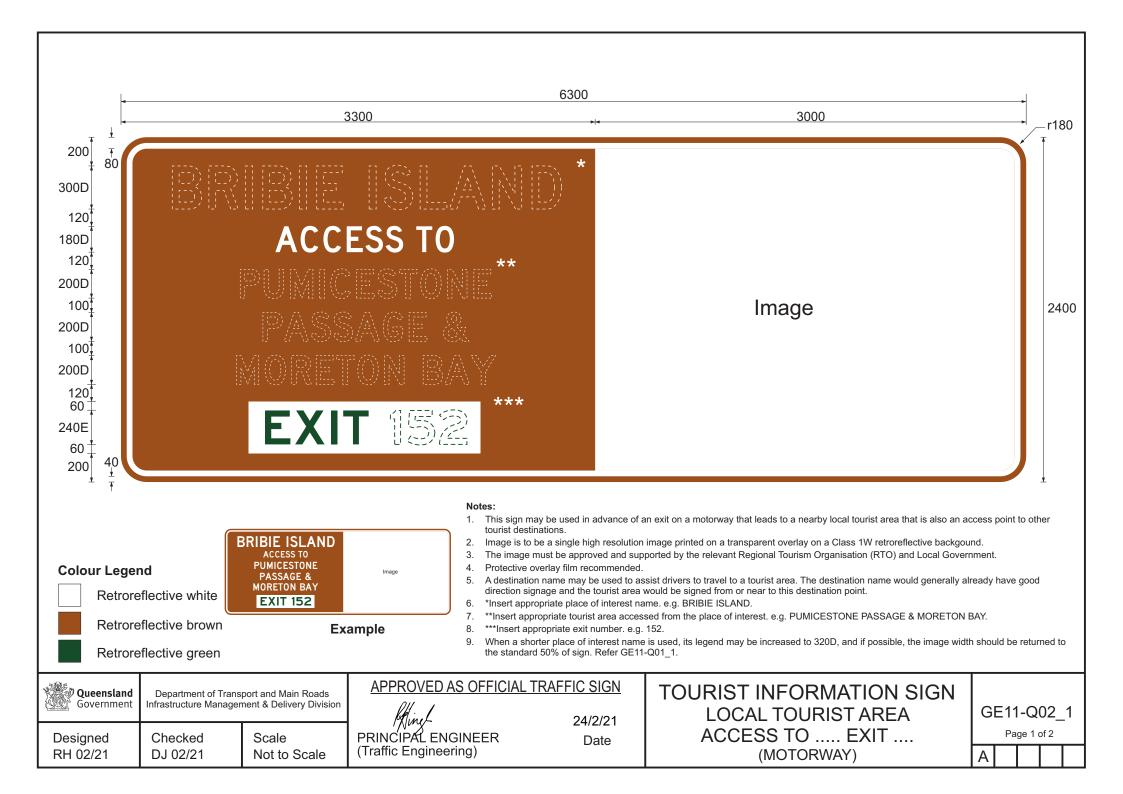
Designed Checked Scale
RH 02/21 DJ 02/21 Not to Scale

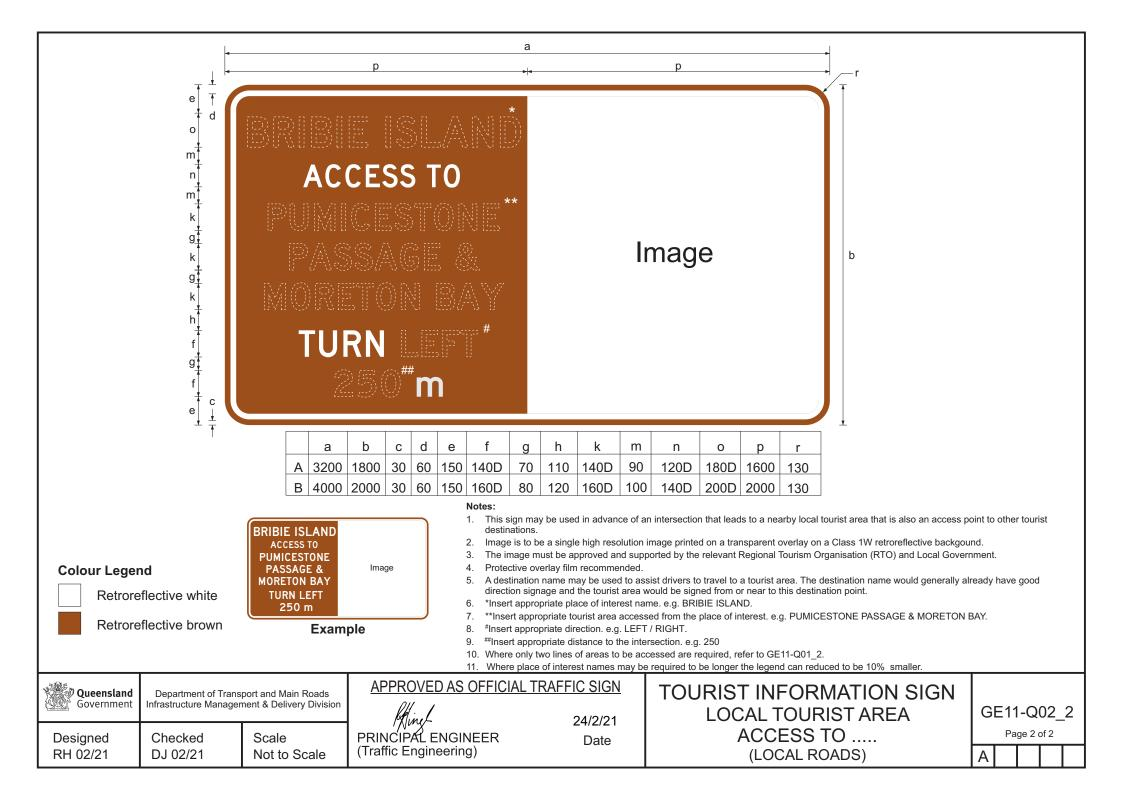
#### APPROVED AS OFFICIAL TRAFFIC SIGN

PRINCIPAL ENGINEER (Traffic Engineering) 24/2/21 Date TOURIST INFORMATION SIGN LOCAL TOURIST AREA ACCESS TO .... TURN .... m (LOCAL ROADS)

GE11-Q01\_2

Page 2 of 2





## Signface Design Specifications

"R" Q-Series



	а	b	С	d	е	f	g	r
Α	1000	1200	15	45	80	120C	45	100
В	1300	1600	20	60	106	160C	60	200
С	1600	2000	20	60	130	200C	75	200

Black (legend and border)

Retroreflective white (background)

Retroreflective red (border of sign R1-2)

#### **Appication:**

For use at cane railway crossings near intersections where the railway crossing approach would normally have priority (refer page 2).



CANE RAILWAY CROSSING SIGN "GIVE WAY - CANE TRAMS ONLY"

Department of Transport and Main Roads Infrastructure Management & Delivery Division

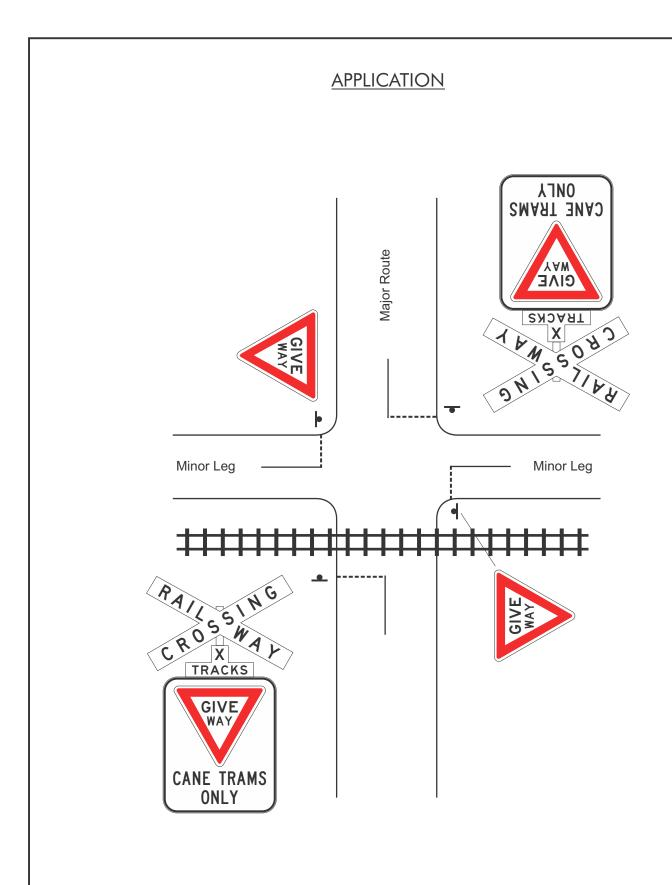
Designed RH 01/99 Checked JP 02/23

Scale Not to Scale APPROVED AS OFFICIAL TRAFFIC SIGN

PRINCIPAL ENGINEER (Traffic Engineering Practice)

03/02/23 Date

R1-2-Q01 1 Page 1/2





# CANE RAILWAY CROSSING SIGN "GIVE WAY - CANE TRAMS ONLY"

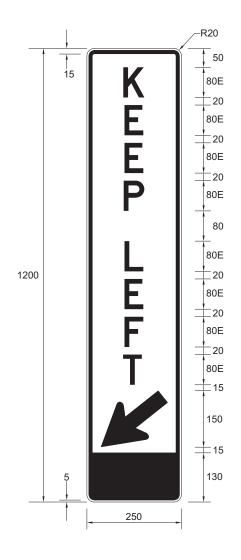
Department of Transport and Main Roads Infrastructure Management & Delivery Division

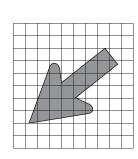
Designed RH 01/99 Checked JP 02/23 Scale Not to Scale APPROVED AS OFFICIAL TRAFFIC SIGN
03/02/23

PRINCIPAL ENGINEER (Traffic Engineering Practice)

03/02/23 Date R1-2-Q01\_2 Page 2/2

A | | |





Black

Designed

TV 10/16

Retroreflective white

**Application:** This sign may be used with the four (4) traffic cones on the centre line in advance of a traffic controller in lieu of T5-Q02 (chevron delineator) or at other locations

where the "KEEP LEFT" message is required.

**Mounting Arrangements:** Mounted in "weighted" temporary plastic or rubber support as per T5-Q02.

APPROVED AS OFFICIAL TRAFFIC SIGN




# TEMPORARY COLLAPSIBLE "KEEP LEFT DELINEATOR"

Department of Transport and Main Roads Infrastructure Management & Delivery Division

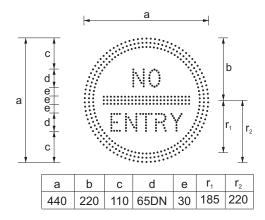
> Checked DJ 10/16

Scale Not to Scale PRINCIPAL ENGINEER (Traffic Engineering) 17/10/16 Date R2-3-Q01

A







NO ENTRY symbol details

- 1. This LED sign may be used to indicate the road is closed .
- 2. Where the ROAD CLOSED / NO ENTRY sign may be required to be supplemented with a "DUE TO FLOODING" message, refer to sign design details on page 2.
- 3. The ROAD CLOSED and NO ENTRY message must be displayed simultaneously.
- The number of rows in the red annulus are defined in MRTS206.
- 5. Inner rings of the red annulus must be capable of flashing separately in accordance with operating instructions.
- 6. \* Corners may vary to suit manufacturing process.
- 7. LED details are indicative and should be approved in accordance with standard display requirements in AS4852 and MRTS229.
- 8. The NO ENTRY legend should be arranged to match the AS1744 fonts where possible.

APPROVED AS OFFICIAL TRAFFIC SIGN

 For performance and operating specifications refer to Department of Transport and Main Roads ITS & Electrical Technology unit. Email:-TrafficEngineering.support@tmr.qld.gov.au.

#### **Colour Legend**

LED white



Black (background)



## REGULATORY SIGN "ROAD CLOSED - NO ENTRY"

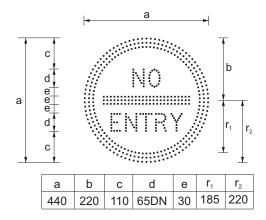
Department of Transport and Main Roads Infrastructure Management & Delivery Division

Designed (RH 02/21

Checked DJ 02/21 Scale Not to Scale PRINCIPAL ENGINEER (Traffic Engineering) 16/02/21 Date R2-4-Q01\_1

Page 1 of 4





NO ENTRY symbol details

- 1. This LED sign may be used to indicate the road is closed due to flooding.
- For a smaller sign where no DUE TO FLOODING message is required to supplement the "ROAD CLOSED" / "NO ENTRY" message, refer to sign design details on page 1.
- 3. The ROAD CLOSED and NO ENTRY message must be displayed simultaneously.
- 4. The number of rows in the red annulus are defined in MRTS206.
- 5. Inner rings of the red annulus must be capable of flashing separately in accordance with operating instructions.
- 6. \* Corners may vary to suit manufacturing process.
- 7. LED details are indicative and should be approved in accordance with standard display requirements in AS4852 and MRTS229.
- 8. The NO ENTRY legend should be arranged to match the AS1744 fonts where possible.

APPROVED AS OFFICIAL TRAFFIC SIGN

 For performance and operating specifications refer to Department of Transport and Main Roads ITS & Electrical Technology unit. Email:-TrafficEngineering.support@tmr.qld.gov.au.



Colour Legend

LED red

LED white

LED yellow

Black (background)

# REGULATORY SIGN "ROAD CLOSED - NO ENTRY" "DUE TO FLOODING"

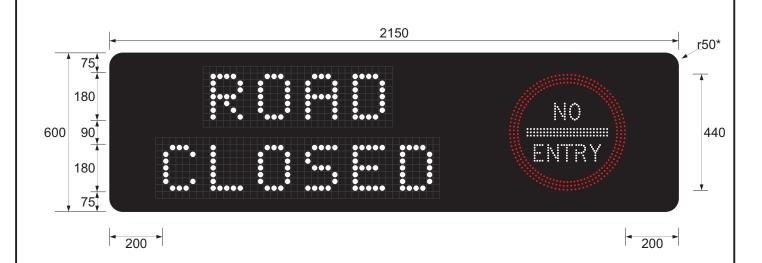
Department of Transport and Main Roads Infrastructure Management & Delivery Division

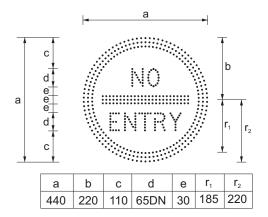
Designed Checked Scale
RH 02/21 DJ 02/21 Not to Scale

PRINCIPAL ENGINEER (Traffic Engineering)

16/02/21 Date

R2-4-Q01\_2
Page 2 of 4





NO ENTRY symbol details



Typical installation example

- 1. This LED sign shall be used in conjunction with G9-21-1 guide sign to indicate the road ahead is closed due to flooding. For use with G9-21-2 refer to page 4.
- 2. The ROAD CLOSED and NO ENTRY message must be displayed simultaneously.
- 3. The number of rows in the red annulus are defined in MRTS206.
- 4. Inner rings of the red annulus must be capable of flashing separately in accordance with operating instructions.
- 5. \* Corners may vary to suit manufacturing process.
- 6. LED details are indicative and should be approved in accordance with standard display requirements on AS4852.
- 7. The NO ENTRY legend should be arranged to match the AS1744 fonts where possible.
- 8. For performance and operating specifications refer to Department of Transport and Main Roads ITS & Electrical Technology unit. Email:-TrafficEngineering.support@tmr.qld.gov.au.

## LED red Black (background)

**Colour Legend** 

LED white



Department of Transport and Main Roads Infrastructure Management & Delivery Division

Designed RH 02/21 Checked DJ 02/21 Scale Not to Scale "ROAD CLOSED - NO ENTRY" "DUE TO FLOODING"

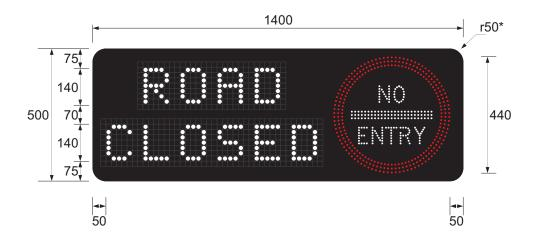
**REGULATORY SIGN** 

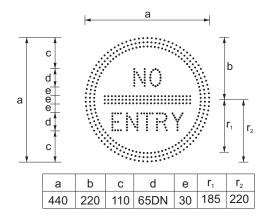
APPROVED AS OFFICIAL TRAFFIC SIGN

PRINCIPAL ENGINEER (Traffic Engineering)

16/02/21 Date

R2-4-Q01 3 Page 3 of 4





NO ENTRY symbol details



Typical installation example

- 1. This LED sign shall be used in conjunction with G9-21-2 guide sign to indicate the road ahead is closed due to flooding. For use with G9-21-1 refer to page 3.
- 2. The ROAD CLOSED and NO ENTRY message must be displayed simultaneously.
- 3. The number of rows in the red annulus are defined in MRTS206.
- 4. Inner rings of the red annulus must be capable of flashing separately in accordance with operating instructions.
- 5. \* Corners may vary to suit manufacturing process.
- LED details are indicative and should be approved in accordance with standard display requirements on AS4852.
- The NO ENTRY legend should be arranged to match the AS1744 fonts where possible.
- 8. For performance and operating specifications refer to Department of Transport and Main Roads ITS & Electrical Technology unit. Email:-TrafficEngineering.support@tmr.qld.gov.au.

## Colour Legend



LED red

Black (background)



Department of Transport and Main Roads Infrastructure Management & Delivery Division

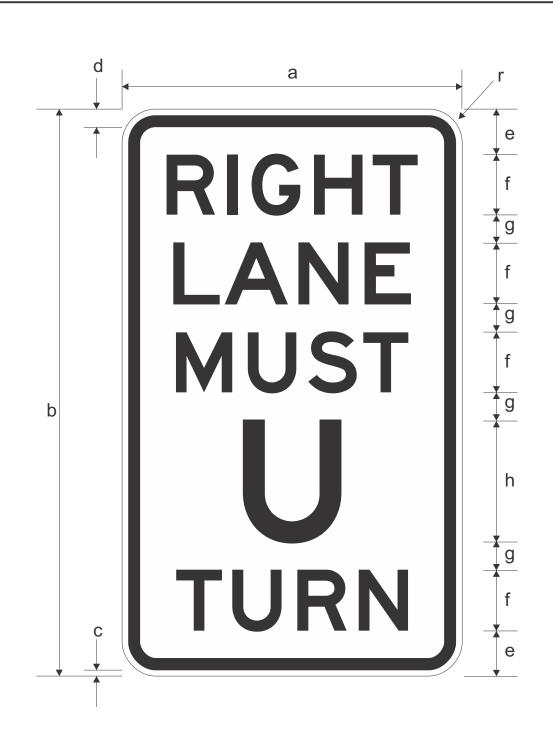
Designed RH 02/21

Checked DJ 02/21 Scale Not to Scale REGULATORY SIGN
"ROAD CLOSED - NO ENTRY"
"DUE TO FLOODING"

APPROVED AS OFFICIAL TRAFFIC SIGN

PRINCIPAL ENGINEER (Traffic Engineering)

16/02/21 Date R2-4-Q01\_4
Page 4 of 4





Black



Retroreflective white

	а	b	С	d	е	f	g	h	r
Α	450	750	10	30	61	80E	37	160E	50
В	600	1000	10	30	82	106E	50	213E	50



TRAFFIC INSTRUCTION SIGN "RIGHT LANE MUST U TURN"

Department of Transport and Main Roads Infrastructure Management & Delivery Division

Designed JD 6/94

Checked JP 08/23

Scale Not to Scale APPROVED AS OFFICIAL TRAFFIC SIGN

PRINCIPAL ENGINEER (Traffic Engineering Practice) 08/05/23 Date

R2-9-Q01





R2-Q02(L)

R2-Q02(R)

	а	b	С	d	е	f	g	h	r
R2-Q02A	600	800	10	30	80	100D	100C	100B	50
R2-Q02B	900	1200	15	45	128	140D	140C	140B	100
R2-Q02C	1200	1600	20	60	160	200D	200C	200B	200

#### **Colour Legend**



Black

Retroreflective white



REGULATORY SIGN "THROUGH TRAFFIC KEEP LEFT (RIGHT) (L & R)"

Department of Transport and Main Roads Infrastructure Management & Delivery Division

> PRINCIPAL ENGINEER (Traffic Engineering)

APPROVED AS OFFICIAL TRAFFIC SIGN

27/05/16 Date R2-Q02

Designed RH 8/95

Checked JD 8/95 Scale Not to Scale

ABRBE





Black

Retroreflective white



Department of Transport and Main Roads Infrastructure Management & Delivery Division

Designed RH 8/95

Checked JD 8/95 Scale Not to Scale REGULATORY SIGN
"WALK TO ISLAND AND
WAIT FOR FURTHER SIGNAL"

APPROVED AS OFFICIAL TRAFFIC SIGN

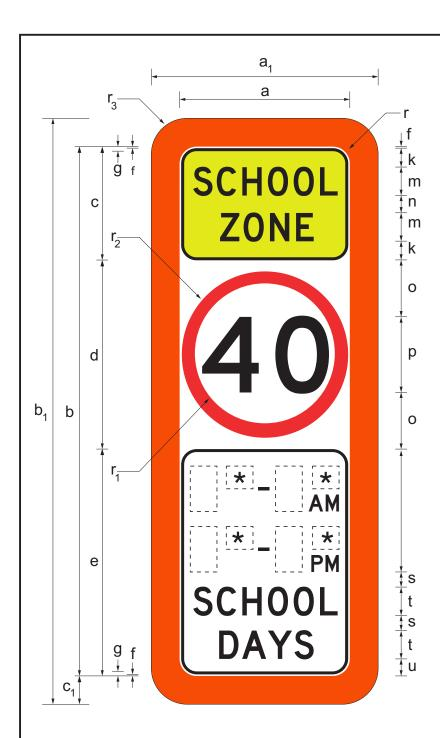
Minel

PRINCIPAL ENGINEER (Traffic Engineering) 27/05/16

Date

R3-Q01





	Α	В	С
а	450	600	900
b	1400	1900	2800
C	300	400	600
d	500	700	1000
e	600	800	1200
f	4	5	8
g	12	15	24
k	50	65	100
m	75D	100D	150D
n	46	65	92
0	150	230	300
р	200D	260D	400D
q	325	427	650
r	45	60	90
r <sub>1</sub>	185	237	365
r <sub>2</sub>	220	297	445
S	40	60	80
t	75D	100D	150D
u	45	53	90
V	120C	160C	240C
W	60C	80C	120C
Х	45D	60D	90D
У	40	54	80
Z	45	53	90
a <sub>1</sub>	600	800	1200
b <sub>1</sub>	1550	2100	3100
C <sub>1</sub>	75	100	150
r <sub>3</sub>	100	150	200

Class 1W retroreflective white

Retroreflective red

Black

Class 1W retroreflective fluorescent yellow green

Class 1W retroreflective fluorescent orange (target board edge strip)

#### Notes

- 1. \* When times are to be expressed in whole hours the "00" minutes notation shall not be shown. See page 2 for set out details.
- 2. For South East Queensland overlay panel see page 3.



# SCHOOL ZONE "SPEED LIMIT SIGN"

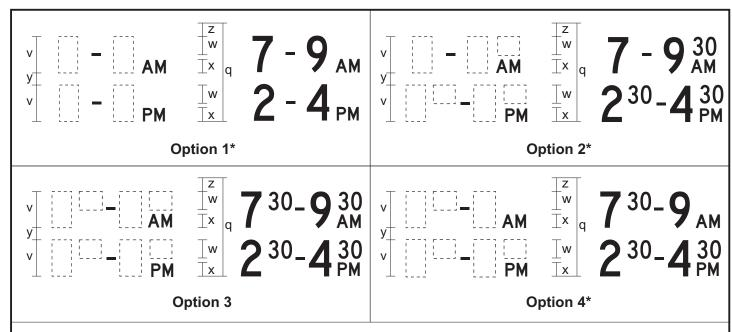
Department of Transport and Main Roads Infrastructure Management & Delivery Division

Designed RH 04/03 Checked KB 08/03 Scale Not to Scale PRINCIPAL ENGINEER

(Traffic Engineering)

APPROVED AS OFFICIAL TRAFFIC SIGN

9/06/16 Date R4-Q01\_1



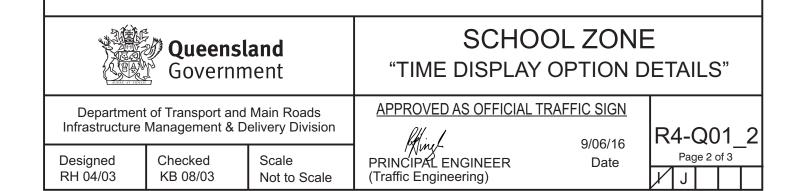
#### TYPICAL SCHOOL TIME SETOUT OPTIONS

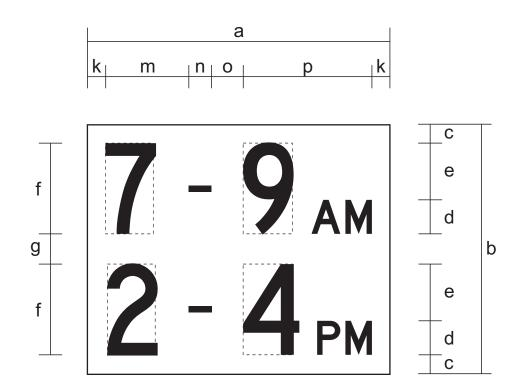
#### **Colour Legend**

Black (legend)

#### **Notes**

- 1. \* When times are to be expressed in whole hours the "00" minutes notation shall not be shown.
- 2. For South East Queensland overlay panel see page 3.
- 3. For dimensions refer to table on Page 1.





	Α	В	С
а	400	535	800
b	330	440	660
С	25	33	50
d	45D	60D	90D
е	75	100	150
f	120C	160C	240C
g	40	54	80
k	24	33	48
m	110	147	220
n	30	40	60
0	42	56	84
р	170	226	340

- Class 1W retroreflective white (background)
- Black (legend)

#### Notes

- 1. This overlay is to be used for all school zone speed limit signs in South East Queensland.
- 2. For school time layouts in other regions refer to page 2.



Department of Transport and Main Roads Infrastructure Management & Delivery Division

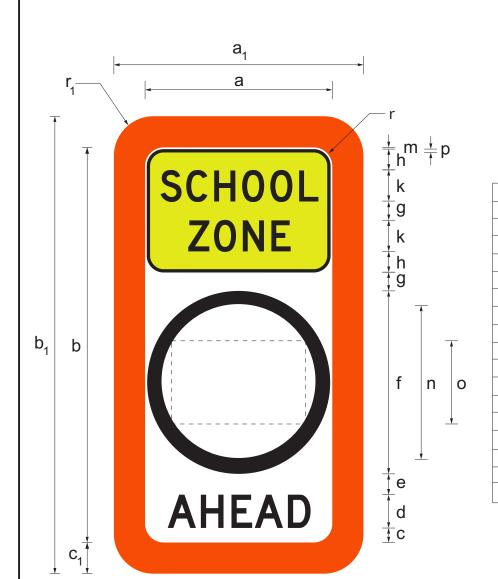
Designed RH 04/03

Checked KB 08/03 Scale Not to Scale SCHOOL ZONE
"TIME OVERLAY PANEL FOR SOUTH EAST QUEENSLAND"

APPROVED AS OFFICIAL TRAFFIC SIGN

PRINCIPAL ENGINEER (Traffic Engineering)

9/06/16 Date R4-Q01\_3
Page 3 of 3



Α	В	С
450	600	900
950	1250	1900
35	45	70
80D	105D	160D
50	66	100
440	585	880
45	60	90
50	66	100
75D	100D	150D
4	6	8
370	492	740
200D	260D	400D
8	12	16
40	50	75
600	800	1200
1100	1450	2200
75	100	150
75	100	150
	450 950 35 80D 50 440 45 50 75D 4 370 200D 8 40 600 1100 75	450 600 950 1250 35 45 80D 105D 50 66 440 585 45 60 50 66 75D 100D 4 6 370 492 200D 260D 8 12 40 50 600 800 1100 1450 75 100

Class 1W retroreflective white

Black

Class 1W retroreflective fluorescent yellow green

Class 1W retroreflective fluorescent orange (target board edge strip)



## SCHOOL ZONE AHEAD "SPEED LIMIT SIGN"

Department of Transport and Main Roads Infrastructure Management & Delivery Division

Designed RH 08/04

Checked DJ 08/06

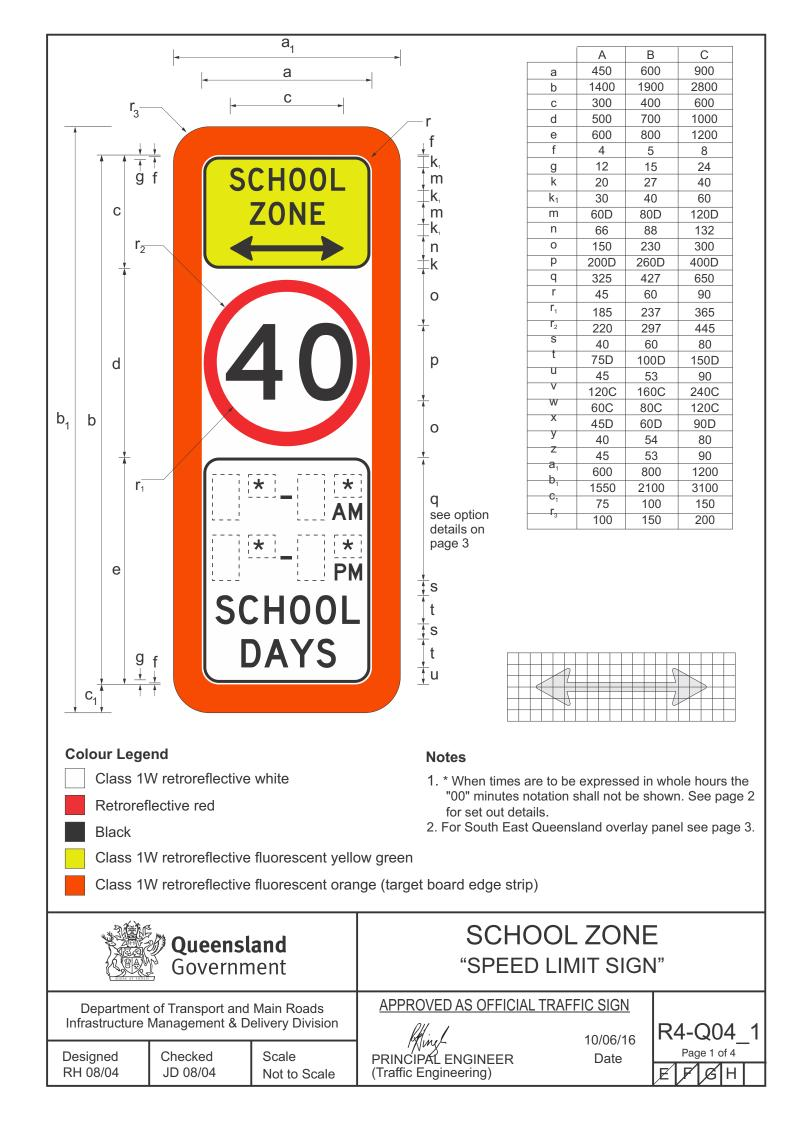
Scale Not to Scale PRINCIPAL ENGINEER

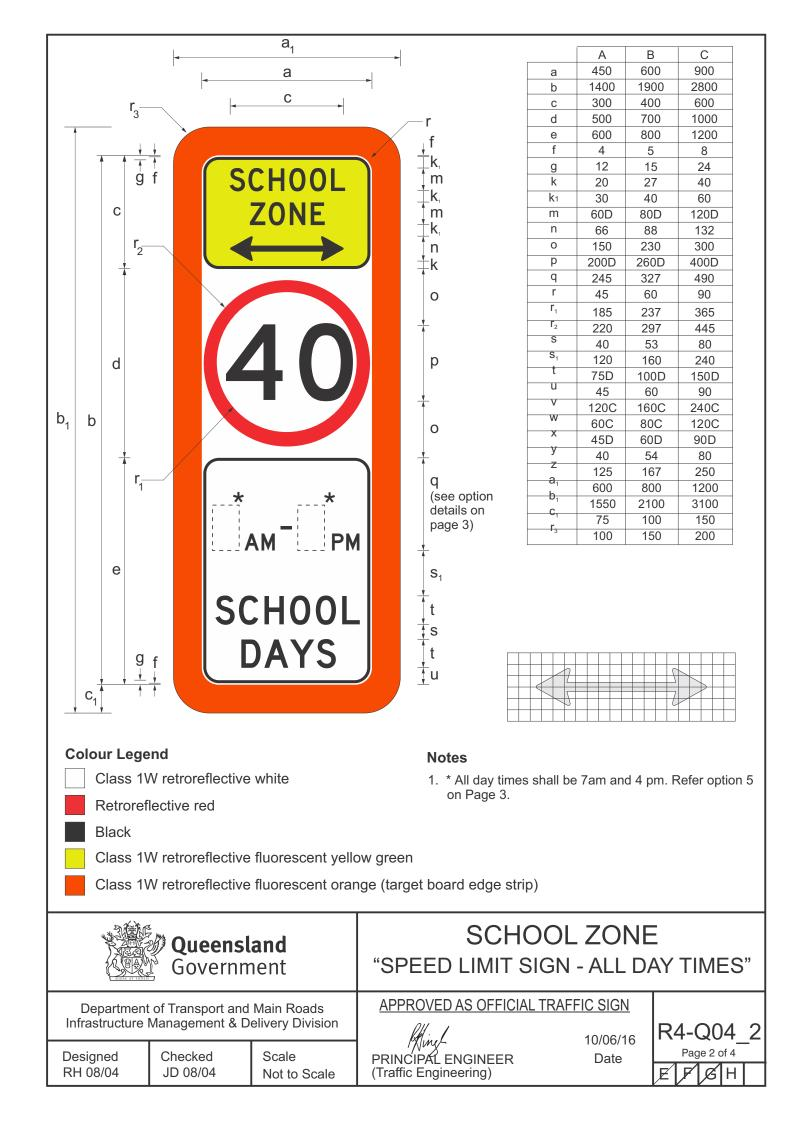
(Traffic Engineering)

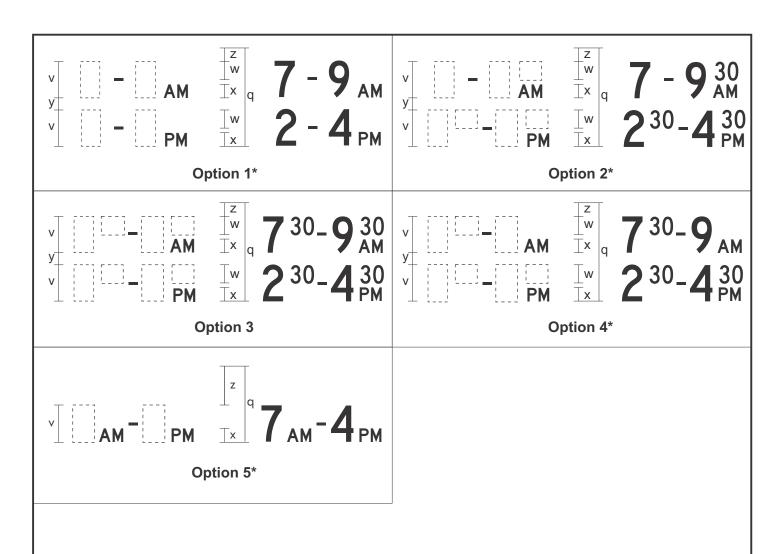
APPROVED AS OFFICIAL TRAFFIC SIGN

10/06/16 Date

R4-Q03







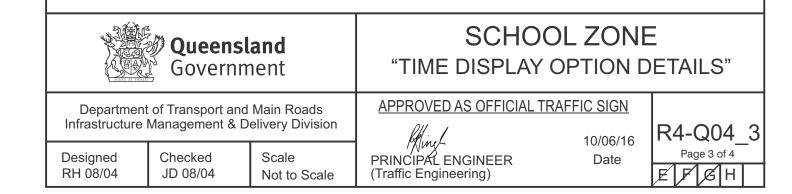
#### TYPICAL SCHOOL TIME SETOUT OPTIONS

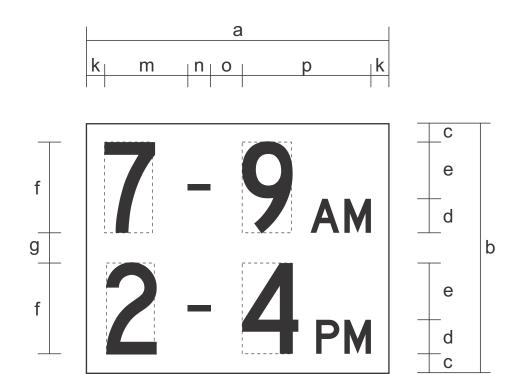
#### **Colour Legend**

Black (legend)

#### Notes

- 1. \* When times are to be expressed in whole hours the "00" minutes notation shall not be shown.
- 2. For South East Queensland overlay panel see page 3.
- 3. For dimensions refer to table on Page 1.





	Α	В	С
а	400	535	800
b	330	440	660
С	25	33	50
d	45D	60D	90D
е	75	100	150
f	120C	160C	240C
g	40	54	80
k	24	33	48
m	110	147	220
n	30	40	60
0	42	56	84
р	170	226	340

- Class 1W retroreflective white (background)
- Black (legend)

#### Notes

- 1. This overlay is to be used for all school zone speed limit signs in South East Queensland.
- 2. For school time layouts in other regions refer to page 2.



Department of Transport and Main Roads Infrastructure Management & Delivery Division

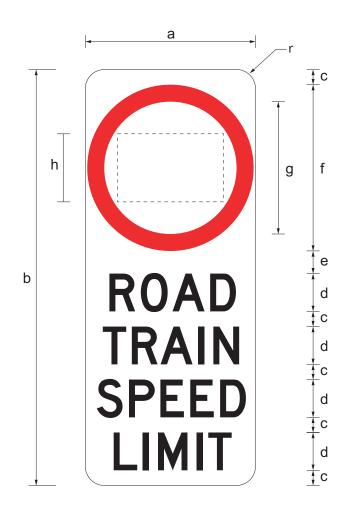
Designed RH 08/04

Checked JD 08/04 Scale Not to Scale

# SCHOOL ZONE "TIME OVERLAY PANEL FOR SOUTH EAST QUEENSLAND"

APPROVED AS OFFICIAL TRAFFIC SIGN

PRINCIPAL ENGINEER (Traffic Engineering) 10/06/16 Date R4-Q01\_4 Page 4 of 4



	а	b	С	d	е	f	g	h	r
R4-Q05A	450	1100	40	100D	60	440	350	180D	50
R4-Q05B	600	1500	60	135D	80	580	460	240D	50
R4-Q05C	900	2200	80	200D	120	880	700	360D	100
R4-Q05D	1200	3000	120	270D	160	1160	920	480D	100

- 1. This sign is used at the commencement of a road train speed limit. Speed limit is terminated with R4-Q06.
- 2. Insert appropriate number for speed limit.

#### Colour Legend

Black (legend)

Retroreflective red (annulus)

Retroreflective white (background)



REGULATORY SIGN "ROAD TRAIN SPEED LIMIT"

Department of Transport and Main Roads Infrastructure Management & Delivery Division

> PRINCIPAL ENGINEER (Traffic Engineering)

APPROVED AS OFFICIAL TRAFFIC SIGN

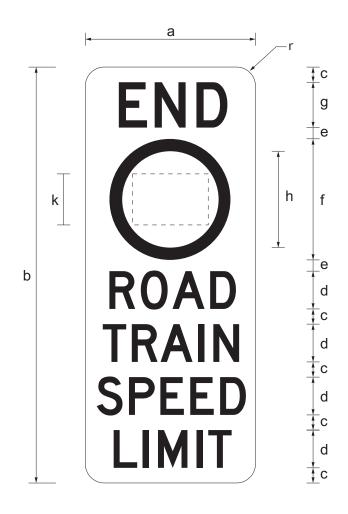
10/06/16

R4-Q05

Designed RH 03/06

Checked JD 08/04 Scale Not to Scale Date

K B C



	а	b	С	d	е	f	g	h	k	r
TC1485A	450	1100	40	100D	30	320	120D	255	135D	50
TC1485B	600	1500	60	135D	37	426	160D	340	180D	50
TC1485C	900	2200	80	200D	60	640	240D	510	270D	100
TC1485D	1200	3000	120	270D	74	852	320D	680	360D	100

- 1. This sign is used to terminate a road train speed limit (refer R4-Q05 for commencement sign).
- 2. Insert appropriate number for speed limit.

#### **Colour Legend**

Black (legend and annulus)

Retroreflective white (background)



### **REGULATORY SIGN** "END ROAD TRAIN SPEED LIMIT"

Department of Transport and Main Roads Infrastructure Management & Delivery Division

> PRINCIPAL ENGINEER (Traffic Engineering)

APPROVED AS OFFICIAL TRAFFIC SIGN

14/06/16

R4-Q06

Designed RH 08/04 Checked JD 08/04

Scale Not to Scale Date



	а	b	С	d	е	f	r
Α	450	300	5	15	60	60D	25
В	600	400	5	15	80	80D	25

Black (legend and annulus)

Retroreflective white (background)



## SUPPLEMENTARY PLATE "HOSPITAL ZONE"

APPROVED AS OFFICIAL TRAFFIC SIGN

Department of Transport and Main Roads Infrastructure Management & Delivery Division

> PRINCIPAL ENGINEER (Traffic Engineering)

15/06/16

R4-Q07

Designed RH 09/04 Checked JD 09/04

Scale Not to Scale Date



	а	a <sub>1</sub>	b	b <sub>1</sub>	С	d	е	f	g	h	r	r <sub>1</sub>
SIZE A	450	600	900	1050	45	75C	50	440	350	180D	50	125
SIZE B	600	800	1200	1400	60	100C	67	586	467	240D	75	175
SIZE C	900	1200	1800	2100	90	150C	100	880	700	360D	100	250
SIZE D	1200	1600	2400	2800	120	200C	134	1172	934	480D	150	350

Retroreflective white

Retroreflective red

Retroreflective orange

Black

#### Notes

- This sign may be used in advance of a bridge that requires speed limiting due to damage that exist on the bridge. For guidance for use, refer to the Manual of Uniform Traffic Control (MUTCD) Part 4: Speed Controls Supplement Part 4 - "Speed Limits at Bridges".
- 2. \* Insert appropriate speed limit e.g. 80.
- 3. Refer to page 2 for sign set out details.

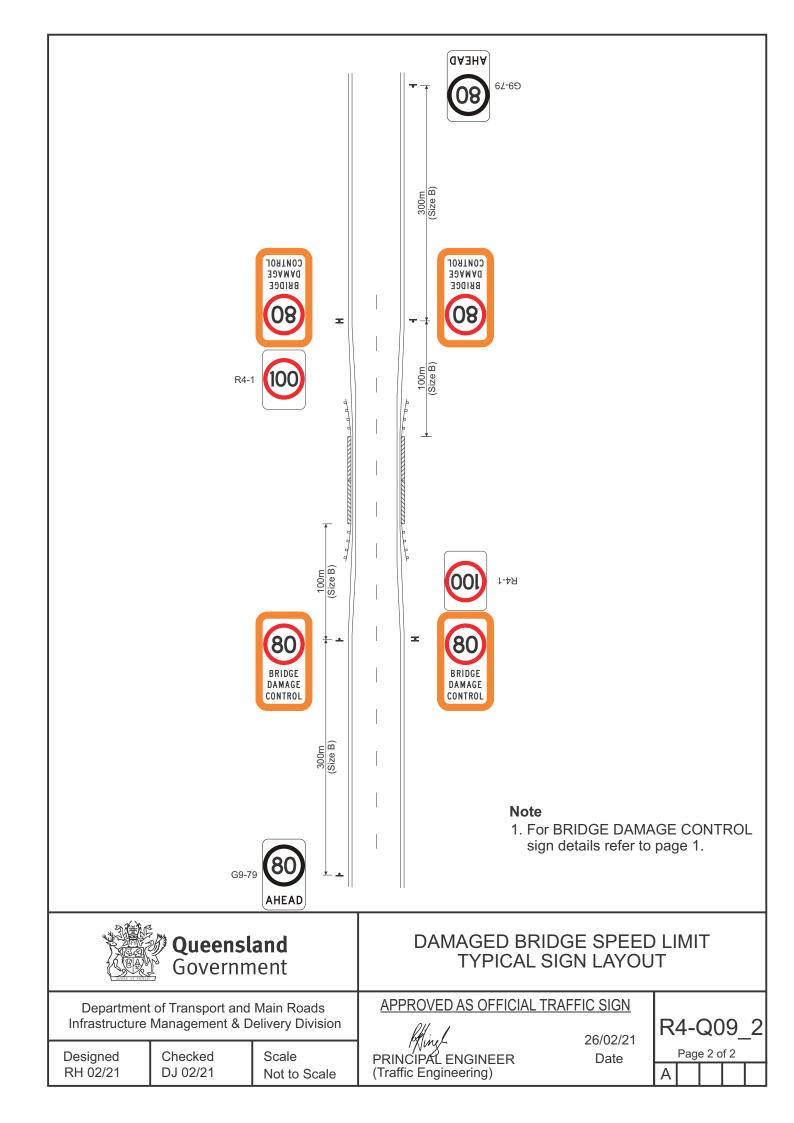


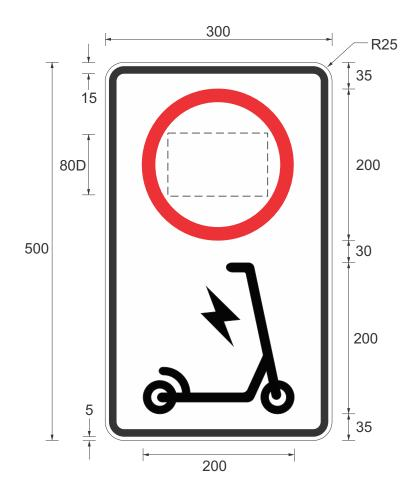
REGULATORY SIGN
SPEED LIMIT
"BRIDGE DAMAGE CONTROL"

Department of Transport and Main Roads Infrastructure Management & Delivery Division

Designed RH 02/21 Checked DJ 02/21 Scale Not to Scale APPROVED AS OFFICIAL TRAFFIC SIGN

PRINCIPAL ENGINEER (Traffic Engineering) 26/02/21 Date R4-Q09\_1





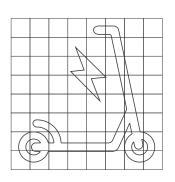
Note: Maximum speed limited to 25km/h.

#### **Colour Legend**



Retroreflective red

Retroreflective white





Example



Department of Transport and Main Roads Infrastructure Management & Delivery Division

Designed RH 09/22

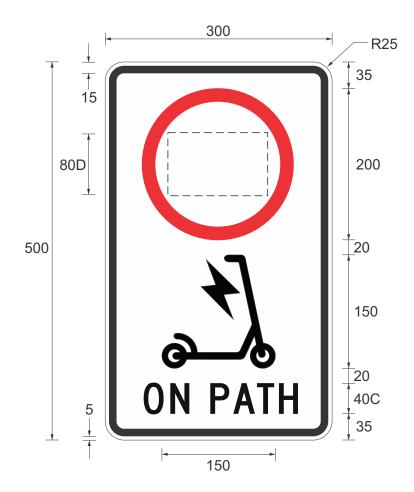
Checked JP 09/22 Scale Not to Scale

# REGULATORY SIGN MAXIMUM SPEED FOR PERSONAL MOBILITY DEVICES

APPROVED AS OFFICIAL TRAFFIC SIGN

PRINCIPAL ENGINEER (Traffic Engineering) 16/09/22 Date R4-4-Q01

A



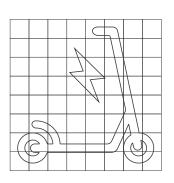
Note: Maximum speed limited to 25km/h.

#### **Colour Legend**



Retroreflective red

Retroreflective white





**Example** 



Department of Transport and Main Roads Infrastructure Management & Delivery Division

Designed RH 09/22

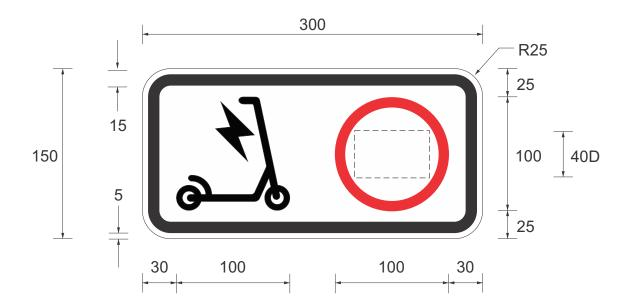
Checked JP 09/22 Scale Not to Scale REGULATORY SIGN
MAXIMUM SPEED FOR PERSONAL
MOBILITY DEVICES ON PATH

APPROVED AS OFFICIAL TRAFFIC SIGN

PRINCIPAL ENGINEER (Traffic Engineering)

16/09/22 Date R4-4-Q02

A



Note: Maximum speed limited to 25km/h.

#### **Colour Legend**

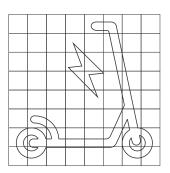


Black



Retroreflective red

Retroreflective white





Example use



Department of Transport and Main Roads Infrastructure Management & Delivery Division

Designed RH 09/22 Checked JP 09/22

Scale Not to Scale

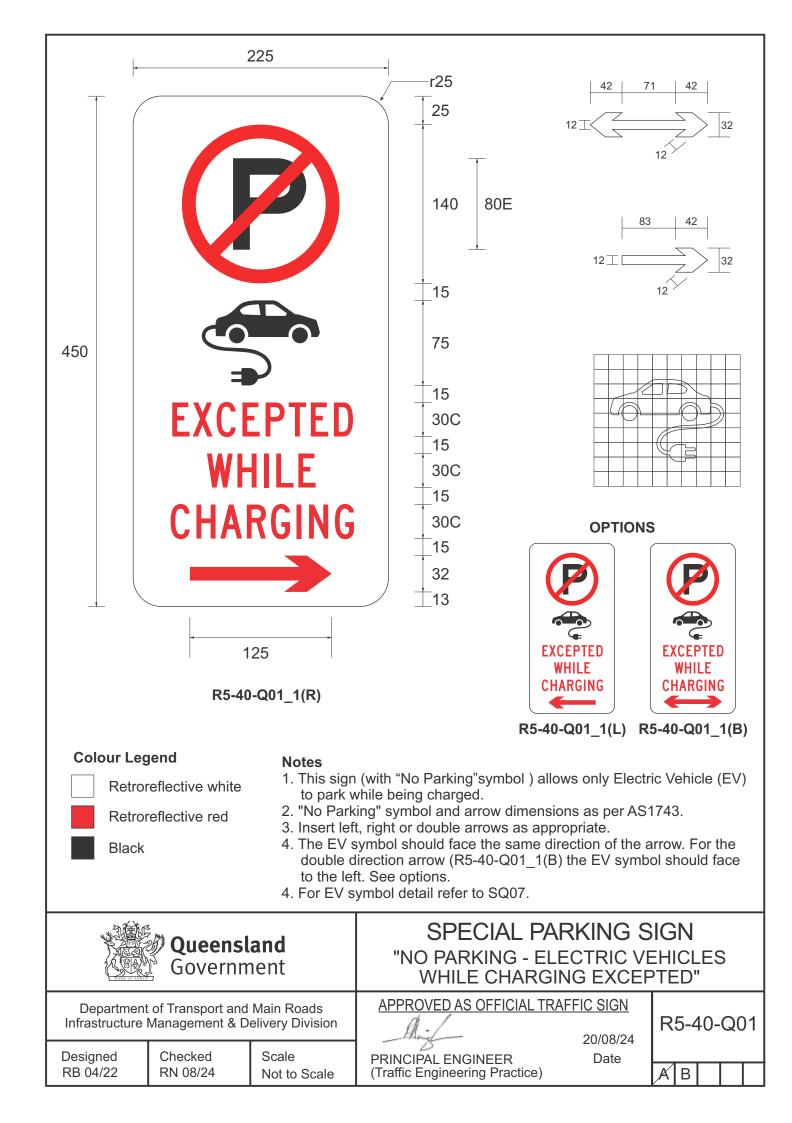
### SUPPLEMENTARY PLATE MAXIMUM SPEED FOR PERSONAL MOBILITY DEVICES

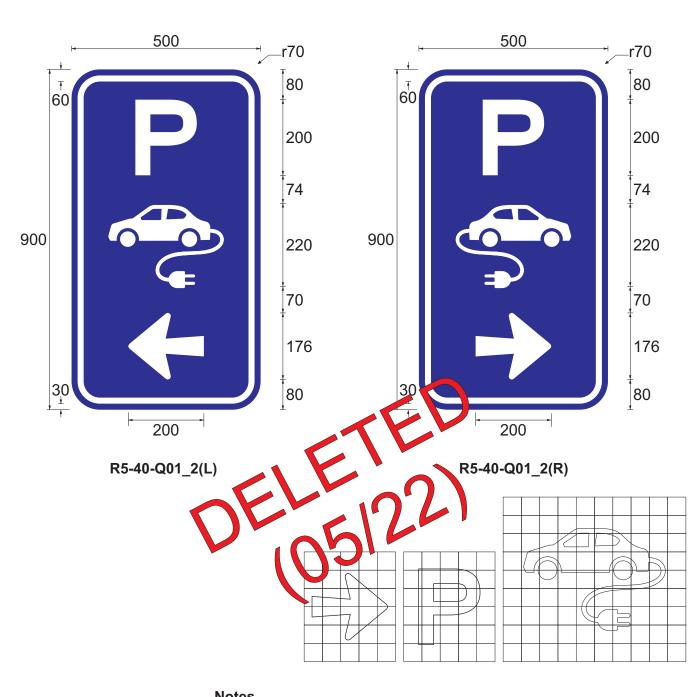
APPROVED AS OFFICIAL TRAFFIC SIGN

PRINCIPAL ENGINEER (Traffic Engineering)

16/09/22 Date

R4-4-Q03

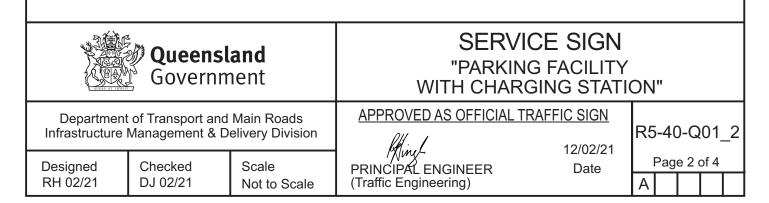


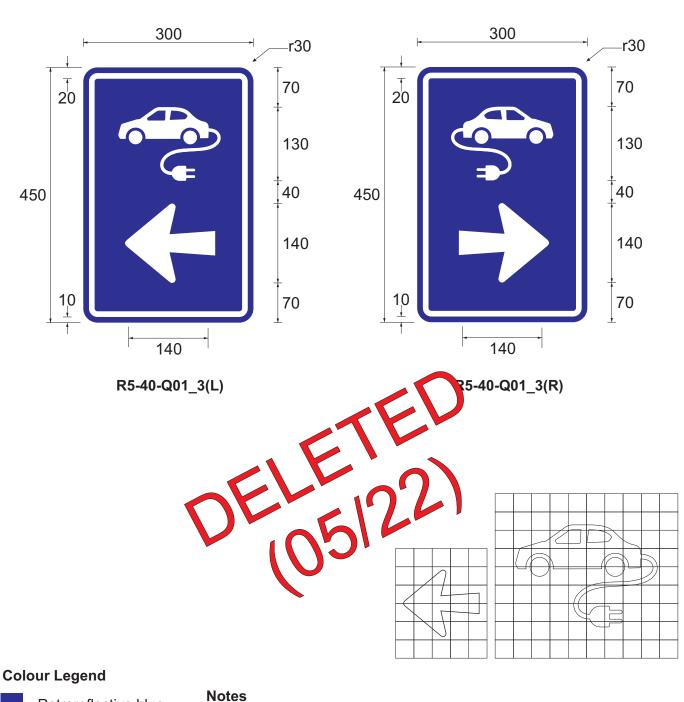


Retroreflective blue

Retroreflective white

- 1. This service sign may be used to direct motorists to a general car park that has Electric Vehicles (EV) recharge parking bays.
- 2. Further guide signs may be erected within the car park to direct motorists to the EV bays if it is not obvious where they are situated.
- 3. EV symbol should be oriented to the same direction as the arrow.
- 4. For EV symbol detail refer to SQ07.

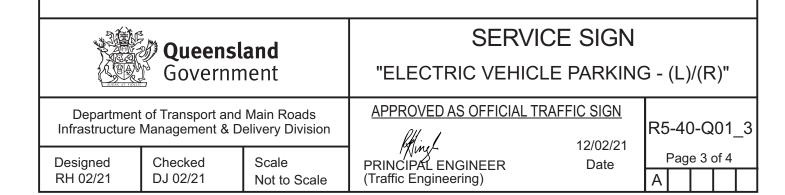


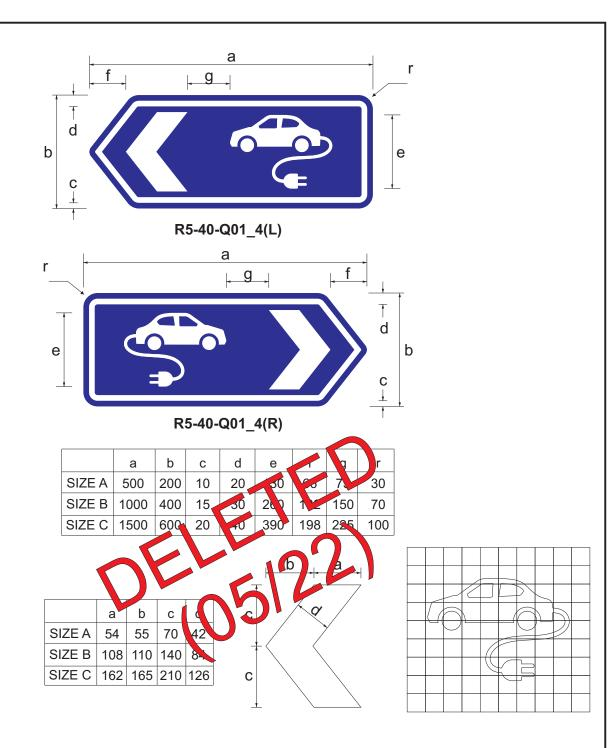


Retroreflective blue

Retroreflective white

- 1. This sign may be erected within a general car park which has Electric Vehicle (EV) recharge bays, to direct motorists to the EV bays if it is not obvious where they are situated.
- 2. EV symbol should be oriented to the same direction as the arrow.
- 3. For EV symbol detail refer to SQ07.





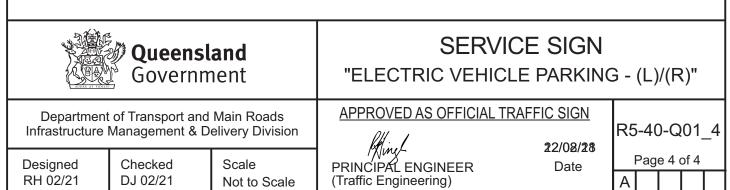


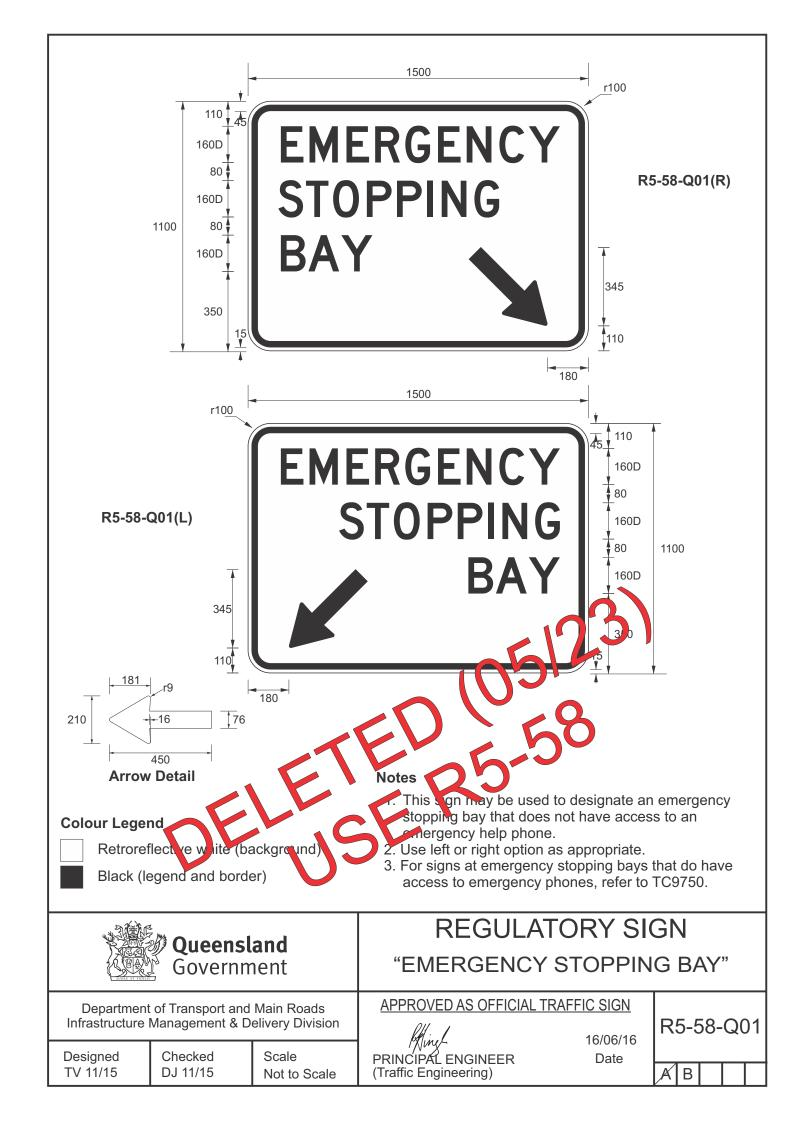
Retroreflective blue

Retroreflective white

#### **Notes**

- 1. This sign (size A and B) may be used for speed limits less than 80 km/h.
- 2. The larger C size sign may be installed on high speed roads to direct motorists into a general car park with Electric Vehicles recharge parking bays.
- 3. EV symbol should be oriented to the same direction as the chevron.
- 4. For EV symbol detail refer to SQ07.







Retroreflective white



Black

#### Notes:

- 1. This sign shall only be installed with R5-63.
- 2. This sign is only to be used at Heavy Vehicle Decoupling Bay as part of Toowoomba Second Range Crossing project.
- 3. In version B of the sign 'ROAD TRAINS ONLY' text colour has been changed to green in accordance with Clause 3.3.4 (a) (i) of AS1742.11.



REGULATORY SIGN
"PARKING AREA - ROAD TRAINS ONLY"

Department of Transport and Main Roads
Infrastructure Management & Delivery Division

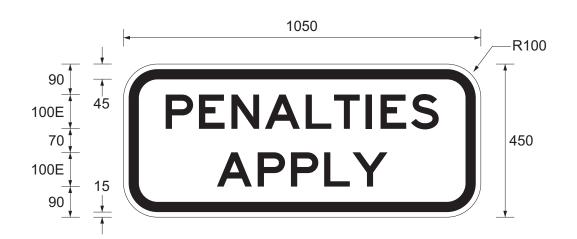
Designed RH 8/19 Checked DJ 9/19 Scale Not to Scale Minel

APPROVED AS OFFICIAL TRAFFIC SIGN

PRINCIPAL ENGINEER (Traffic Engineering) 17/09/19 Date R5-61-Q01\_1

Page 1 of 2

A B



**Note:** This sign is to be installed under R5-61-Q01\_1.

#### **Colour Legend**

Retroreflective white





## SUPPLEMENTARY PLATE "PENALTIES APPLY"

Department of Transport and Main Roads Infrastructure Management & Delivery Division

Designed RH 8/19

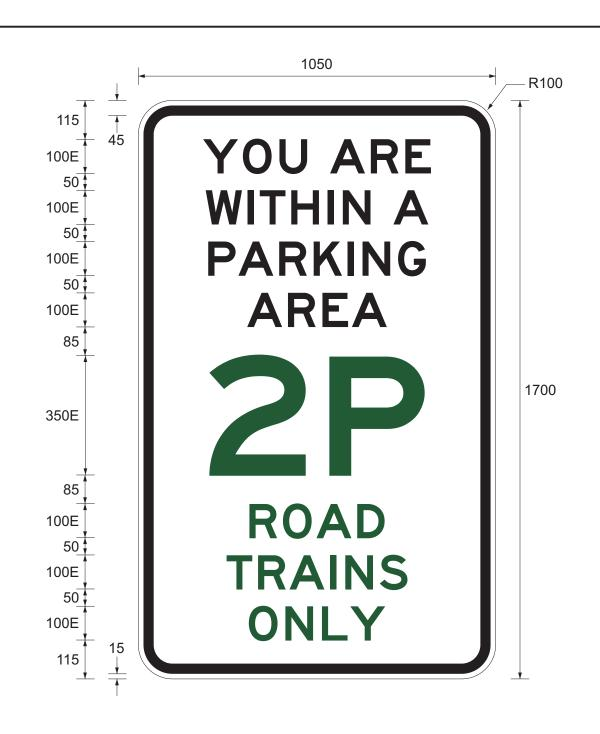
Checked DC 8/19 Scale Not to Scale PRINCIPAL ENGINEER (Traffic Engineering)

APPROVED AS OFFICIAL TRAFFIC SIGN

17/09/19 Date R5-61-Q01\_2

Page 2 of 2

4 B | |



Retroreflective white



Black

#### Notes:

- 1. This sign shall only be installed with R5-61-Q01.
- 2. This sign is only to be used at Heavy Vehicle Decoupling Bay as part of Toowoomba Second Range Crossing project.
- 3. In version B of the sign 'ROAD TRAINS ONLY' text colour has been changed to green in accordance with Clause 3.3.4 (a) (i) of AS1742.11.



Department of Transport and Main Roads
Infrastructure Management & Delivery Division

Designed RH 8/19

Checked DJ 9/19 Scale Not to Scale

### **REGULATORY SIGN**

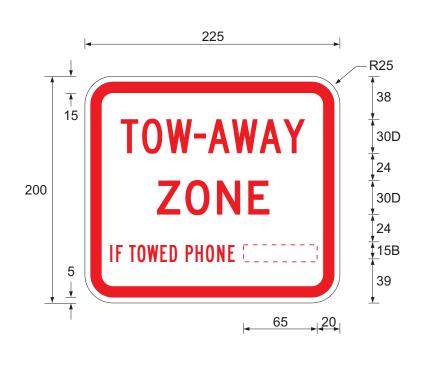
"YOU ARE WITHIN A PARKING AREA ROAD TRAINS ONLY"

APPROVED AS OFFICIAL TRAFFIC SIGN

PRINCIPAL ENGINEER (Traffic Engineering)

30/09/19 Date R5-62-Q01

A B



POLICE or Phone Number

#### **Colour Legend**

Retroreflective white (background)

Retroreflective red (legend and border)

sland nment

# REGULATORY SIGN "TOW-AWAY ZONE"

Department of Transport and Main Roads Infrastructure Management & Delivery Division

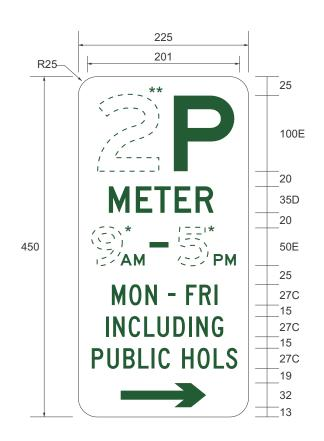
Designed Checked RH 8/95 JD 8/95

ed Scale Not to Scale PRINCIPAL ENGINEER (Traffic Engineering)

APPROVED AS OFFICIAL TRAFFIC SIGN

15/06/16 Date R5-Q01

K B C





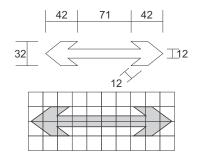
#### Example use

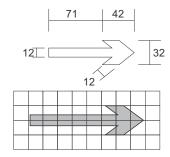
#### Colour Legend

Retroreflective white

Ret

Retroreflective green





#### **Arrow details**

#### Notes

- This sign may be used at locations where parking restrictions are required to be applied during public holidays.
- 2 \* Insert appropriate times as required.

APPROVED AS OFFICIAL TRAFFIC SIGN

- 3. Insert appropriate hours. e.g. 2 and centre vertically.
- 4. Arrow may be left, right or both ways as appropriate.
- 5. For exceptions supplementary plate, refer to page 2.



### SPECIAL PARKING SIGN "WEEKDAY PUBLIC HOLIDAYS"

Department of Transport and Main Roads Infrastructure Management & Delivery Division

Designed TV 12/16 Checked LM 12/16 Scale
Not to Scale

PRINCIPAL ENGINEER (Traffic Engineering) 08/12/16 Date R5-Q06\_1





Retroreflective white

Retroreflective green

1. These supplementary sign options may be used with special parking signs that restrict parking on public holidays.



### SPECIAL PARKING SIGN

**EXCEPTIONS SUPPLEMENTARY PLATE** 

APPROVED AS OFFICIAL TRAFFIC SIGN

Department of Transport and Main Roads

Infrastructure Management & Delivery Division

Designed TV 12/16 Checked LM 12/16

Scale Not to Scale PRINCIPAL ENGINEER (Traffic Engineering)

08/12/16 Date

R5-Q06 2 Page 2 of 2





Retroreflective white



Retroreflective green

1. These supplementary sign options may be used with special parking signs that restrict parking on public holidays.



### SPECIAL PARKING SIGN

**EXCEPTIONS SUPPLEMENTARY PLATE** 

APPROVED AS OFFICIAL TRAFFIC SIGN

Department of Transport and Main Roads Infrastructure Management & Delivery Division

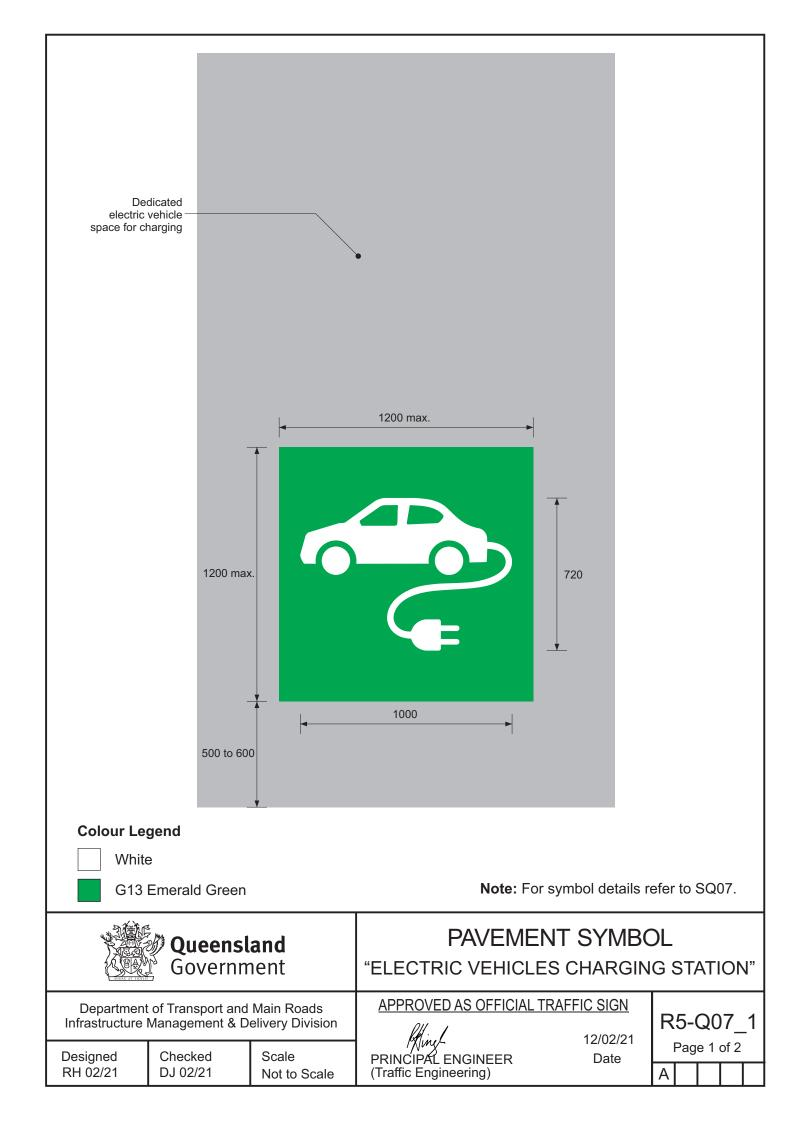
Designed TV 12/16 Checked LM 12/16

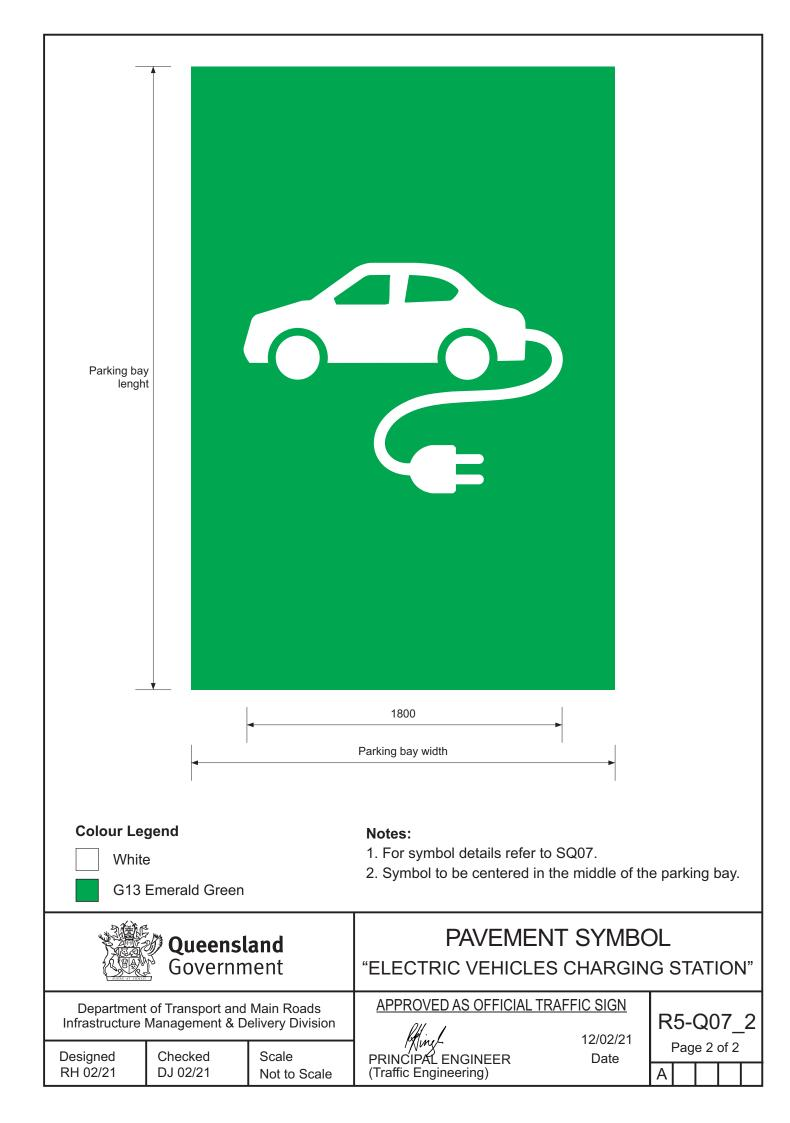
Scale Not to Scale PRINCIPAL ENGINEER (Traffic Engineering)

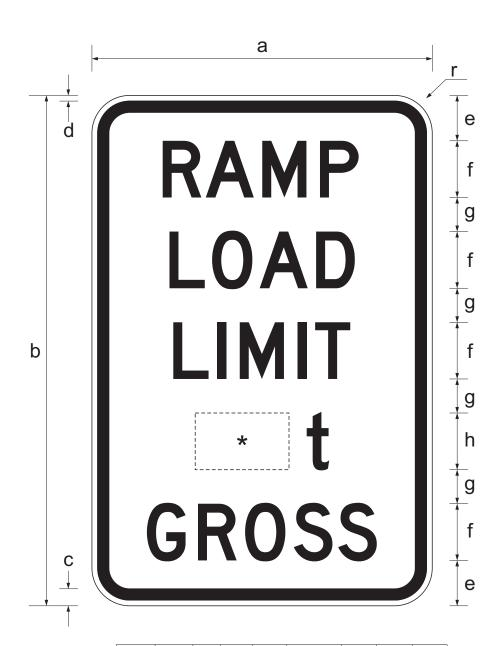
08/12/16 Date

R5-Q06 2

Page 2 of 2







	а	b	С	d	е	f	g	h	r
R6-3-Q01A	600	900	30	10	80	100DM	60	100E / 100E(lc)	50
R6-3-Q01B	900	1350	45	15	120	150DM	90	150E / 150E(lc)	100

Retroreflective white



Black

#### **Notes**

- 1. This sign may be used to show the gross load limit of a road on/off ramp.
- 2. For a bridge gross load limit sign, refer to standard sign R6-3.
- 3. \*Insert appropriate gross load limit.



REGULATORY SIGN
"RAMP LOAD LIMIT ...t GROSS"

Department of Transport and Main Roads Infrastructure Management & Delivery Division

Designed TV 7/14

Checked DJ 7/14 Scale
Not to Scale

APPROVED AS OFFICIAL TRAFFIC SIGN

PRINCIPAL ENGINEER (Traffic Engineering)

11/07/16 Date R6-3-Q01



Retroreflective white



Black

#### Notes:

- 1. This multi-message sign has been developed to fit across the two (600x600) panels of a multi message frame.
- 2. It may be used in lieu of R6-6 in accordance with Clause 3.5.4(d) in the MUTCD Part 3.

APPROVED AS OFFICIAL TRAFFIC SIGN

3. This sign should be located at the point where drivers are required to stop in response to a red signal on a set of portable or temporary traffic signals. A driver must be able to see the signals from this location in order to respond to a change to green. Suggested location is 6 m in front of the signals.

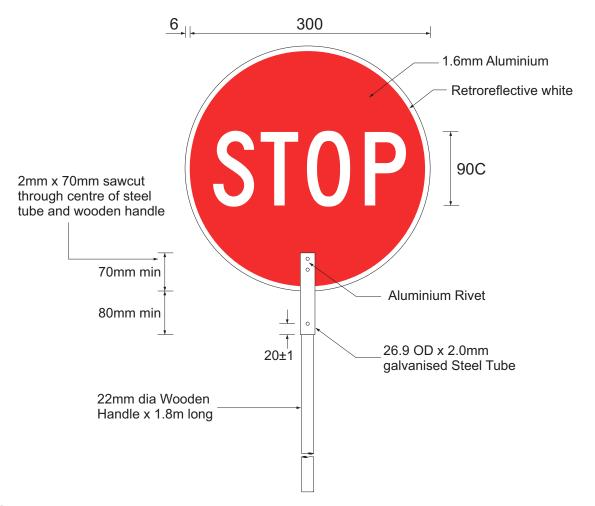


MULTI MESSAGE SIGN PLATE "STOP HERE ON RED SIGNAL"

Department of Transport and Main Roads Infrastructure Management & Delivery Division

Designed RH 06/17 Checked DJ 05/20

Scale Not to Scale PRINCIPAL ENGINEER (Traffic Engineering) 14/05/20 Date R6-6-Q01



- 1. Wooden handle to extend to top of steel tube.
- 2. The other side of sign on STOP/SLOW banner shall display the word "SLOW" in 85C font on retroreflective yellow background and black border (see example).
- 3. Tube, handle and rivets to be smooth and free of sharp edges.
- 4. This sign is only used in accordance with the Transport Operations (Road Use Management) Regulations. Drivers are required to stop their vehicle when indicated by the R6-8-Q01 sign. The sign has a diameter of 300 mm. Vehicle mounted flashing magenta coloured lights may be displayed in conjunction with this sign to assist in attracting the driver's attention.

#### **Colour Legend**



Retroreflective red



Retroreflective white



EXAMPLE SLOW HAND BANNER



# REGULATORY SIGN "STOP/SLOW HAND BANNER"

Department of Transport and Main Roads Infrastructure Management & Delivery Division

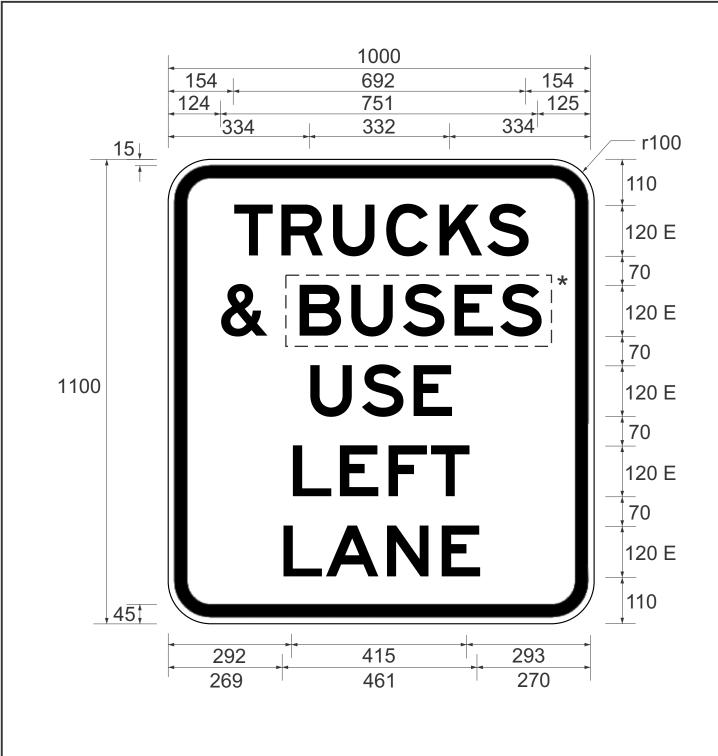
Designed Checked TV 11/16 DJ 03/19

ecked Scale
03/19 Not to Scale

PRINCIPAL ENGINEER (Traffic Engineering)

APPROVED AS OFFICIAL TRAFFIC SIGN

04/03/19 Date R6-8-Q01





Retroreflective white



Black

#### Notes:

- 1. This sign to be installed as required on roads with speed limit ≤80km/h.
- 2. Use the 'END' (R7-4) Supplementary plate below this sign where this instruction no longer applies.
- 3. \*Insert appropriate vehicle.



REGULATORY SIGN
"TRUCKS & BUSES USE LEFT LANE"

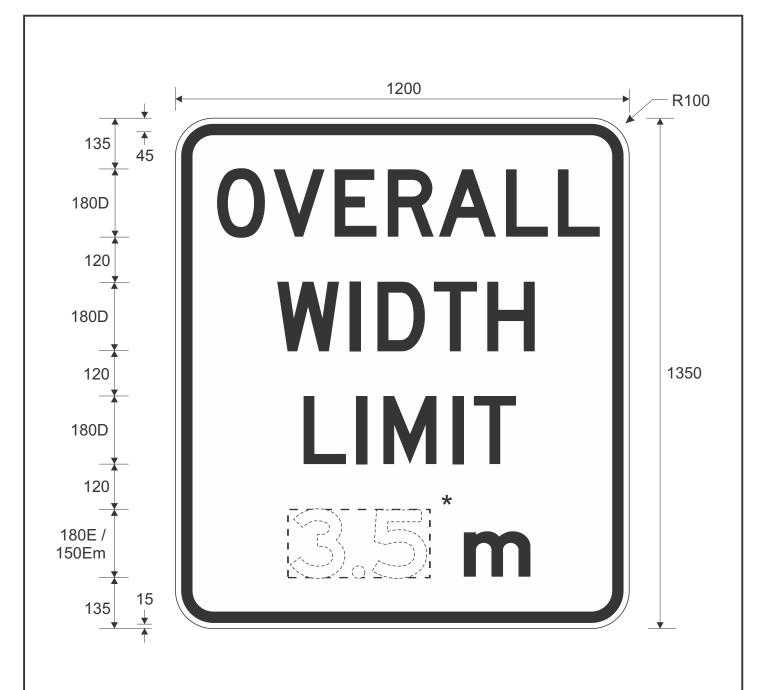
Department of Transport and Main Roads Infrastructure Management & Delivery Division

Designed RB 5/22 Checked DJ 04/23 Scale Not to Scale APPROVED AS OFFICIAL TRAFFIC SIGN

PRINCIPAL ENGINEER (Traffic Engineering Practice) 20/04/23

Date

R6-28-Q01



Retroreflective white



Black

#### Notes:

- 1. This sign shall be used to indicate the maximum permissible overall width in metres of a vehicle (including any vehicle load), on a section of road.
- 2. This sign to be erected at the start of a section of road where the restriction will apply.
- 3. Detour signs shall be erected at an appropriate intersection in advance of the section to divert overwidth vehicles.

TRAFFIC INSTRUCTION SIGN

4. \* Insert appropriate width in metres, e.g. 3.5.



OVERALL WIDTH LIMIT ...m

Department of Transport and Main Roads

APPROVED AS OFFICIAL TRAFFIC SIGN

Infrastructure Management & Delivery Division


Designed RH 12/22

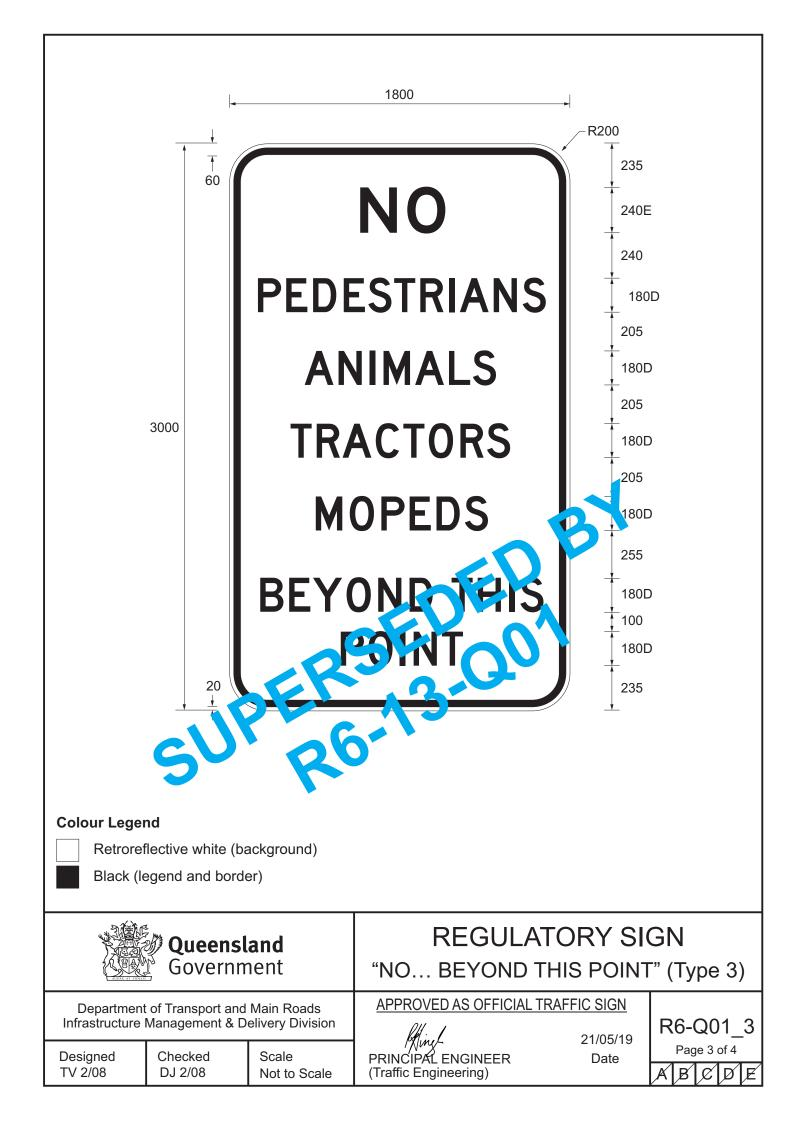
Checked JP 12/22

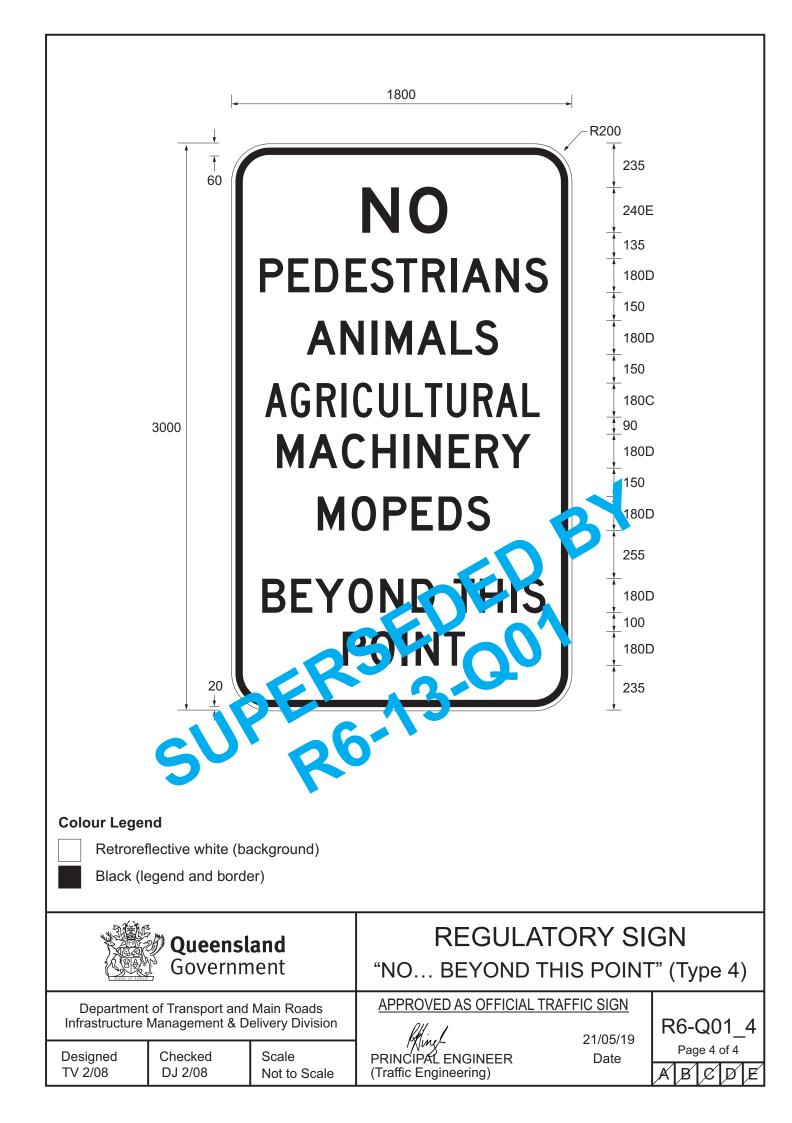
Scale Not to Scale PRINCIPAL ENGINEER (Traffic Engineering Practice) 9/12/22 Date


<sub>2/22</sub> R6-33-Q01

A











Retroreflective red

Designed

RH 3/96

Retroreflective white

#### Notes:

- 1. Wooden handle to extend to top of steel tube.
- 2. For other side of sign on STOP/SLOW banner, refer T7-1-Q01.
- 3. Tube, handle and rivets to be smooth and free of sharp edges.

APPROVED AS OFFICIAL TRAFFIC SIGN



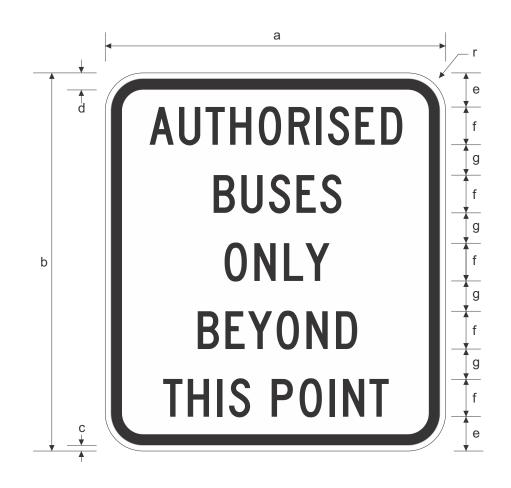
REGULATORY SIGN "STOP/SLOW HAND BANNER" (SMALL)

Department of Transport and Main Roads Infrastructure Management & Delivery Division

> Checked JD 3/96

Scale Not to Scale PRINCIPAL ENGINEER (Traffic Engineering) 16/06/16 Date R6-Q02

FEH



	а	b	С	d	е	f	g	r
SIZE A	600	700	10	30	65	70C	55	50
SIZE B	900	1000	15	45	90	100C	80	100
SIZE C	1200	1300	15	45	100	140C	100	100

Retroreflective white (background)

Black (legend and border)

1. For typical layout details for this sign see pages 2 and 3.



REGULATORY SIGN AUTHORISED BUSES ONLY BEYOND THIS POINT

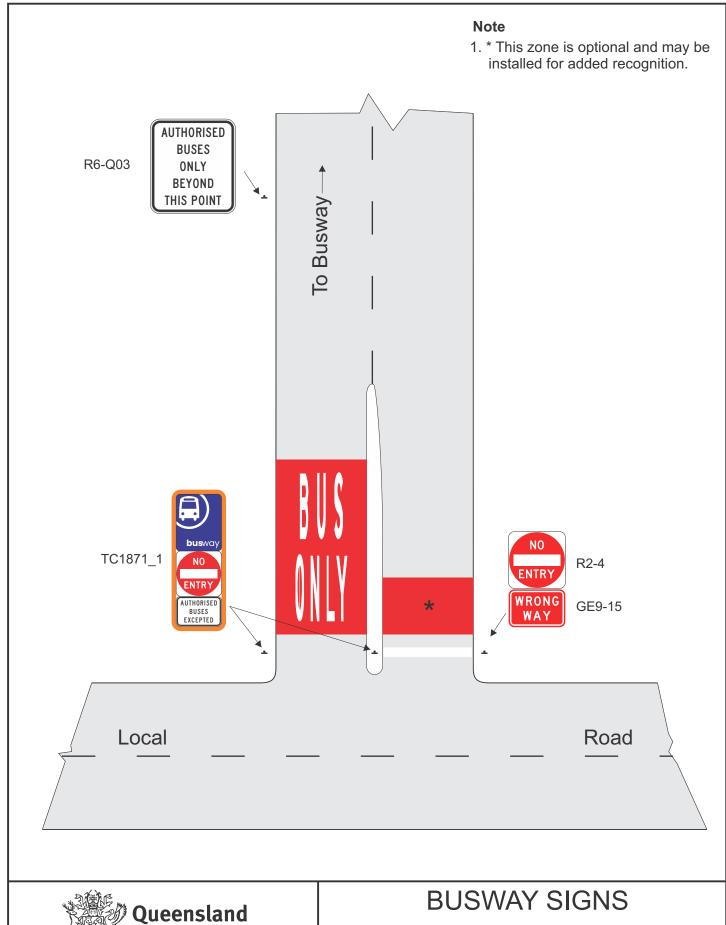
Department of Transport and Main Roads Infrastructure Management & Delivery Division

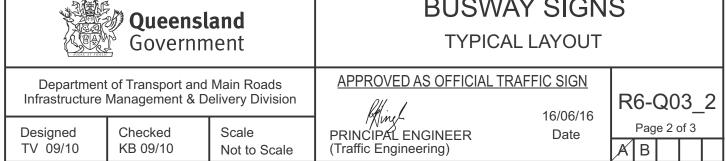
Designed TV 09/10

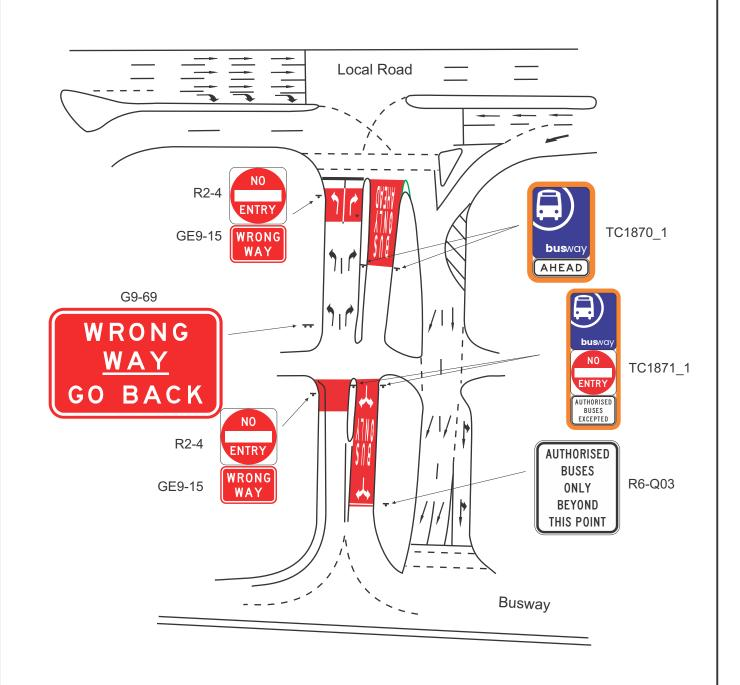
Checked KB 09/10 Scale Not to Scale PRINCIPAL ENGINEER (Traffic Engineering)

APPROVED AS OFFICIAL TRAFFIC SIGN

16/06/16 Date R6-Q03\_1 Page 1 of 3







#### Note

APPROVED AS OFFICIAL TRAFFIC SIGN

1. \* This zone is optional and may be installed for added recognition.

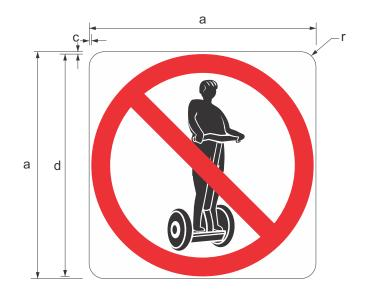


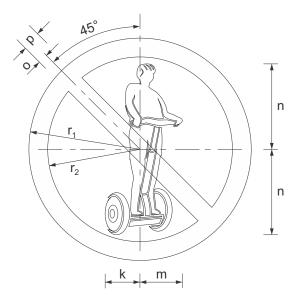
# BUSWAY SIGNS TYPICAL LAYOUT WITH ADVANCE WARNING

Department of Transport and Main Roads Infrastructure Management & Delivery Division

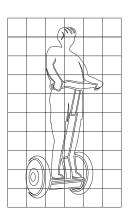
Designed TV 09/10

Checked KB 09/10 Scale Not to Scale PRINCIPAL ENGINEER (Traffic Engineering) 16/06/16 Date R6-Q03\_3 Page 3 of 3





	а	С	d	k	m	n	0	р	r	r,	r <sub>2</sub>
SIZE A	450	4	442	69	84	170	19	38	30	221	183
SIZE B	600	6	588	92	112	226	25	50	40	294	244





Black



Retroreflective red



Retroreflective white

#### Notes:

- 1. This sign is to be used to prohibit the use of personal motorised devices such as segways.
- 2. For sign option with description of the symbol refer R6-Q04 2.
- 3. For motorised scooter sign see R6-Q04 3.
- 4. Where a prohibited area for the PMD is to be defined, a supplementary plate may be installed above it. For supplementary plate details, refer to TC2360.

APPROVED AS OFFICIAL TRAFFIC SIGN



REGULATORY SIGN NO MOBILITY DEVICES (PMD)

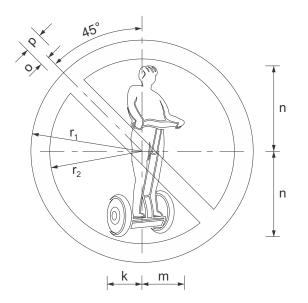
Department of Transport and Main Roads Infrastructure Management & Delivery Division

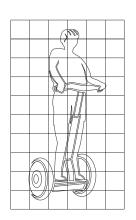
Designed TV 04/15

Checked DJ 09/22 Scale Not to Scale PRINCIPAL ENGINEER (Traffic Engineering) 12/09/22 Date R6-Q04\_1 Page 1 of 3

A B C D E 09/19 E 09/29







	а	b	С	d	е	f	g	h	k	m	n	0	р	r	r <sub>1</sub>	r <sub>2</sub>
SIZE A	450	825	4	442	25	60C	30	24	69	84	170	19	38	50	221	183
SIZE B	600	1100	6	588	34	80C	40	32	92	112	226	25	50	50	294	244



Black



Retroreflective red



Retroreflective white

#### Notes:

- 1. This sign is to be used to prohibit the use of personal motorised devices such as segways.
- 2. For symbol only option without description, refer R6-Q04 1.
- 3. For motorised scooter option see R6-Q04 3.
- 4. Where a prohibited area for the PMD is to be defined, a supplementary plate may be installed above it. For supplementary plate details, refer to TC2360.



Department of Transport and Main Roads Infrastructure Management & Delivery Division

Designed TV 07/13


Checked DJ 09/22 Scale Not to Scale

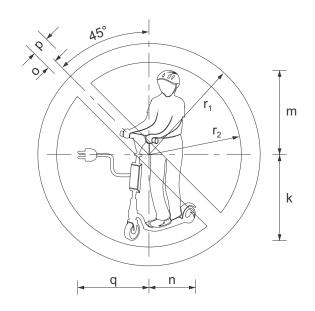
# REGULATORY SIGN PERSONAL MOBILITY DEVICES (PMD) PROHIBITED

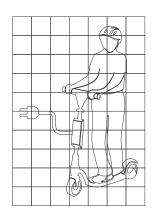
APPROVED AS OFFICIAL TRAFFIC SIGN

PRINCIPAL ENGINEER (Traffic Engineering) 12/09/22 Date R6-Q04\_2 Page 2 of 3

A B C D E







	а	b	С	d	е	f	g	h	k	m	n	q	0	р	r	r <sub>1</sub>	r <sub>2</sub>
SIZE A	450	825	4	442	25	60C	30	24	170	167	92	141	19	38	50	221	183
SIZE B	600	1100	6	588	34	80C	40	32	227	223	123	188	25	50	50	294	244



Black



Retroreflective red



Retroreflective white

#### Notes:

- 1. This sign is to be used to prohibit the use of personal motorised devices such as scooters.
- 2. For segway options see R6-Q04\_1 and R6-Q04\_2.
- 3. Where a prohibited area for the PMD is to be defined, a supplementary plate may be installed above it. For supplementary plate details, refer to TC2360.



Department of Transport and Main Roads Infrastructure Management & Delivery Division

Designed TV 06/19

Checked DJ 09/22 Scale Not to Scale

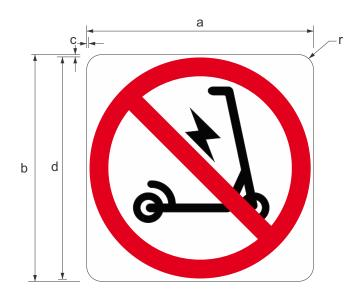
# REGULATORY SIGN PERSONAL MOBILITY DEVICES (PMD) PROHIBITED

APPROVED AS OFFICIAL TRAFFIC SIGN

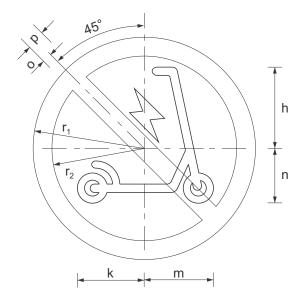
PRINCIPAL ENGINEER (Traffic Engineering) 12/09/22 Date R6-Q04\_3

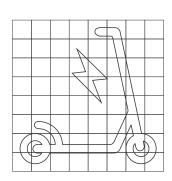
Page 3 of 3

A B C D E



	а	С	d	h	k	m	n	0	р	r	r <sub>1</sub>	r <sub>2</sub>
AA	300	3	294	108	88	92	72	13	26	25	147	122
Α	450	4	442	162	132	138	108	19	38	40	221	183
В	600	6	588	215	177	183	144	26	52	50	294	244







Retroreflective red

Retroreflective white

#### Notes:

- 1. This sign is to be used to prohibit the use of personal mobility devices such as e-scooters.
- 2. Where a prohibited area for the e-scooters is to be defined, a supplementary plate may be installed above it. For supplementary plate details, refer to TC2360.



## REGULATORY SIGN E-SCOOTERS PROHIBITED

APPROVED AS OFFICIAL TRAFFIC SIGN

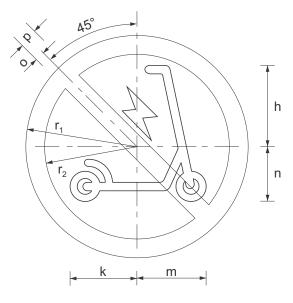
Department of Transport and Main Roads Infrastructure Management & Delivery Division

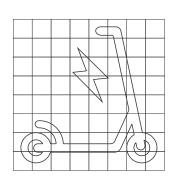
Designed RH 09/22 Checked JP 09/22

Scale Not to Scale PRINCIPAL ENGINEER (Traffic Engineering) 16/09/22 Date R6-Q05\_1 Page 1 of 2

A Page 1 of 2







		а	b	С	d	е	f	g	h	k	m	n	0	р	r	r <sub>1</sub>	r <sub>2</sub>
/	Ą	450	825	4	442	25	60C	30	24	132	138	108	19	38	40	221	183
I	В	600	1100	6	588	34	80C	40	32	177	183	144	26	52	50	294	244



Black



Retroreflective red

Retroreflective white

#### Notes:

- 1. This sign is to be used to prohibit the use of personal mobility devices such as e-scooters.
- 2. Where a prohibited area for the e-scooters is to be defined, a supplementary plate may be installed above it. For supplementary plate details, refer to TC2360.



REGULATORY SIGN
PERSONAL MOBILITY DEVICES
PROHIBITED

Department of Transport and Main Roads Infrastructure Management & Delivery Division

Designed RH 09/22

Checked JP 09/22 Scale Not to Scale Kling-

APPROVED AS OFFICIAL TRAFFIC SIGN

PRINCIPAL ENGINEER (Traffic Engineering)

16/09/22 Date R6-Q05\_2 Page 2 of 2

A Page 2 of 2



	а	b	С	d	е	f	g	h	r
SIZE A	450	300	5	15	55	75C	40	75E	25
SIZE B	600	400	10	30	75	100C	50	100E	50
SIZE C	900	600	10	30	110	150C	80	150E	50
SIZE D	1200	800	15	45	150	200C	100	200E	100

LEFT 2 LANES

R7-3-Q01L

**Example for** left lanes restriction

#### **Colour Legend**

Retroreflective white



Black

#### Notes:

1. This sign to be mounted at locations where restrictions apply to the two right (left) lanes of a carriageway. It should be installed, (a) between G9-87 and R7-2 in advance of the restrictions, (b) below a R6-10 for the restricted section and (c) between R6-10 and R7-4 to indicate the end of the restricted section.

APPROVED AS OFFICIAL TRAFFIC SIGN

- 2. For examples refer to page 2.
- 3. Insert appropriate lane option. e.g. LEFT or RIGHT.



### REGULATORY SIGN

"RIGHT / LEFT 2 LANES"

Department of Transport and Main Roads Infrastructure Management & Delivery Division

Designed TV 1/17

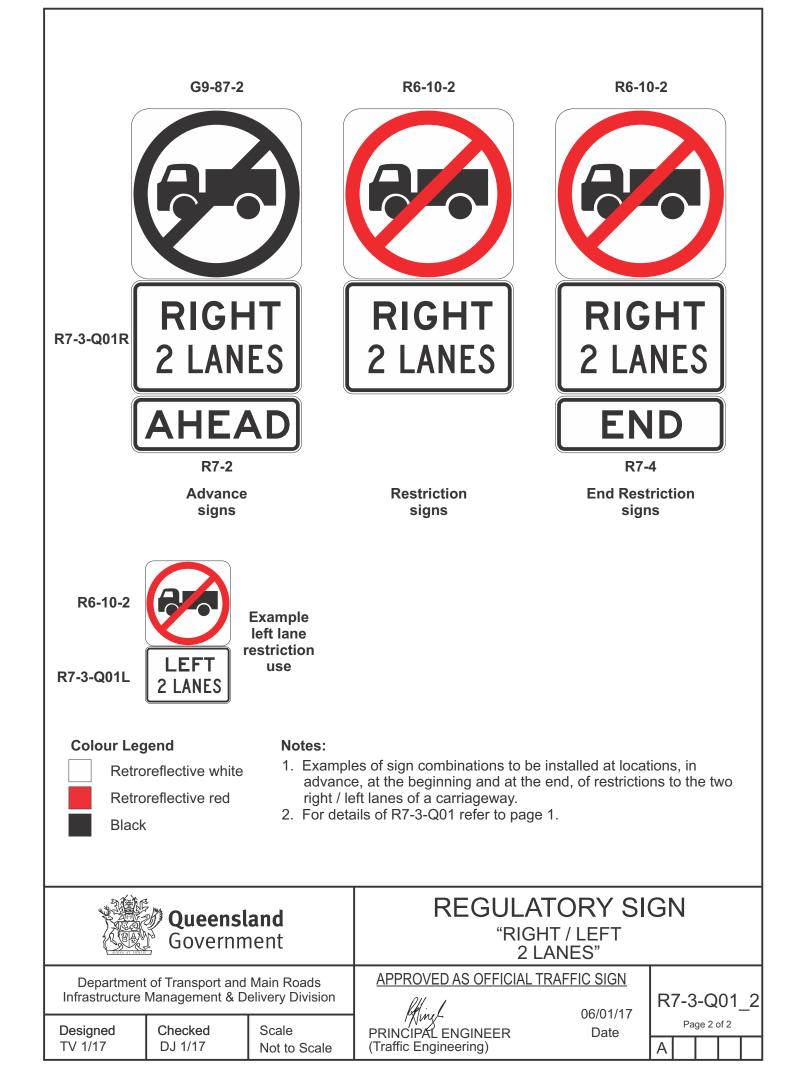
Checked DJ 1/17

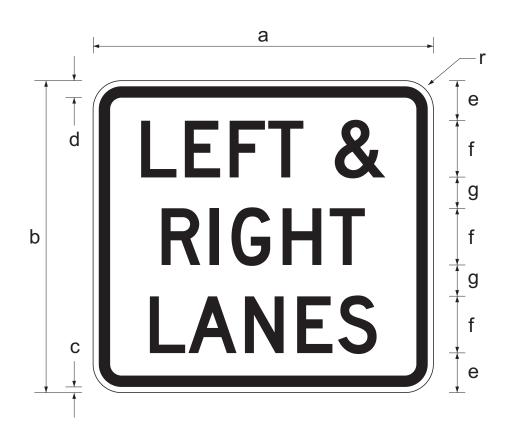
Scale Not to Scale PRINCIPAL ENGINEER (Traffic Engineering)

06/01/17 Date

R7-3-Q01 1

Page 1 of 2





	а	b	С	d	е	f	g	r
Α	600	550	10	30	70	100D	55	50
В	900	800	15	45	105	150D	70	100
С	1200	1100	15	45	140	200D	110	100



**Example of use** 

#### **Colour Legend**

Retroreflective white



Black

Note: This sign is to be installed under R6-10-2 sign at locations where restrictions apply to the left and right (kerbside) lanes of a carriageway with 3 or more lanes.



### SUPPLEMENTARY PLATE "LEFT & RIGHT LANES"

APPROVED AS OFFICIAL TRAFFIC SIGN

Department of Transport and Main Roads Infrastructure Management & Delivery Division


Designed RH 8/19

Checked DC 8/19

Scale Not to Scale PRINCIPAL ENGINEER (Traffic Engineering)

2/08/19 Date

R7-3-Q02



	а	b	С	d	е	f	g	r
SIZE A	450	300	5	15	55	75E	40	25
SIZE B	600	400	5	15	75	100E	50	25
SIZE C	900	600	10	30	110	150E	80	50
SIZE D	1200	800	15	45	150	200E	100	100

Retroreflective white



Black



### SUPPLEMENTARY PLATE "KERB LANES"

APPROVED AS OFFICIAL TRAFFIC SIGN

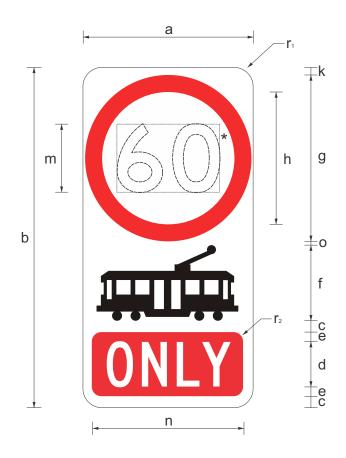
Department of Transport and Main Roads Infrastructure Management & Delivery Division

Designed YN 11/19

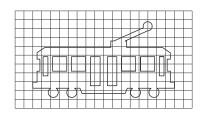
Checked DC 11/19

Scale Not to Scale PRINCIPAL ENGINEER (Traffic Engineering) 12/11/19 Date R7-3-Q03

A



	а	b	С	d	е	f	g	h	k	m	n	0	r <sub>1</sub>	<b>r</b> <sub>2</sub>
Α	450	900	30	120C	25	200	440	350	20	180D	400	10	15	25
В	600	1200	40	160C	35	266	586	466	25	240D	532	13	20	35
С	900	1800	60	240C	50	400	880	700	40	360D	800	20	30	50
D	1200	2400	80	320C	70	532	1172	932	50	480D	1064	26	40	70



Retroreflective white

Retroreflective red

Black

#### **Notes**

- 1. This sign to be used to indicate the speed limits on a tramway.
- 2. \*Insert appropriate speed, e.g 60.
- 3. Signposted speed limits for a tramway may be in multiples of 5.

APPROVED AS OFFICIAL TRAFFIC SIGN



### REGULATORY SIGN SPEED - TRAMWAY ONLY


Date

Department of Transport and Main Roads Infrastructure Management & Delivery Division

Designed Checked Scale
RH 12/22 JP 12/22 Not to Scale

PRINCIPAL ENGINEER (Traffic Engineering Practice) 19/12/22 R7-10-Q01

A



	а	b	С	d	е	f	g	h	k	r
R7-Q01C	600	300	5	15	50	80	40	80E	300	25
R7-Q01D	900	450	10	30	75	120	60	120E	450	50

Retroreflective white (background)

Black (legend and border)

#### Notes:

- 1. This sign is for use with the R7-1 signs only
- 2. Arrow could be left or right.

APPROVED AS OFFICIAL TRAFFIC SIGN



### **REGULATORY SIGN**

"AHEAD - arrow (L & R)"

Department of Transport and Main Roads

Infrastructure Management & Delivery Division

Designed RH 8/95

Checked JD 8/95

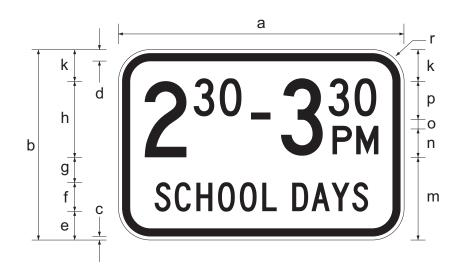
Scale Not to Scale PRINCIPAL ENGINEER

(Traffic Engineering)

16/06/16 Date

a(B)

R7-Q01



	а	b	С	d	е	f	g	h	k	m	n	0	р	r
Α	450	300	6	18	45	45E	40	120C	50	130	45D	15	60C	50
В	600	400	8	24	60	60E	53	160C	67	173	60D	20	80C	75

**Note:** Insert appropriate times of operation.

#### **Colour Legend**



Black

Retroreflective white



# SUPPLEMENTARY PLATE TIMES OF OPERATION SCHOOL DAYS

Department of Transport and Main Roads Infrastructure Management & Delivery Division

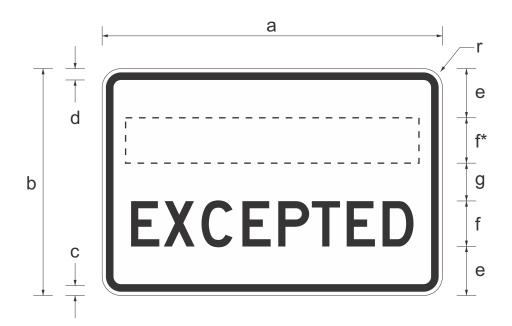
Designed RH 09/17

Checked DJ 09/17 Scale Not to Scale PRINCIPAL ENGINEER (Traffic Engineering)

APPROVED AS OFFICIAL TRAFFIC SIGN

06/09/17 Date R9-1-1-Q01

A



	а	b	С	d	е	f	g	r
Α	450	300	5	15	65	60D	50	25
В	600	400	5	15	86	80D	68	25
С	750	500	10	30	108	100D	84	50

- 1. For an exception plate only applicable to either BUSES or BICYCLES, use R9-2 or R9-3 respectively.
- 2. \* Insert appropriate exception class. For longer names use Series C font.
- 3. Exception plates may be widened to fit under longer signs. Font size and number of lines should be adjusted to suit.
- 4. Where more than one class of vehicle is to be included, refer to R9-Q04\_2 or R9-Q04\_3, which permit two or three line options. Vehicle classes may be combined or added as necessary.

# CARS Colour Legend TAXIS Retroreflective white TRAMS TRUCKS



# SUPPLEMENTARY PLATE ... EXCEPTED (2 LINES)

APPROVED AS OFFICIAL TRAFFIC SIGN

Department of Transport and Main Roads Infrastructure Management & Delivery Division

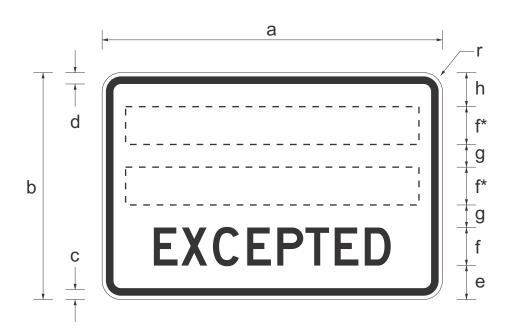
Designed RH 09/22

Checked JP 05/23

Scale Not to Scale PRINCIPAL ENGINEER (Traffic Engineering Practice)

11/05/23 Date R9-Q04\_1 Page 1/3

**Exception class\*** 



	а	b	С	d	е	f	g	h	r
Α	450	300	5	15	45	50D	30	45	25
В	600	400	5	15	60	65D	42	61	25
С	750	500	10	30	72	85D	50	73	50

- 1. For an exception plate only applicable to AUTHORISED VEHICLES, use R9-4.
- 2. \* Insert appropriate exception class. For longer names use Series C font.
- 3. Exception plates may be widened to fit under longer signs. Font size and number of lines should be adjusted to suit.

### **Exception class\***

**SCHOOL** 

BUSES

**EMERGENCY AUTHORISED VEHICLES BUSES BICYCLES** LOCAL **DELIVERIES** AND TAXIS CONSTRUCTION LOCAL **VEHICLES TRAFFIC** [COUNCIL] POLICE BUSES **VEHICLES** 

SERVICE **VEHICLES** STOCK **VEHICLES** T2/T3 **VEHICLES** 

...t GVM AND **UNDER** 

### Colour Legend

Retroreflective white



Black

### Queensland Government

SUPPLEMENTARY PLATE ... EXCEPTED (3 LINES)

Department of Transport and Main Roads Infrastructure Management & Delivery Division

Designed RH 09/22 Checked JP 05/23

Scale Not to Scale

PRINCIPAL ENGINEER (Traffic Engineering Practice)

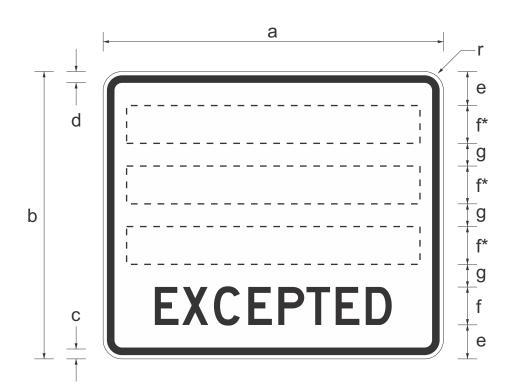
APPROVED AS OFFICIAL TRAFFIC SIGN

CANE

**VEHICLES** 

11/05/23 Date

R9-Q04 2 Page 2/3



	а	b	С	d	е	f	g	r
Α	450	380	5	15	45	50D	30	25
В	600	500	10	30	60	65D	40	50
С	750	630	10	30	70	85D	50	50

- 1. \* Insert appropriate exception class. For longer names use Series C font.
- 2. Exception plates may be widened to fit under longer signs. Font size and number of lines should be adjusted to suit.

#### **Colour Legend**

Retroreflective white



Black

#### Exception class\*

[COUNCIL] BUSES AND
AUTHORISED CONSTRUCTION
VEHICLES VEHICLES

[COUNCIL] T3 AND
AUTHORISED TRUCK LANE
BUSES VEHICLES

TRUCKS .. m AND UNDER LONGER THAN ... m VEHICLES SHORTER

THAN ... m

**TRANSIT** 

LANE

VEHICLES VEHICLES



# SUPPLEMENTARY PLATE ... EXCEPTED (4 LINES)

Department of Transport and Main Roads Infrastructure Management & Delivery Division

Designed RH 09/22 Checked JP 05/23

Scale Not to Scale \_Aij\_

**BUSES** 

... m AND

**UNDER** 

PRINCIPAL ENGINEER (Traffic Engineering Practice)

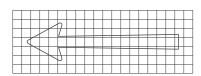
APPROVED AS OFFICIAL TRAFFIC SIGN

11/05/23 Date R9-Q04\_3 Page 3/3

A A



	а	b	С	d	е	f	g	h	k	m	n	r
SIZE A	600	400	5	15	44	80	25	80C	35	80D	56	25
SIZE B	750	500	10	30	55	100	32	100C	43	100D	70	50
SIZE C	900	600	10	30	66	120	38	120C	52	120D	84	50
SIZE D	1200	800	15	45	88	160	50	160C	70	160D	112	100



- Retroreflective white (background)
- Black (legend and border)

#### Notes:

- 1. This sign may be used to supplement a black on white traffic instruction sign.
- 2. Arrow may be left or right.

APPROVED AS OFFICIAL TRAFFIC SIGN

3. For arrow dimensional detail refer to AS1743, sign W8-3.



## SUPPLEMENTARY PLATE "ON SIDE ROAD"

Department of Transport and Main Roads Infrastructure Management & Delivery Division

Designed RH 05/00 Checked JP 05/23 Scale Not to Scale Ming

PRINCIPAL ENGINEER (Traffic Engineering Practice)

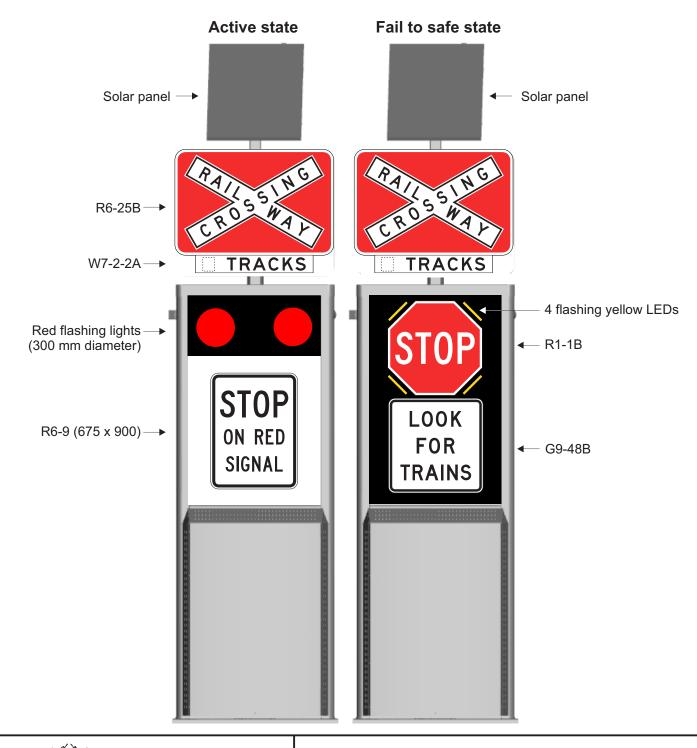
15/05/23

Date

R9-Q05

A

#### **ACTIVE TRACKSIDE ROAD SIGN**





### RAILWAY CROSSING ASSEMBLY ACTIVE TRACKSIDE ROAD SIGN

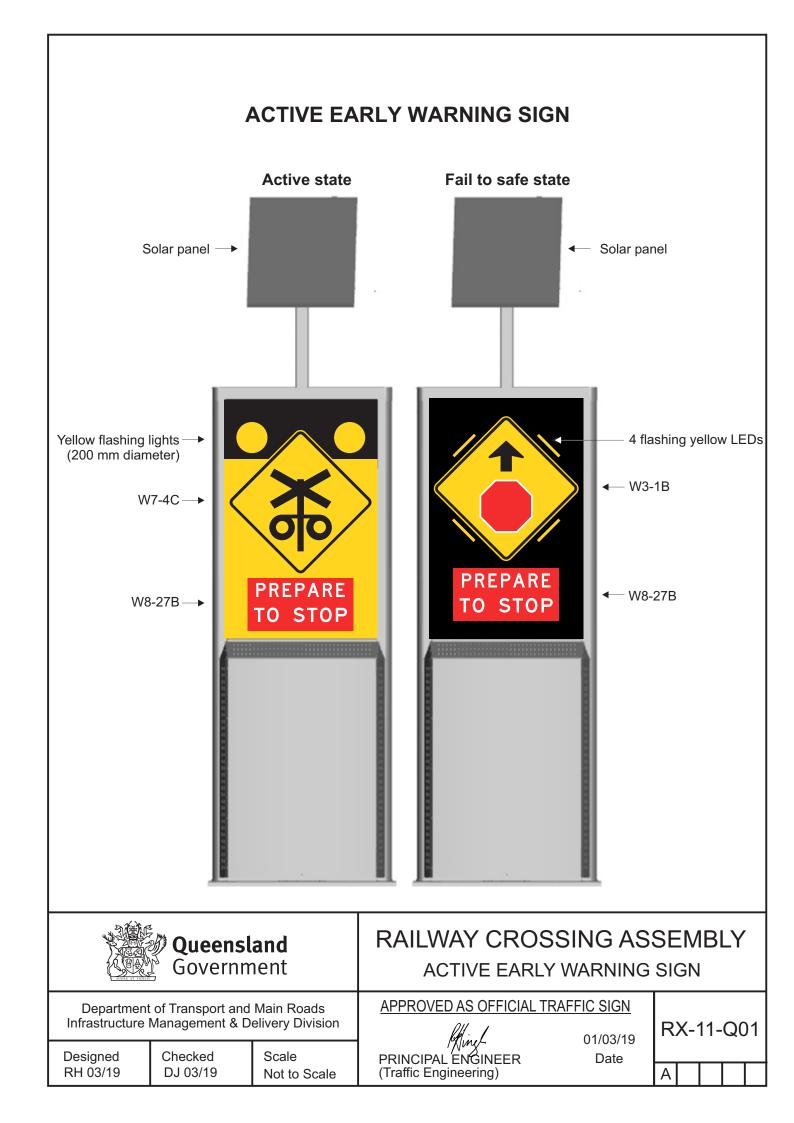
APPROVED AS OFFICIAL TRAFFIC SIGN

Department of Transport and Main Roads Infrastructure Management & Delivery Division

Designed Cher RH 03/19 DJ (

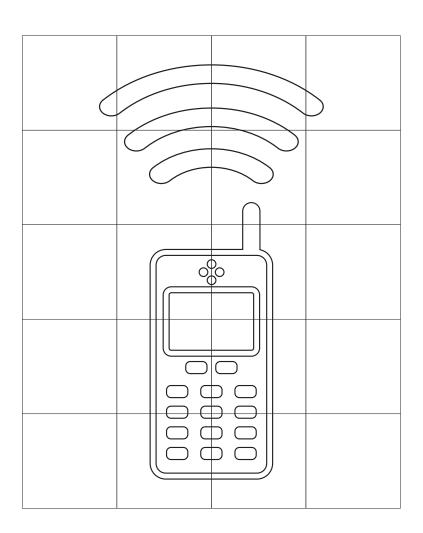
Checked DJ 03/19 Scale Not to Scale PRINCIPAL ENGINEER (Traffic Engineering) 01/03/19 Date RX-5-Q01

Α | |



# Signface Design Specifications

"S" Q-Series





Retroreflective white

Retroreflective blue





**SERVICE SIGN SYMBOL** "MOBILE PHONE SIGNAL"

APPROVED AS OFFICIAL TRAFFIC SIGN

Department of Transport and Main Roads Infrastructure Management & Delivery Division

Scale

PRINCIPAL ENGINEER (Traffic Engineering)


23/06/21 Date

S2-Q01

Designed RH 06/21

Checked DJ 06/21

Not to Scale







Retroreflective blue



Retroreflective white





SERVICE SIGN SYMBOL

"ACCOMMODATION - HOST FARM/
FARM STAY"

APPROVED AS OFFICIAL TRAFFIC SIGN


Department of Transport and Main Roads Infrastructure Management & Delivery Division

Designed RH 07/21

Checked DJ 07/21 Scale Not to Scale A/PRINCIPAL ENGINEER

(Traffic Engineering)

26/07/21 Date S6-Q01





Retroreflective blue



Retroreflective white



# **Queensland**Government

# SERVICE SIGN SYMBOL

"ACCOMMODATION - BED & BREAKFAST"

Department of Transport and Main Roads Infrastructure Management & Delivery Division


Jung

26/07/21 Date S6-Q02

Designed RH 07/21

Checked DJ 07/21 Scale Not to Scale A/PRINCIPAL ENGINEER (Traffic Engineering)

APPROVED AS OFFICIAL TRAFFIC SIGN







SERVICE SIGN SYMBOL

"MOTORIST STOPPING PLACE"

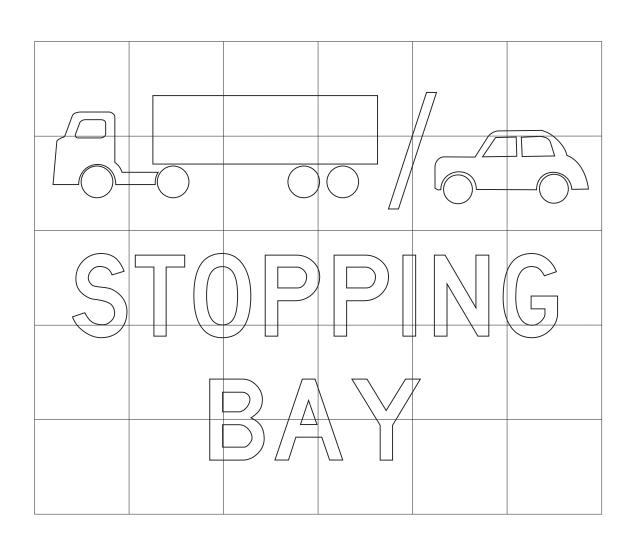
Department of Transport and Main Roads Infrastructure Management & Delivery Division

Designed RH 09/21

Checked DJ 09/21 Scale Not to Scale APPROVED AS OFFICIAL TRAFFIC SIGN

PRINCIPAL ENGINEER (Traffic Engineering)

02/09/21 Date S13-Q01







SERVICE SIGN SYMBOL

"HEAVY VEHICLE STOPPING PLACE"

Department of Transport and Main Roads Infrastructure Management & Delivery Division

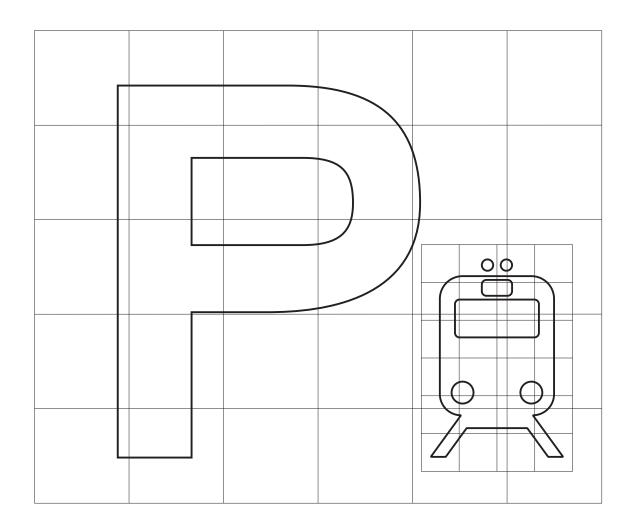
Designed RH 09/21 Checked DJ 09/21 Scale Not to Scale APPROVED AS OFFICIAL TRAFFIC SIGN

Ming

PRINCIPAL ENGINEER (Traffic Engineering)

02/09/21 Date S13-Q02

A | |







Retroreflective blue (background)

Designed

RH 1/96

Retroreflective white (legend and border)

### Notes

- 1. This sign may be used to direct motorists to a railway facility which has park and ride facilities.
- 2. For inset symbol details refer to SQ01.

	Queensland
AUDAX AT FIDELIS	Government

# SYMBOL FOR SERVICE SIGNS "PARKING AREA – TRAIN"

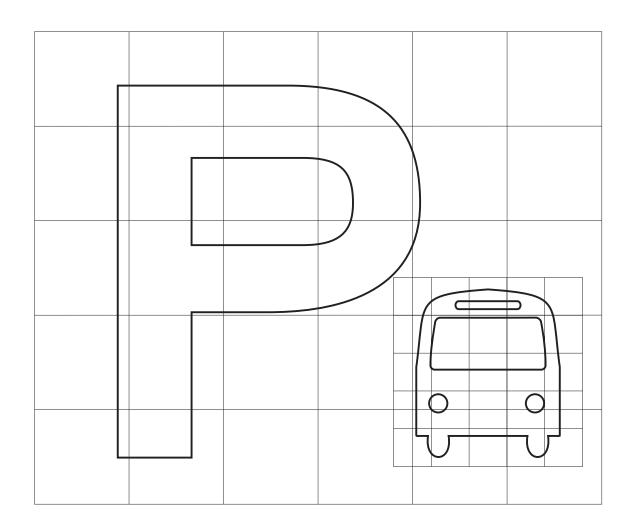
APPROVED AS OFFICIAL TRAFFIC SIGN

Department of Transport and Main Roads Infrastructure Management & Delivery Division

> Checked MC 1/96

Scale Not to Scale PRINCIPAL ENGINEER (Traffic Engineering) 5/01/16 Date S14-Q01

ЯВ





Retroreflective blue (background)

Retroreflective white (legend and border)

### Notes

- 1. This sign may be used to direct motorists to a bus facility which has park and ride facilities.
- 2. For inset symbol details refer to SQ02.

<b>land</b> nent

# SYMBOL FOR SERVICE SIGNS "PARKING AREA – BUS"

APPROVED AS OFFICIAL TRAFFIC SIGN

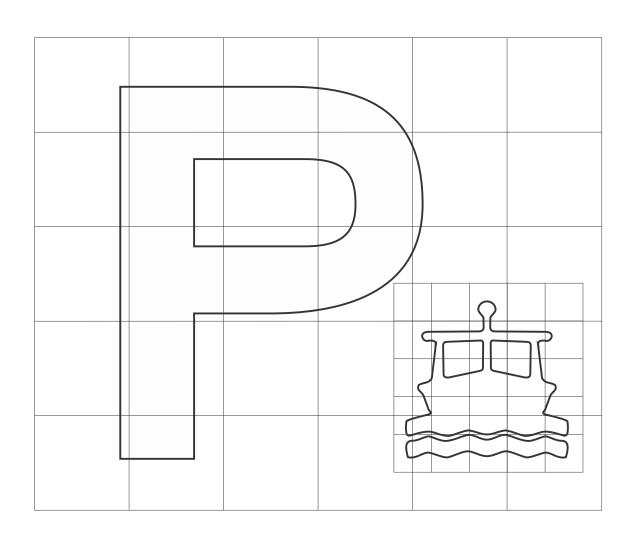
Department of Transport and Main Roads Infrastructure Management & Delivery Division

Designed Ch

Checked MC 1/96

Scale Not to Scale PRINCIPAL ENGINEER (Traffic Engineering) 8/03/17 Date S14-Q02

ABC





Retroreflective white

Retroreflective blue

### Notes

- 1. This sign may be used to direct motorists to a ferry facility which has park and ride facilities.
- 2. For inset symbol details refer to SQ03.



# SERVICE SIGN SYMBOL

"PARKING AREA – FERRY"

Road Safety and Systems Management Division Road Safety Unit

Designed Checked RH 1/96 MC 1/96

Scale Not to Scale PRINCIPAL ENGINEER

(Traffic Engineering)

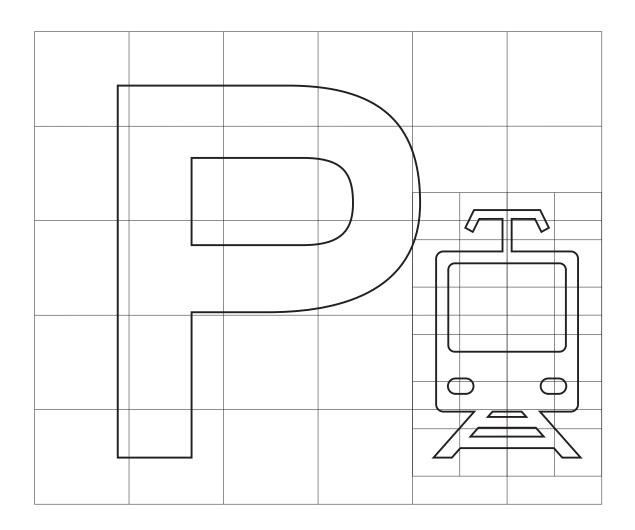
APPROVED AS OFFICIAL TRAFFIC SIGN

03/06/10

Date

S14-Q03

A B







Retroreflective blue (background)

Retroreflective white (legend and border)

### Notes

- 1. This sign may be used to direct motorists to a light rail facility which has park and ride facilities.
- 2. For inset symbol details refer to SQ08.

# SYMBOL FOR SERVICE SIGNS "PARKING AREA – LIGHT RAIL"

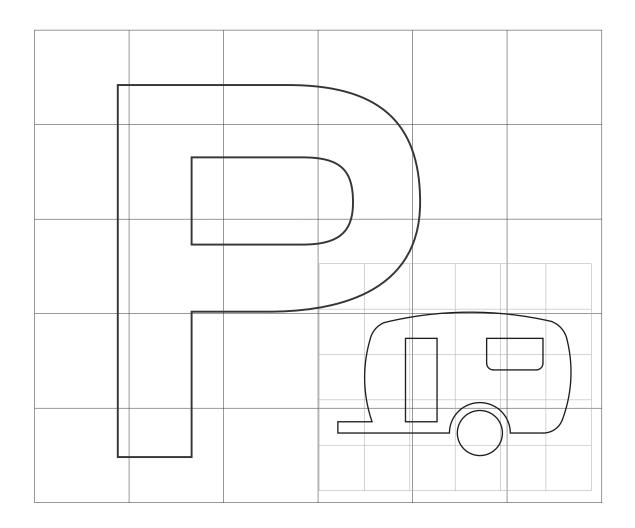
Department of Transport and Main Roads Infrastructure Management & Delivery Division

Designed Checked TV 3/17 DJ 3/17

ecked Scale 3/17 Not to Scale PRINCIPAL ENGINEER (Traffic Engineering)

APPROVED AS OFFICIAL TRAFFIC SIGN

8/03/17 Date S14-Q04







Retroreflective blue (background)

Retroreflective white (legend and border)

#### Notes:

- 1. This sign may be used to direct motorists to a parking area for caravans.
- 2. For inset symbol details refer to S9.



# SYMBOL FOR SERVICE SIGNS "PARKING AREA - CARAVAN"

Department of Transport and Main Roads

Infrastructure Management & Delivery Division

Designed RH 10/24

Checked RN 10/24

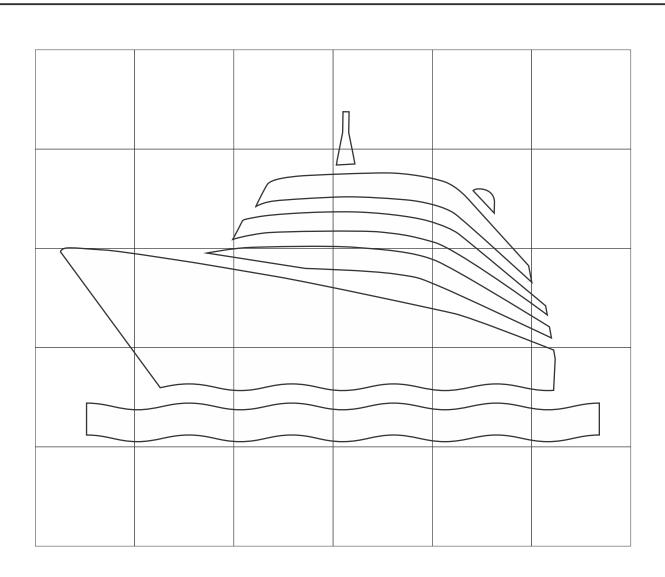
Scale Not to Scale

A/PRINCIPAL ENGINEER (Traffic Engineering Practice)

APPROVED AS OFFICIAL TRAFFIC SIGN

18/10/24 Date

S14-Q05





Retroreflective white



Retroreflective blue





SERVICE SIGN SYMBOL "CRUISE BOAT TERMINAL"

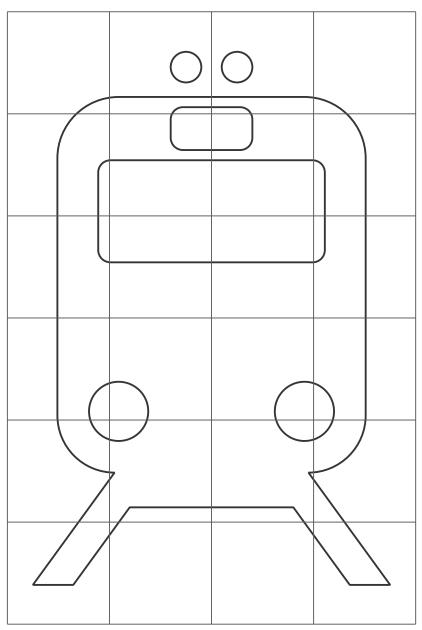
Department of Transport and Main Roads Infrastructure Management & Delivery Division

Designed RH 09/21

Checked DJ 09/21 Scale Not to Scale PRINCIPAL ENGINEER (Traffic Engineering)

APPROVED AS OFFICIAL TRAFFIC SIGN

02/09/21 Date S21-Q01

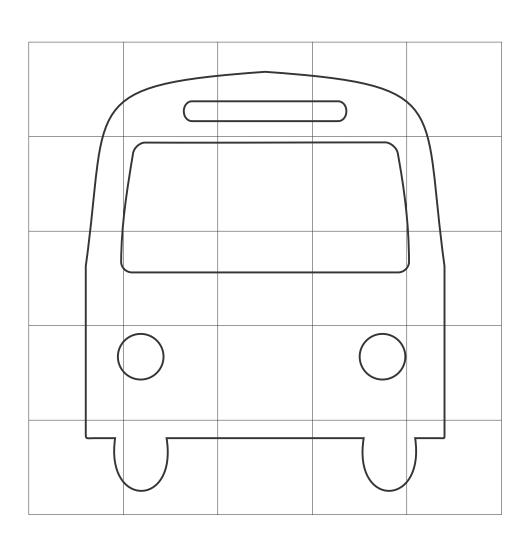


Retroreflective white

Retroreflective blue



Queensland			SERVICE SIGN SYMBOL			
Government		"TF	RAIN"			
Department of Transport and Main Roads Infrastructure Management & Delivery Division			APPROVED AS OFFICIAL TF	SQ01		
Designed TV 1/16	Checked DJ 1/16	Scale Not to Scale	PRINCIPAL ENGINEER (Traffic Engineering)	4/01/16 Date	A B C	



Retroreflective white



Retroreflective blue



<b>Queensland</b> Government

# SERVICE SIGN SYMBOL

"BUS"

APPROVED AS OFFICIAL TRAFFIC SIGN

Department of Transport and Main Roads Infrastructure Management & Delivery Division

04/06/10

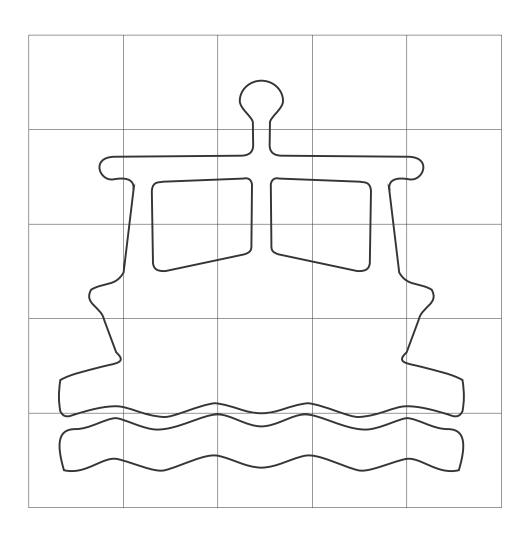
Date

SQ02

Designed TV 6/10

Checked DJ 6/10

Scale Not to Scale PRINCIPAL ENGINEER (Traffic Engineering)



Retroreflective white



Retroreflective blue



Queensland Government
AND AN AT TIPELLY

# **SERVICE SIGN SYMBOL**

"FERRY"

APPROVED AS OFFICIAL TRAFFIC SIGN

Department of Transport and Main Roads Infrastructure Management & Delivery Division

Book

04/06/10


Date

SQ03

Designed TV 6/10

Checked DJ 6/10 Scale Not to Scale PRINCIPAL ENGINEER (Traffic Engineering)

АВ



#### Notes:

- 1. This is a trademarked symbol. Application is limited to authorised visitor information centres only, as outlined in Tourism Queensland's Visitor Information Centre Signage Policy. Unauthorised use of this trademark may give rise to infringement action under the Trade Marks Act 1995.
- 2. Trademark Symbol (R) is Helvetica or equivalent.

## **Colour Legend**







	Queensland
AUDAX AT FIDELIS	Government

SERVICE SIGN SYMBOL "TOURIST INFORMATION"

Department of Transport and Main Roads Infrastructure Management & Delivery Division APPROVED AS OFFICIAL TRAFFIC SIGN

Doca L

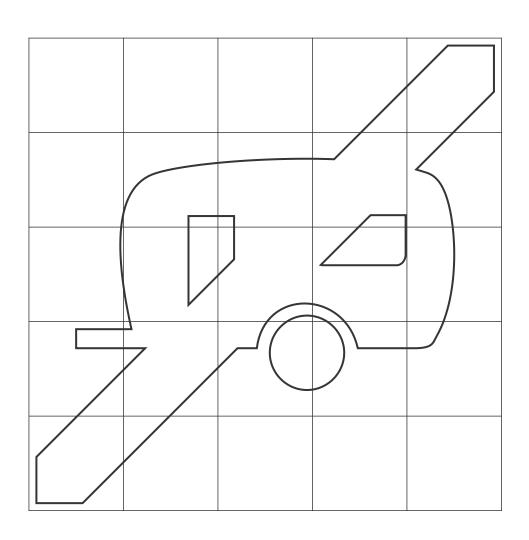
16/08/10 SQ04

Designed TV 6/10

Checked DJ 8/10 Scale Not to Scale PRINCIPAL ENGINEER (Traffic Engineering)

Date

ABC





Retroreflective white



Retroreflective blue





SERVICE SIGN SYMBOL "UNSUITABLE FOR CARAVANS"

APPROVED AS OFFICIAL TRAFFIC SIGN

Department of Transport and Main Roads Infrastructure Management & Delivery Division

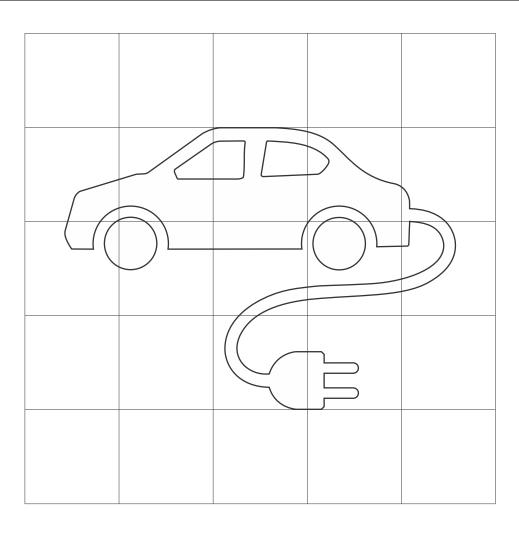
Designed TV 1/17

Checked DJ 1/17

Scale Not to Scale PRINCIPAL ENGINEER (Traffic Engineering)

24/01/17 Date

SQ06







**Example** 



Option



Option

## **Colour Legend**

Retroreflective white

Retroreflective blue

#### **Notes**

- 1. This electric vehicle charging station service symbol shall only be used if the charging service is available at least from 6 am to 8 pm every day.
- 2. The symbol option used on the sign shall be oriented so as to align with the direction of travel required for the vehicle to reach the vehicle charging station. See example.

APPROVED AS OFFICIAL TRAFFIC SIGN



SERVICE SIGN SYMBOL "ELECTRIC VEHICLE CHARGING STATION"

Department of Transport and Main Roads Infrastructure Management & Delivery Division

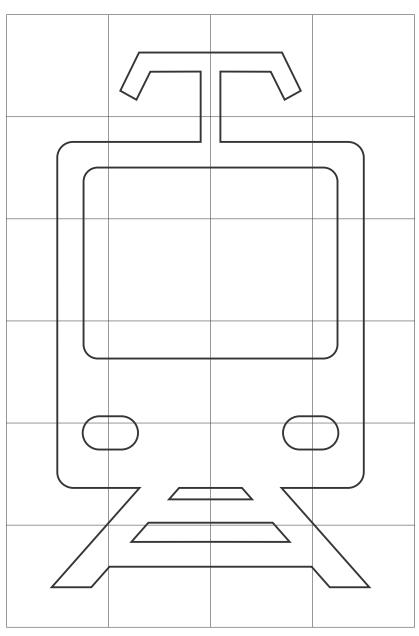
8/02/17 Date

SQ07

Designed TV 2/17

Checked DJ 2/17

Scale Not to Scale PRINCIPAL ENGINEER (Traffic Engineering)

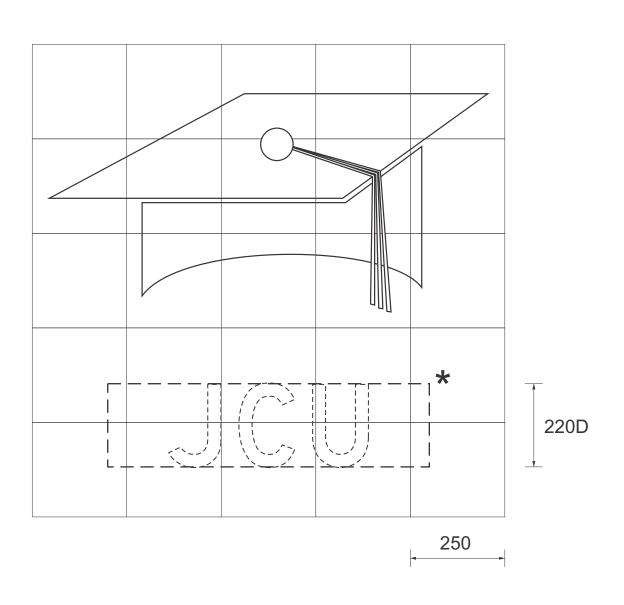


Retroreflective white

Retroreflective blue



<b>Queensland</b> Government			SERVICE SIGN SYMBOL "LIGHT RAIL"					
Department of Transport and Main Roads Infrastructure Management & Delivery Division			APPROVED AS OFFICIAL TRA	<u>AFFIC SIGN</u> 7/03/17	S	Q(	80	
Designed TV 3/17	Checked DJ 3/17	Scale Not to Scale	PRINCIPAL ENGINEER (Traffic Engineering)	Date	A		П	$\dashv$



Note: Insert appropriate name/abbreviation for the university campus.

# **Colour Legend**

Designed

RH 07/21

Retroreflective white





<b>Queensland</b> Government

# SERVICE SIGN SYMBOL "UNIVERSITY CAMPUS"

Department of Transport and Main Roads Infrastructure Management & Delivery Division

DJ 07/21

Checked Scale

Not to Scale


A/PRINCIPAL ENGINEER

20/07/21 Date

**SQ09** 

(Traffic Engineering)

APPROVED AS OFFICIAL TRAFFIC SIGN



Note: For "Swimming" symbol, refer to page 2.

## **Colour Legend**



Retroreflective blue



Retroreflective white





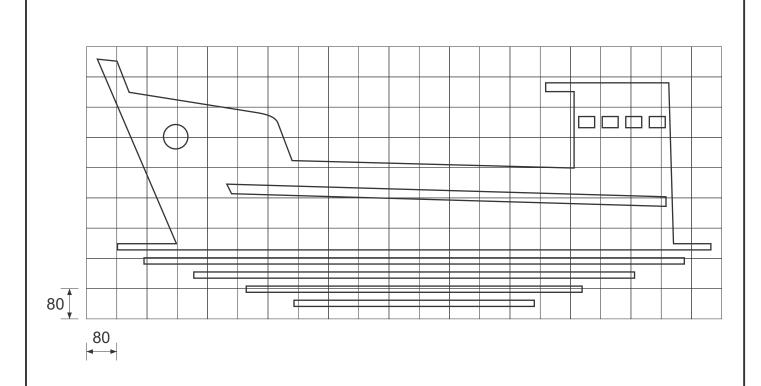
SERVICE SIGN SYMBOL "SWIMMING ENCLOSURE"

Department of Transport and Main Roads Infrastructure Management & Delivery Division

Designed RH 07/21 Checked DJ 07/21 Scale Not to Scale A/PRINCIPAL ENGINEER (Traffic Engineering)

APPROVED AS OFFICIAL TRAFFIC SIGN

26/07/21 Date SQ10\_1 Page 1 of 2






Retroreflective blue



Retroreflective white



SERVICE SIGN SYMBOL

VEHICULAR FERRY SYMBOL

# Queensland Government

APPROVED AS OFFICIAL TRAFFIC SIGN

Department of Transport and Main Roads Infrastructure Management & Delivery Division

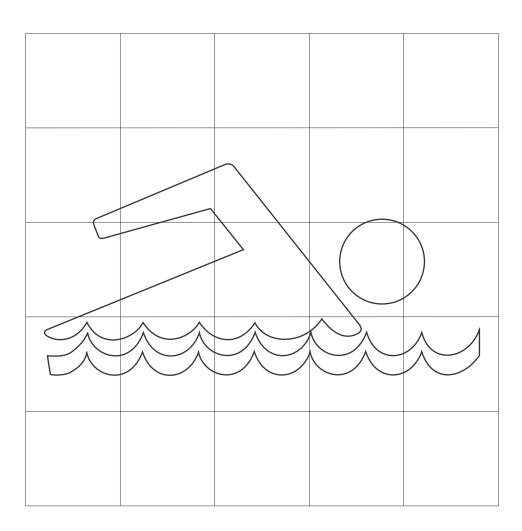
Designed RH 02/23

Checked JP 02/23

Scale Not to Scale PRINCIPAL ENGINEER (Traffic Engineering Practice) 14/02/23

Date

SQ11



Note: For "Swimming Enclosure" symbol, refer to page 1.

## **Colour Legend**

Retroreflective blue

Retroreflective white





# SERVICE SIGN SYMBOL "SWIMMING ENCLOSURE"

Department of Transport and Main Roads Infrastructure Management & Delivery Division

Juja

26/07/21 Date

Designed RH 07/21

Checked DJ 07/21 Scale Not to Scale A/PRINCIPAL ENGINEER (Traffic Engineering)

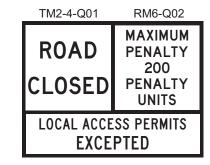
APPROVED AS OFFICIAL TRAFFIC SIGN

SQ10\_2 Page 2 of 2

# Signface Design Specifications

"T" Q-Series





**Example** 

GM9-40-2-Q02

LOCAL ACCESS PERMITS EXCEPTED

06/05/21

Date

APPROVED AS OFFICIAL TRAFFIC SIGN

PRINCIPAL ENGINEER

(Traffic Engineering)

## Colour Legend Notes: 1. This sign may only be used when permits have been issued under S46 of Black the Transport Infrastructure Act 1994, for drivers to travel on a section of road that has been closed in accordance with the Act. Retroreflective white 2.It is not a requirement under S46 of the Transport Infrastructure Act 1994 that this sign be displayed for permits (issued in accordance with this legislation) to be valid. 3. This sign must only be installed in a multi message sign with TM2-4-Q01 "ROAD CLOSED" and RM6-Q02. 4. Regional staff should liaise with Transport Enforcement Officers and Queensland Police Service on sign locations prior to installation. MULTI-MESSAGE SIGN PLATE Queensland Government

Department of Transport and Main Roads Infrastructure Management & Delivery Division

Scale

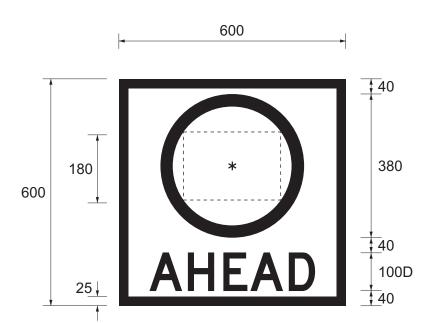
Not to Scale

Checked

DJ 05/21

Designed

RH 05/21



Note: \* Insert appropriate speed limit.

## **Colour Legend**



Black (legend and border)

Retroreflective white (background)



# MULTI-MESSAGE SIGN PLATE "SPEED LIMIT AHEAD"

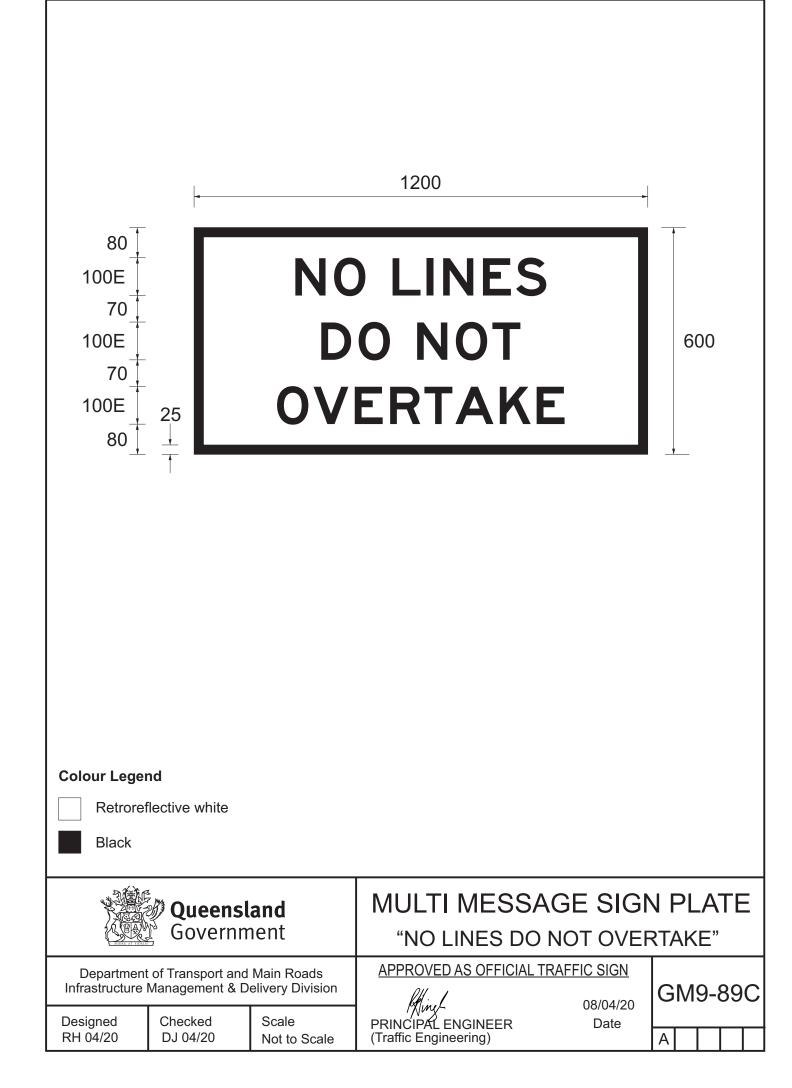
Department of Transport and Main Roads Infrastructure Management & Delivery Division

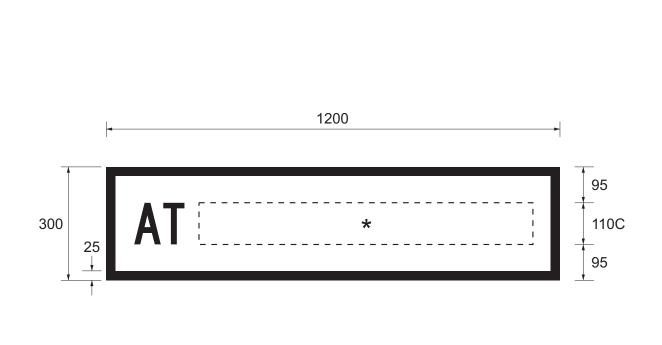
Designed RH 05/21

Checked DJ 05/21 Scale Not to Scale PRINCIPAL ENGINEER (Traffic Engineering)

APPROVED AS OFFICIAL TRAFFIC SIGN

19/05/21 Date GM9-79-Q01





Note: \* Insert appropriate street/road name.

## **Colour Legend**

Black (legend and border)

Retroreflective white (background)



# MULTI-MESSAGE SIGN PLATE

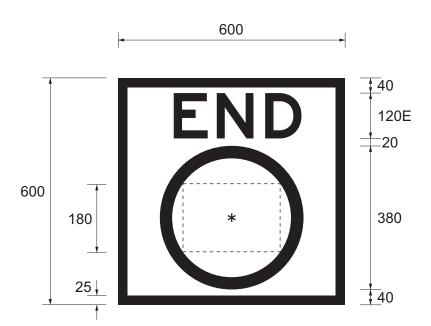
"AT ... (STREET/ROAD NAME)"

APPROVED AS OFFICIAL TRAFFIC SIGN

Department of Transport and Main Roads Infrastructure Management & Delivery Division

Designed RH 05/21

Checked DJ 05/21 Scale Not to Scale PRINCIPAL ENGINEER (Traffic Engineering) 05/05/21 Date GM-91-Q01



Note: \* The speed limit could be '40' or '60'.

## **Colour Legend**



Black

Retroreflective white



# MULTI-MESSAGE SIGN PLATE "END SPEED LIMIT"

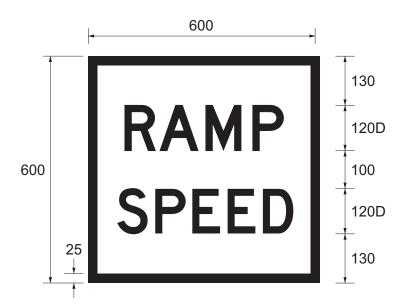
APPROVED AS OFFICIAL TRAFFIC SIGN

Department of Transport and Main Roads Infrastructure Management & Delivery Division

Designed RH 05/21

Checked DJ 05/21 Scale Not to Scale PRINCIPAL ENGINEER (Traffic Engineering) 18/05/21 Date RM4-12-Q01

4 | |





### **Example**

## Colour Legend

Retroreflective white



#### **Notes**

- 1. This multi-message sign must only be used with a speed limit sign.
- 2. This multi-message sign is used where a temporary speed limit applying on a ramp may be seen from or may be confused with the speed limit applicable on the through road.



# MULTI-MESSAGE SIGN PLATE "RAMP SPEED"

Department of Transport and Main Roads Infrastructure Management & Delivery Division

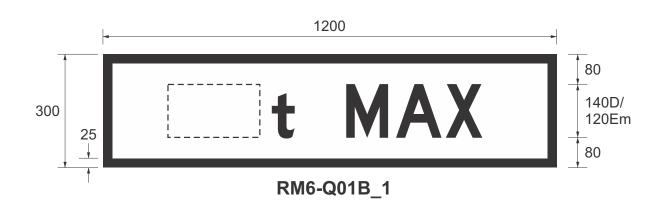
Designed Checked Scale RH 05/21 DJ 05/21 Not to Scale PRINCIPAL ENGINEER

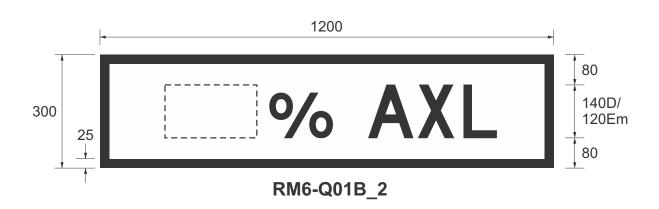
20/05/21 Date

RM4-Q01

(Traffic Engineering)

APPROVED AS OFFICIAL TRAFFIC SIGN





### Notes:

- 1. Insert appropriate number.
- 2. Centre legend on the sign.

### Colour Legend



Black

Retroreflective white

46t MAX

80% AXL

**Examples** 



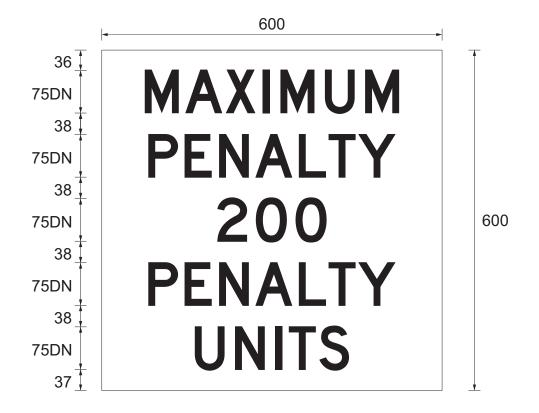
MULTI-MESSAGE SIGN PLATE LOAD INFORMATION BOARD

APPROVED AS OFFICIAL TRAFFIC SIGN

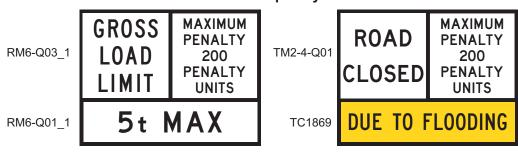
Department of Transport and Main Roads Infrastructure Management & Delivery Division

Designed RH 05/21

Checked DJ 05/21 Scale Not to Scale PRINCIPAL ENGINEER (Traffic Engineering) 05/05/21 Date RM6-Q01



## **Example layouts**



## Colour Legend

Retroreflective white



#### Notes:

- 1. This sign must be installed in a multi message sign with TM2-4-Q01 "ROAD CLOSED" for where a road has been closed, or RM6-Q03\_1 "GROSS LOAD LIMIT" and RM6-Q01 "LOAD INFORMATION" for where there are road load limit restrictions and enforcement under S46 of the Transport Infrastructure Act 1994 is required.
- 2. Regional staff should liaise with Transport Enforcement Officers and Queensland Police Service on sign locations prior to installation.
- Refer to TC1806 for full signage layouts where this sign shall be used.

  When used with TM2-4-Q01 "ROAD CLOSED", barrier boards (TC9215) shall be placed across the road in conjunction with this sign. See TC 1806 for layout details.
- This notice (sign) permits enforcement of a road closure or road restrictions under Section 46 of the Transport Infrastructure Act 1994.

APPROVED AS OFFICIAL TRAFFIC SIGN



# **MULTI MESSAGE SIGN** RESTRICTION INFORMATION

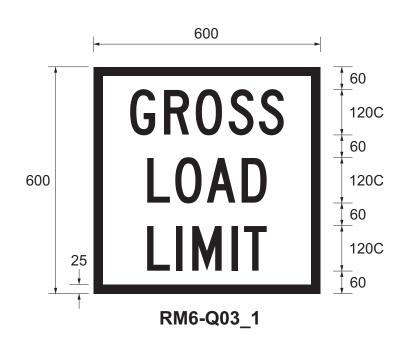
Department of Transport and Main Roads Infrastructure Management & Delivery Division

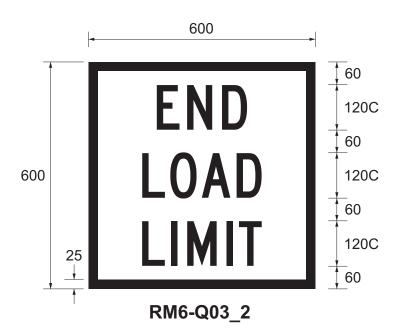
Designed RH 05/21

Checked DJ 05/21 Scale Not to Scale PRINCIPAL ENGINEER (Traffic Engineering)

05/05/21 Date

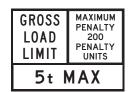
RM6-Q02





Retroreflective white

Black





**Examples** 



MULTI-MESSAGE SIGN PLATE LOAD INFORMATION BOARDS

APPROVED AS OFFICIAL TRAFFIC SIGN

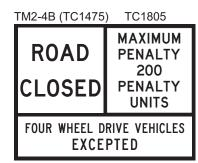
Department of Transport and Main Roads Infrastructure Management & Delivery Division

Designed RH 05/21

Checked DJ 05/21 Scale Not to Scale PRINCIPAL ENGINEER (Traffic Engineering) 05/05/21 Date RM6-Q03







## **Examples**

### **Colour Legend**



Black

Retroreflective white

#### Notes:

- 1. This sign may be used to allow four wheel drive vehicles to access a road which has been CLOSED to all other vehicle types.
- This sign must only be installed in a multi message sign with TM2-4B (TC1475) "ROAD CLOSED" and TC1805 or TC1475 "ROAD CLOSED" and RM2-4A (TC1884) "NO ENTRY".

APPROVED AS OFFICIAL TRAFFIC SIGN

3. Regional staff should liaise with Transport Enforcement Officers and Queensland Police Service on sign locations prior to installation.



# MULTI-MESSAGE SIGN PLATE

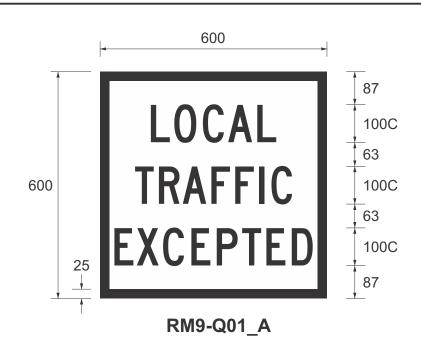
FOUR WHEEL DRIVE VEHICLES EXCEPTED

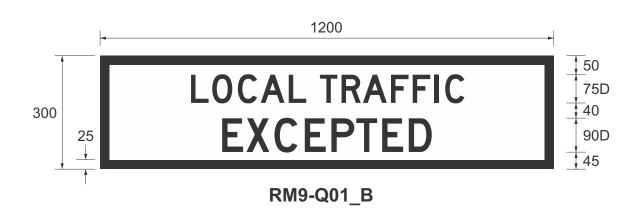
Department of Transport and Main Roads Infrastructure Management & Delivery Division

Designed RH 05/21

Checked DJ 05/21 Scale Not to Scale PRINCIPAL ENGINEER (Traffic Engineering) 05/05/21 Date RM7-Q01

A | |







Black

Retroreflective white

#### Notes:

- 1. This multi message sign may be used when temporary works are being carried out in a area where only local traffic is permitted to enter.
- 2. Sign may only be used with regulatory signs where traffic to a local area is excepted from a prohibition.



MULTI-MESSAGE SIGN PLATE LOCAL TRAFFIC EXCEPTED

Department of Transport and Main Roads Infrastructure Management & Delivery Division

Designed RH 05/21

Checked JP 02/23

Scale Not to Scale And ENG

PRINCIPAL ENGINEER (Traffic Engineering Practice)

APPROVED AS OFFICIAL TRAFFIC SIGN

07/02/23 Date RM9-Q01

A | | |





Retroreflective yellow



Black

#### Notes:

- 1. This multi-message sign has been developed to fit across the two (600x600) panels of a multi message frame.
- 2. It may be used in lieu of TC1169 where a speed restriction on the same sign is not required.

APPROVED AS OFFICIAL TRAFFIC SIGN

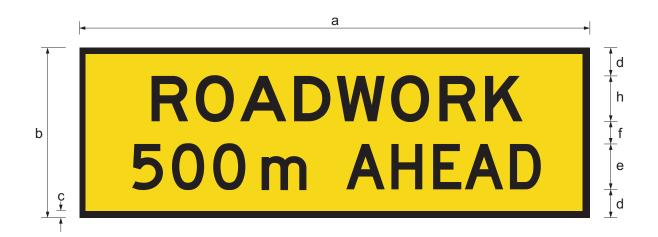


# MULTI MESSAGE SIGN PLATE "ROADWORK AHEAD"

Department of Transport and Main Roads Infrastructure Management & Delivery Division

Designed RH 06/17 Checked DJ 06/17

Scale Not to Scale PRINCIPAL ENGINEER (Traffic Engineering) 29/06/17 Date T1-1-Q01



	а	b	С	d	е	f	h
SIZE A	1800	600	25	100	160D/(lc)	80	160E
SIZE B	2400	900	25	140	240D/(lc)	140	240E



Retroreflective yellow



Black (legend and border)



# **TEMPORARY SIGN** "ROADWORK 500m AHEAD"

APPROVED AS OFFICIAL TRAFFIC SIGN

Department of Transport and Main Roads Infrastructure Management & Delivery Division

Designed Checked TV 09/13

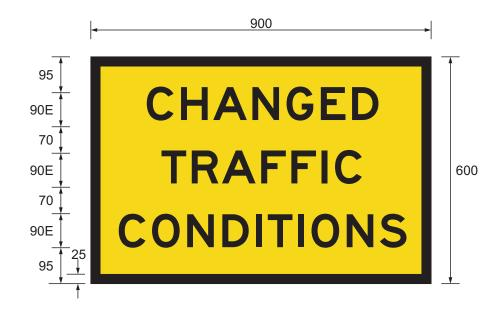
DJ 09/13

Scale Not to Scale PRINCIPAL ENGINEER (Traffic Engineering)

27/06/16 Date

T1-16-Q01

В



#### **Notes**

1. This sign to be installed on roads with maximum speed limit of 60 km/h.

APPROVED AS OFFICIAL TRAFFIC SIGN

- 2. Only to be installed where footpath width is less than 2 metres.
- 3. For all other situations the standard T1-23 shall be used

#### **Colour Legend**



Retroreflective yellow



Black (legend and border)

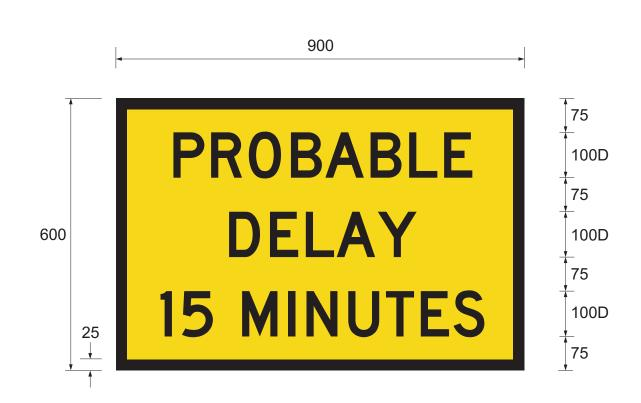


## TEMPORARY WARNING SIGN "CHANGED LINE MARKING"

Department of Transport and Main Roads Infrastructure Management & Delivery Division

Designed TV 10/12

Checked RS 10/12 Scale Not to Scale PRINCIPAL ENGINEER (Traffic Engineering) 27/06/16 Date T1-23-Q01





Retroreflective yellow



Black (legend and border)

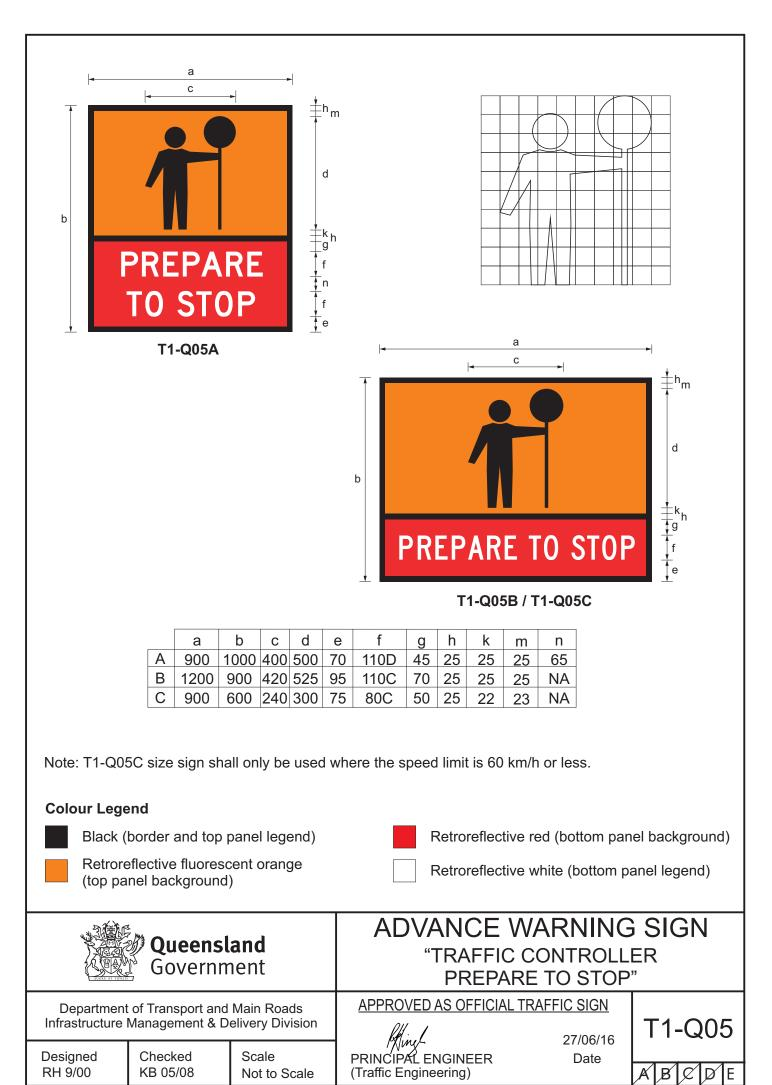


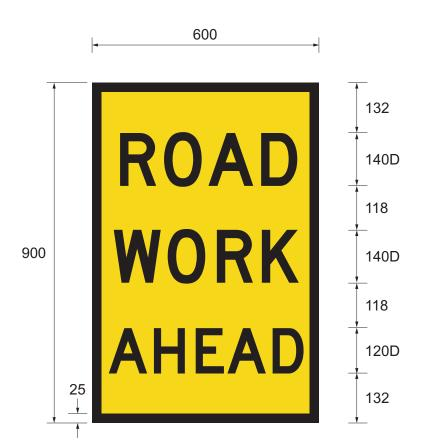
## TEMPORARY WARNING SIGN "PROBABLE DELAY 15 MINUTES"

APPROVED AS OFFICIAL TRAFFIC SIGN

Department of Transport and Main Roads Infrastructure Management & Delivery Division

Designed RH 9/95 Checked JD 9/95 Scale Not to Scale PRINCIPAL ENGINEER (Traffic Engineering) 27/06/16 Date T1-Q02







Retroreflective yellow



Black (legend and border)

#### Note:

1. This sign shall be used only on narrow medians and shoulders where the standard sign T1-1 or T1-31 is an obstruction to the traffic.



WARNING SIGN "ROADWORK AHEAD"

Department of Transport and Main Roads Infrastructure Management & Delivery Division

Designed RH 05/03

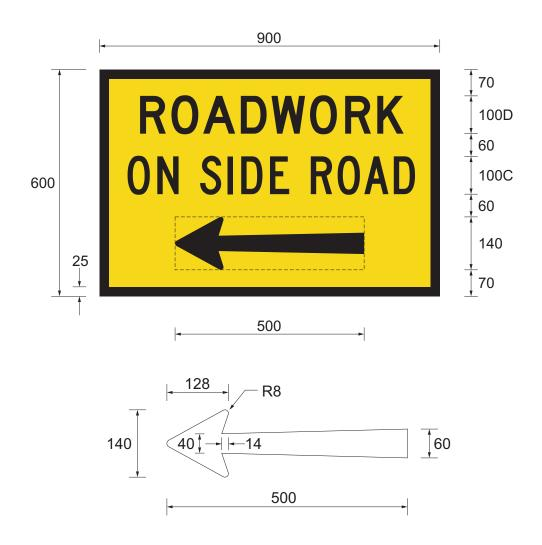
Checked KB 05/03 Scale Not to Scale PRINCIPAL ENGINEER

(Traffic Engineering)

APPROVED AS OFFICIAL TRAFFIC SIGN

27/06/16 Date T1-Q06

АВ





Retroreflective yellow



Black (legend and border)

#### Note:

1. This sign may be used in advance of a 4-way intersection where work is being carried out on a side road, there is insufficient distance to provide appropriate signing of the work on the side road and it is desired to indicate which side road is subject to roadworks. The sign is used in lieu of the ROADWORK ON SIDE ROAD (T1-25) sign in this case.

APPROVED AS OFFICIAL TRAFFIC SIGN

2. Insert arrow in left or right direction.



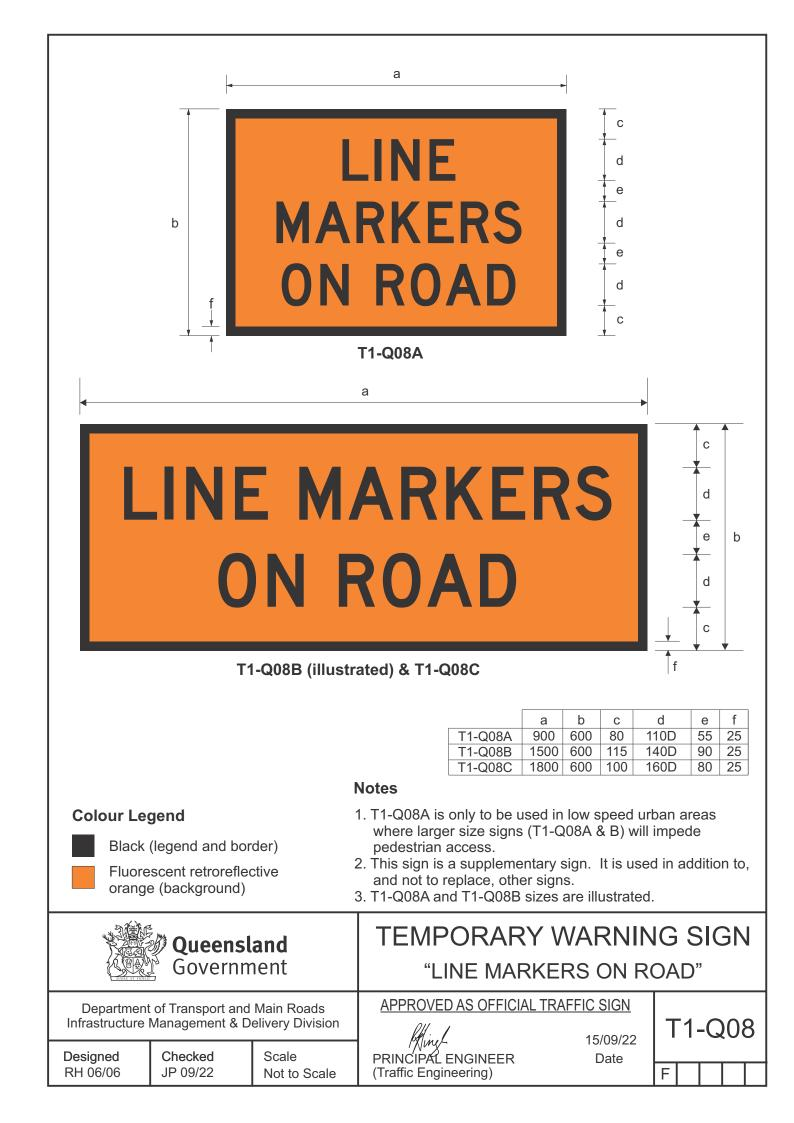
## TEMPORARY WARNING SIGN "ROADWORK ON SIDE ROAD"

Department of Transport and Main Roads Infrastructure Management & Delivery Division

Designed RH 05/03

Checked KB 10/04 Scale Not to Scale PRINCIPAL ENGINEER (Traffic Engineering) 27/06/16 Date T1-Q07

A B C







Retroreflective yellow



Black (legend and border)



### TEMPORARY SIGN "MOBILE LINEMARKING AHEAD"

Department of Transport and Main Roads Infrastructure Management & Delivery Division

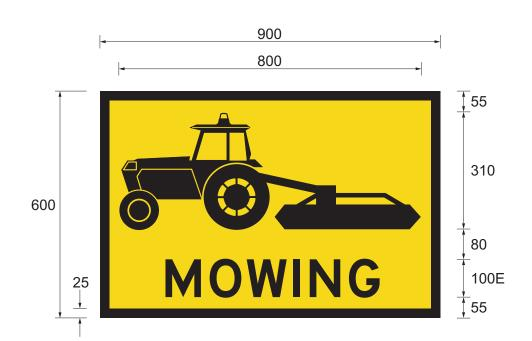
Designed RH 05/03

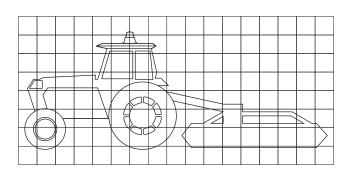
Checked KB 05/03 Scale Not to Scale PRINCIPAL ENGINEER (Traffic Engineering)

APPROVED AS OFFICIAL TRAFFIC SIGN

27/06/16 Date T1-Q09

AВ







Retroreflective yellow



Black (legend and border)



# TEMPORARY WARNING SIGN "TRACTOR/SLASHER MOWING"

APPROVED AS OFFICIAL TRAFFIC SIGN

Department of Transport and Main Roads Infrastructure Management & Delivery Division

Designed RH 05/03

Checked KB 05/03 Scale Not to Scale PRINCIPAL ENGINEER (Traffic Engineering) 27/06/16 Date T1-Q10

AВ



	а	b	С	d	е	f	g
SIZE A	900	600	25	80	110C	55	110D
SIZE B	1200	900	25	115	150C	110	150D

#### Notes:

#### **Colour Legend**



Retroreflective yellow



Black (legend and border)

- 1. This sign is to be used where operators of roadside plant are under going instruction and training.
- 2. T1-Q11B is illustrated.



## TEMPORARY SIGN "DRIVER UNDER INSTRUCTION"

Department of Transport and Main Roads Infrastructure Management & Delivery Division

Designed Checked DJ 07/11 DJ 07/11

Checked S

Scale Not to Scale PRINCIPAL ENGINEER (Traffic Engineering)

APPROVED AS OFFICIAL TRAFFIC SIGN

27/06/16 Date T1-Q11



	а	b	С	d	е	f
SIZE A	900	600	25	80	110E	55
SIZE B	1200	900	25	110	160E	100

#### **Notes**

#### Colour Legend



Retroreflective yellow



Black (legend and border)

- 1. This additional sign is to be installed in advance of the traffic controller signs to notify drivers that a pilot vehicle is in use at the road work site.
- 2. This sign should be used in conjunction with vehicle mounted T6-Q09.

APPROVED AS OFFICIAL TRAFFIC SIGN

3. T1-Q13A illustrated.



### **TEMPORARY SIGN** "PILOT VEHICLE IN USE"

Infrastructure Management & Delivery Division

Department of Transport and Main Roads

Designed TV 9/13

Checked DJ 9/13

Scale Not to Scale PRINCIPAL ENGINEER (Traffic Engineering)

28/06/16 Date

T1-Q13

В





Retroreflective yellow



Black (legend and border)



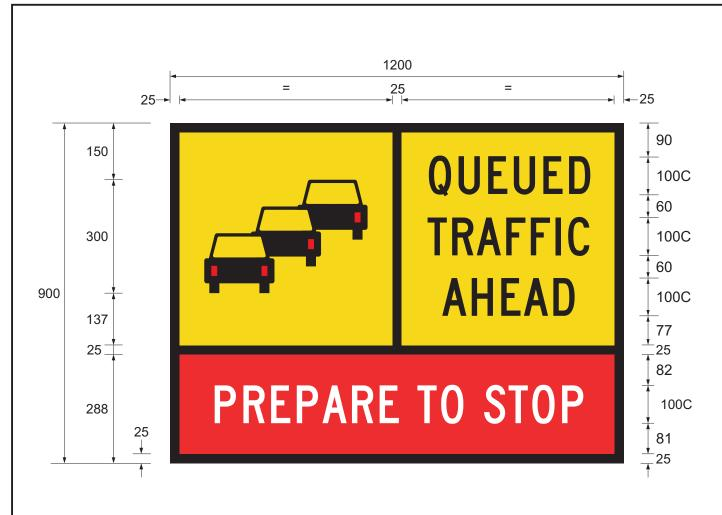
## TEMPORARY WARNING SIGN "CHANGED LINE MARKING"

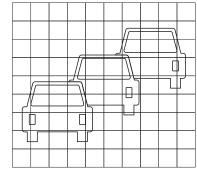
APPROVED AS OFFICIAL TRAFFIC SIGN

Department of Transport and Main Roads Infrastructure Management & Delivery Division

Designed Checked Sc TV 08/13 DJ 08/13 No

Scale Not to Scale PRINCIPAL ENGINEER (Traffic Engineering) 28/06/16 Date T1-Q14





Black

Retroreflective yellow

Retroreflective red

Retroreflective white

#### **Notes**

1. This temporary sign may used at locations where long queues are expected or experienced.

APPROVED AS OFFICIAL TRAFFIC SIGN

2. This sign may also be used as a multi message sign option. Refer to TC1947. (Note:- The multi message option shall only be used as a combination of TC1947\_1, TC1947\_2 and TC1362).



### **TEMPORARY SIGN**

"QUEUED TRAFFIC AHEAD PREPARE TO STOP"

Department of Transport and Main Roads Infrastructure Management & Delivery Division

Designed TV 3/14

Checked DJ 3/14 Scale Not to Scale PRINCIPAL ENGINEER (Traffic Engineering) 28/06/16 Date T1-Q15



SUPERSON 35

**Colour Legend** 

Retroreflective white

Retroreflective red

Black

#### Notes:

- 1. This multi-message sign has been developed to fit across the two (600x600) panels of a multi message frame.
- 2. It may be used in lieu of T1-Q12 in accordance with Clause 3.5.2(c) in the MUTCD Part 3.
- 3. This sign is to be located 10m in front of the traffic controller position at the point where drivers are required to stop in response to a direction from the traffic controller.



"STOP HERE WHEN DIRECTED"

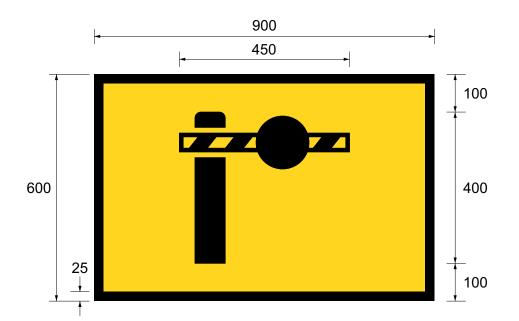
APPROVED AS OFFICIAL TRAFFIC SIGN

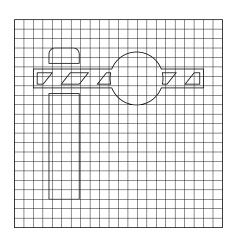
MULTI MESSAGE SIGN PLATE

Department of Transport and Main Roads Infrastructure Management & Delivery Division

Designed RH 06/17 Checked DJ 06/17 Scale Not to Scale PRINCIPAL ENGINEER (Traffic Engineering) 29/06/17 Date T1-Q16

A







Retroreflective yellow



Black

#### Notes:

- 1. This sign shall be used at locations where traffic control is carried out by a traffic controller with the aid of a boom barrier.
- 2. It is positioned at the same location as a traffic controller ahead sign.

APPROVED AS OFFICIAL TRAFFIC SIGN



### **TEMPORARY SIGN** "BOOM BARRIER AHEAD"

Department of Transport and Main Roads Infrastructure Management & Delivery Division

Scale

7/11/17

T1-Q17

Designed Checked PRINCIPAL ENGINEER Date RH 11/17 DJ 11/17 (Traffic Engineering) Not to Scale





_		а	b	С	d	е
	SIZE A	900	600	25	60	120D
	SIZE B	1200	900	25	90	180D



Retroreflective yellow



Black

#### Notes:

- 1. This sign may be used where temporary rumble strips have been placed ahead to make drivers aware of roadworks.
- 2. For multi-message sign option refer to TM1-Q02.

APPROVED AS OFFICIAL TRAFFIC SIGN



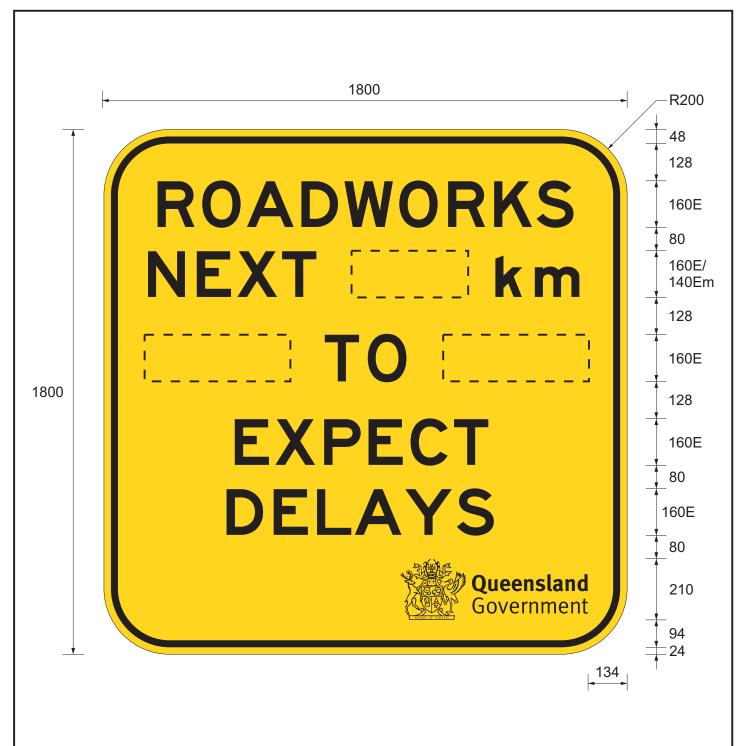
TEMPORARY SIGN
"RUMBLE STRIPS AHEAD"

Department of Transport and Main Roads Infrastructure Management & Delivery Division

Designed RH 05/21

Checked DJ 05/21 Scale Not to Scale PRINCIPAL ENGINEER (Traffic Engineering) 19/05/21 Date T1-Q18

A



Black (legend and border)

Retroreflective yellow (background)

#### Note:

Overlay plates
Numerals 1 -10 inclusive
(1 full set per sign)
Months Jan - Dec inclusive
(1 full set per sign)



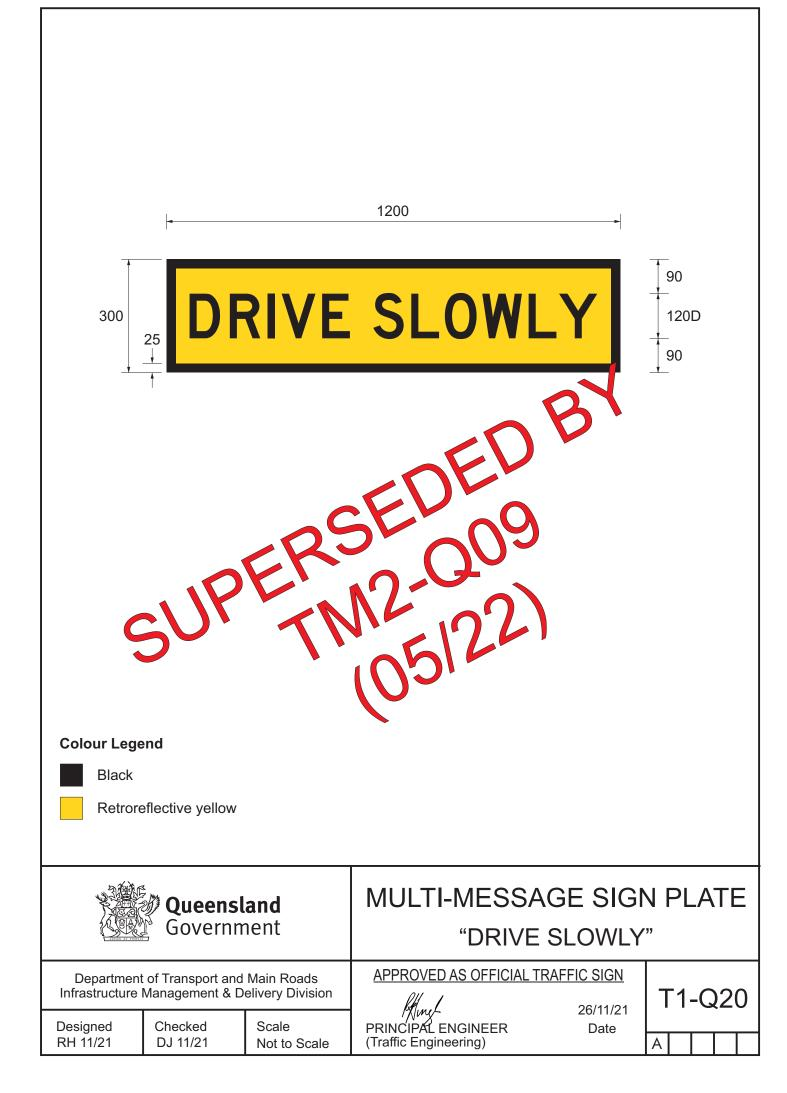
TEMPORARY SIGN "ROADWORKS NEXT ... km ... TO ... EXPECT DELAYS"

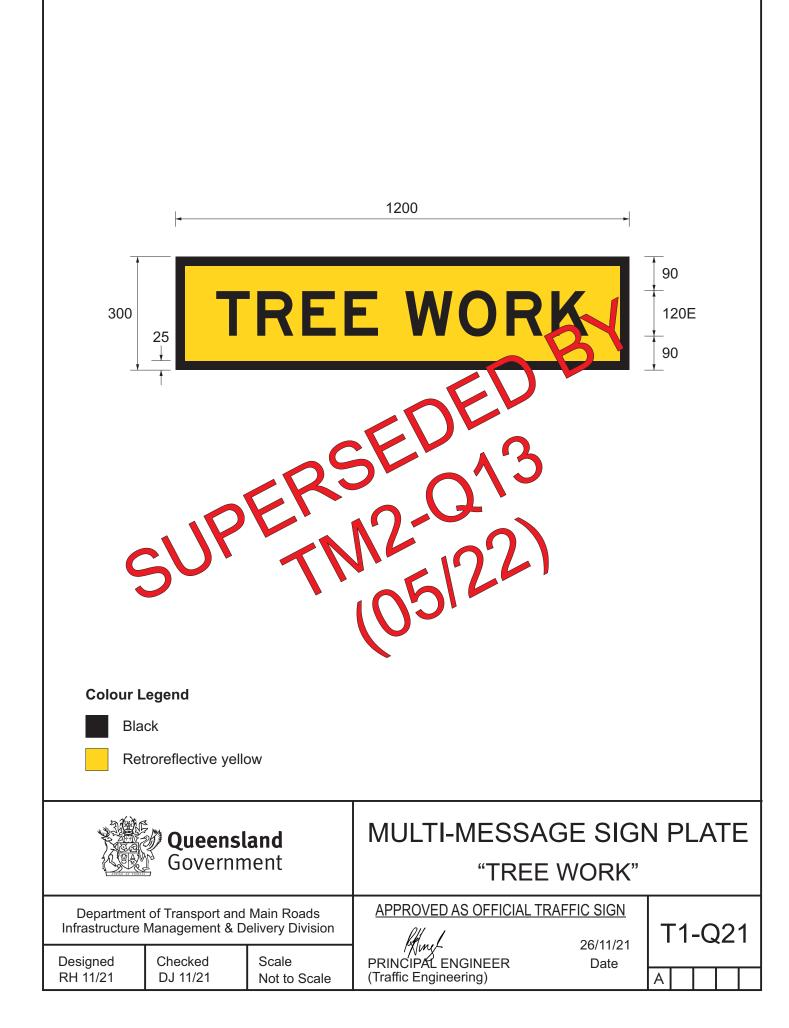
APPROVED AS OFFICIAL TRAFFIC SIGN

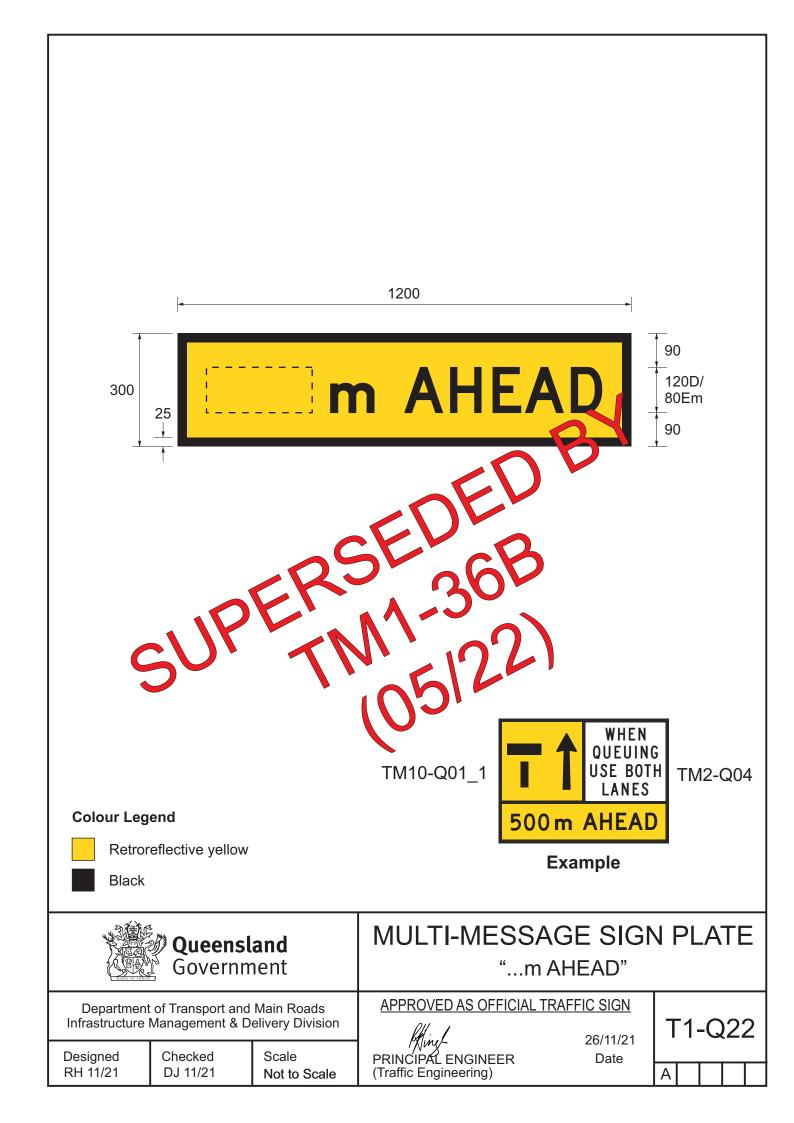
Department of Transport and Main Roads
Infrastructure Management & Delivery Division

Designed RH 08/21 Checked DJ 08/21 Scale Not to Scale PRINCIPAL ENGINEER (Traffic Engineering) 19/08/21 Date T1-Q19

4 | | |











Black



Retroreflective yellow



## MULTI-MESSAGE SIGN PLATE SITE ACCESS ONLY

APPROVED AS OFFICIAL TRAFFIC SIGN

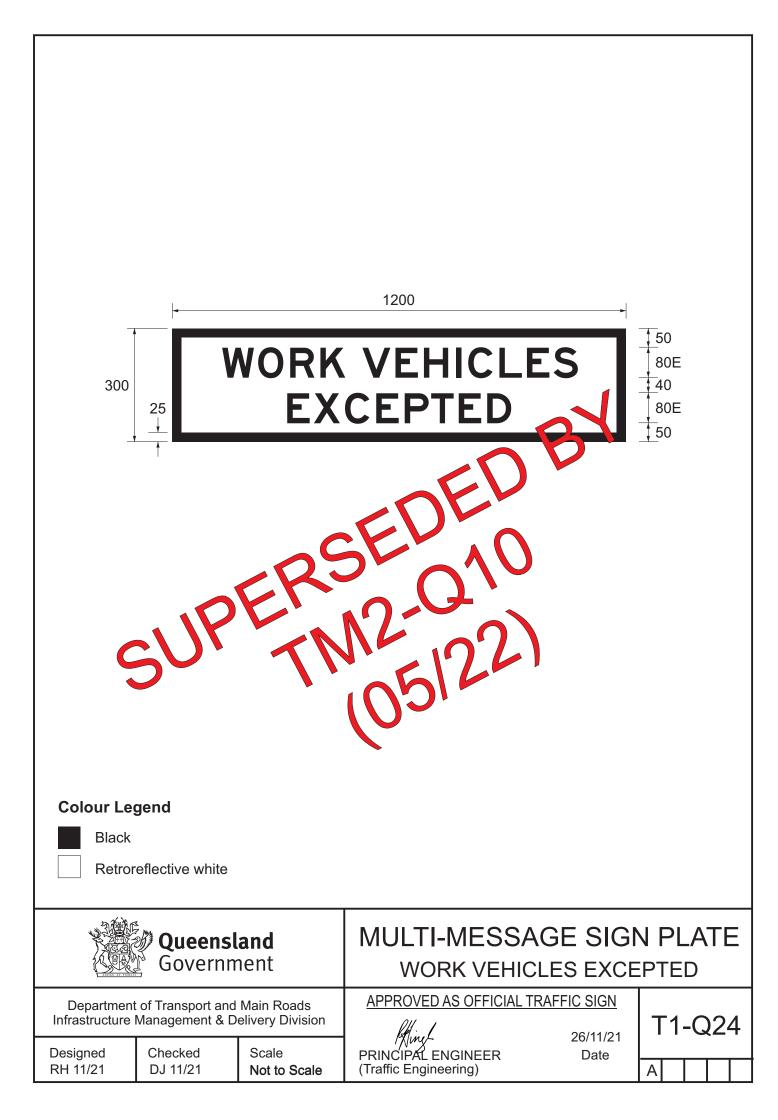
Department of Transport and Main Roads Infrastructure Management & Delivery Division

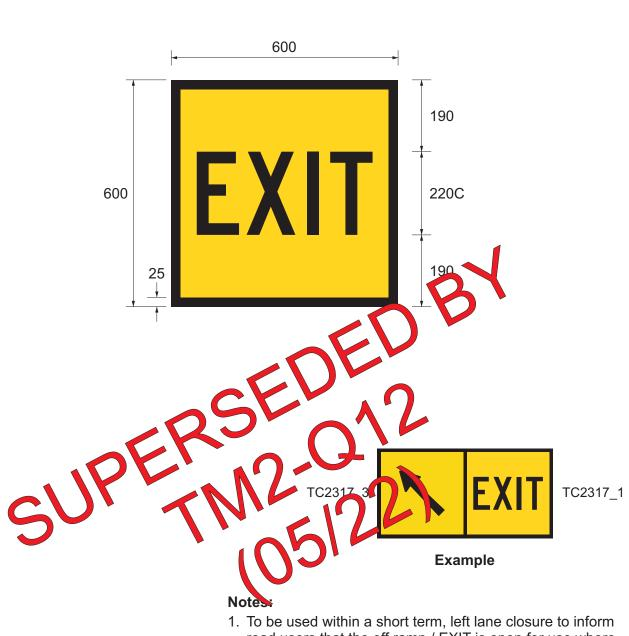
Designed RH 11/21

Checked DJ 11/21 Scale Not to Scale

PRINCIPAL ENGINEER (Traffic Engineering) 26/11/21 Date T1-Q23

Α





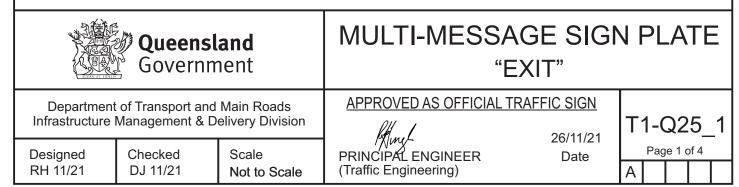


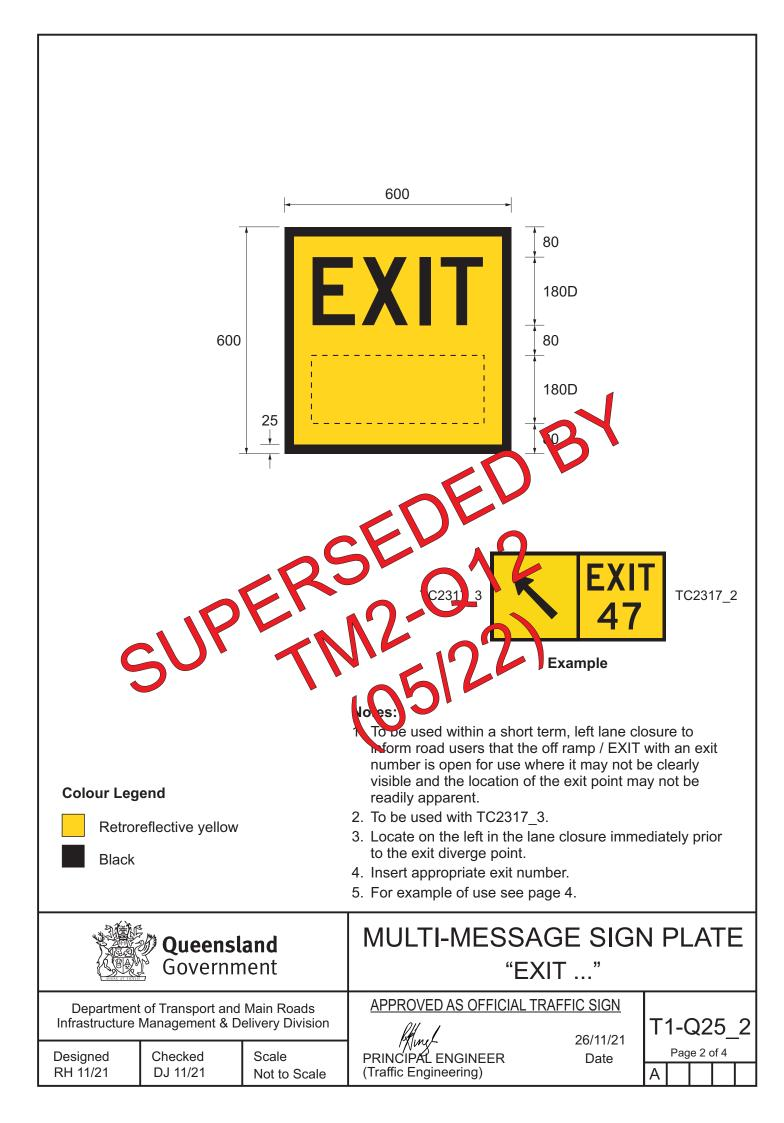
Retroreflective yellow

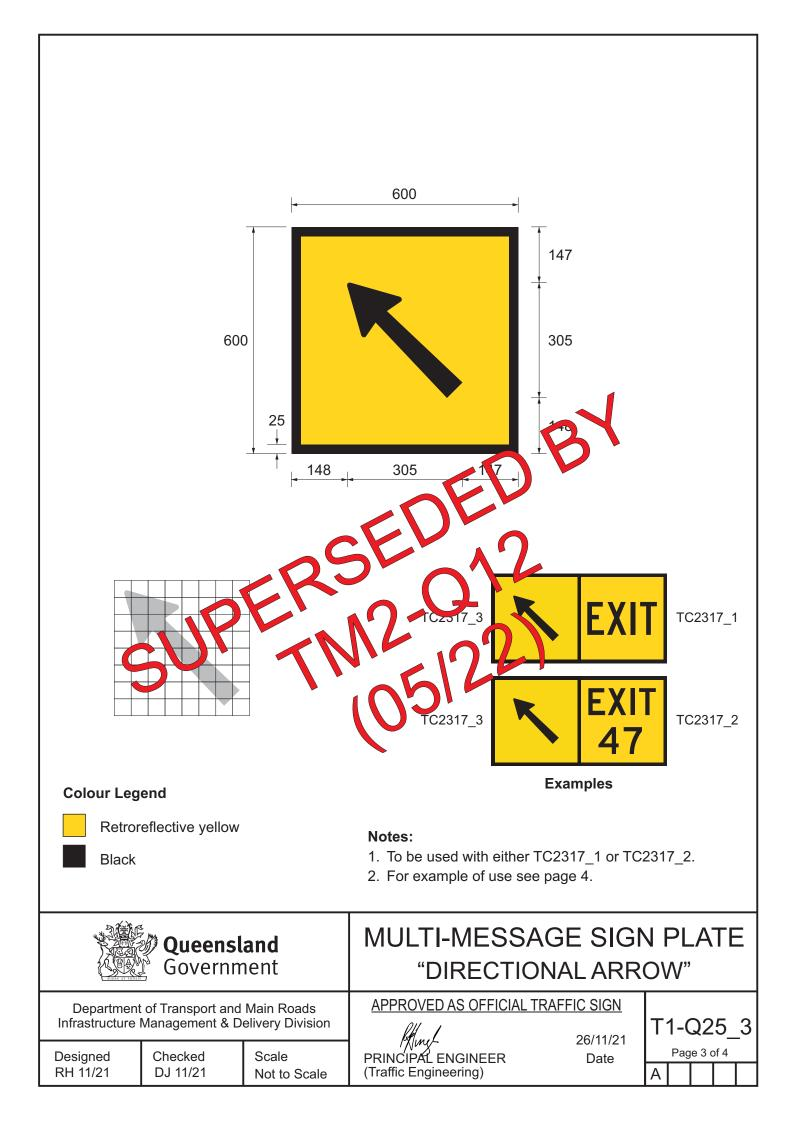


Black

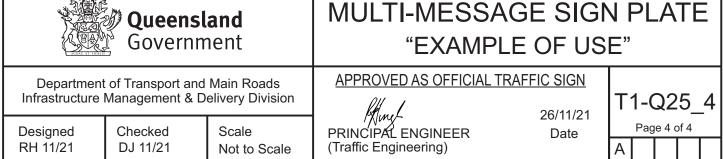
- To be used within a short term, left lane closure to inform road users that the off ramp / EXIT is open for use where it may not be clearly visible and the location of the exit point may not be readily apparent.
- 2. To be used with TC2317\_3.
- 3. Locate on the left in the lane closure immediately prior to the exit diverge point.
- 4. For example of use see page 4.













#### **Notes**

#### Colour Legend

LED yellow

Black (background)

- 1. This sign may be used to warn of a road closure ahead due to flooding.
- 2. The message may only be displayed while the road ahead is closed.
- 3. For larger message legend options with and without distance to the closure refer to pages 3 and 2 respectively.
- 4. \* Corners may vary to suit manufacturing process.
- 5. LED details are indicative and should be approved in accordance with standard display requirements on AS4852.
- 6. For enquiries about listed MRTS ITS specifications refer to ET TETS ITSDeviceTechnologies@tmr.qld.gov.au



WARNING SIGN
"ROAD CLOSED AHEAD"
"DUE TO FLOODING"

Department of Transport and Main Roads Infrastructure Management & Delivery Division

> PRINCIPAL ENGINEER (Traffic Engineering)

26/04/22 Date T1-Q26\_1
Page 1 of 3

Designed TV 10/15

Checked DJ 04/22 Scale Not to Scale NEER

APPROVED AS OFFICIAL TRAFFIC SIGN

ΔΙΙ





LED yellow

**Colour Legend** 



Black (background)

#### **Notes**

- 1. This sign may be used to warn of a road closure ahead due to flooding.
- 2. The message may only be displayed while the road ahead is closed.
- 3. For a message with a distance to the closure, refer to page 3.
- 4. \* Corners may vary to suit manufacturing process.
- 5. For smaller message legend option refer to page 1.
- 6. LED details are indicative and should be approved in accordance with standard display requirements on AS4852.

APPROVED AS OFFICIAL TRAFFIC SIGN

7. For enquiries about listed MRTS ITS specifications refer to ET\_TETS\_ITSDeviceTechnologies@tmr.qld.gov.au



WARNING SIGN "ROAD CLOSED AHEAD" "DUE TO FLOODING"

Department of Transport and Main Roads Infrastructure Management & Delivery Division

26/04/22 Date

T1-Q26 2 Page 2 of 3

Designed TV 10/15

Checked DJ 04/22 Scale Not to Scale PRINCIPAL ENGINEER (Traffic Engineering)



#### **Notes**

- 1. This sign may be used to warn of a road closure ahead at a distance due to flooding.
- 2. The message may only be displayed while the road ahead is closed.
- 3. Distance numeral may be varied as appropriate. e.g 1.
- 4. For a message without a distance to the closure, refer to page 2.
- 5. \* Corners may vary to suit manufacturing process.
- 6. LED details are indicative and should be approved in accordance with standard display requirements on AS4852.

APPROVED AS OFFICIAL TRAFFIC SIGN

7. For enquiries about listed MRTS ITS specifications refer to ET TETS ITSDeviceTechnologies@tmr.qld.gov.au



WARNING SIGN "ROAD CLOSED X km AHEAD" "DUE TO FLOODING"

Department of Transport and Main Roads Infrastructure Management & Delivery Division

> Scale Not to Scale

PRINCIPAL ENGINEER (Traffic Engineering)

26/04/22

T1-Q26 3 Page 3 of 3

Designed Checked DJ 04/22

Date

### TV 10/15

**Colour Legend** 

LED yellow

Black (background)







Retroreflective yellow



Black



TEMPORARY WARNING SIGN "ROAD CLOSED ... km AHEAD"

APPROVED AS OFFICIAL TRAFFIC SIGN

Department of Transport and Main Roads Infrastructure Management & Delivery Division

Designed Checked RH 9/95 DJ 11/17

Scale Not to Scale PRINCIPAL ENGINEER (Traffic Engineering)

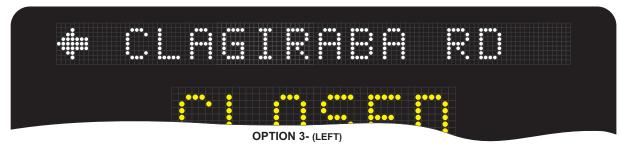
30/11/17 Date T2-4-Q02

A



**OPTION 1- (Both directions)** 





	a*	b	С	d	е	f	g	h#	r**
SIZE	A 1600	600	55	100	90	125	90	85	50
SIZE	В 2200	900	75	140	150	180	160	120	50

#### **Notes**

- 1. This sign may be used in advance of an intersection or crossroad to warn of a road closure on the side road.
- 2. Sign is to be blank when no flood warning is required.
- Insert appropriate road or street name. e.g CLAGIRABA RD.
- 4. \* Width of sign may vary to suit road name and number of direction arrows.
- 5. \*\* Corners may vary to suit manufacturing process.
- 6. LED details are indicative and should be approved in accordance with standard display requirements on AS4852.

APPROVED AS OFFICIAL TRAFFIC SIGN

7. For enquiries about listed MRTS ITS specifications refer to ET TETS ITSDeviceTechnologies@tmr.gld.gov.au

### Queensland Government

WARNING SIGN " (NAMED) ROAD CLOSED **DUE TO FLOODING**"

Department of Transport and Main Roads Infrastructure Management & Delivery Division

PRINCIPAL ENGINEER (Traffic Engineering)

26/04/22

T2-4-Q03

Designed TV 11/15

**Colour Legend** 

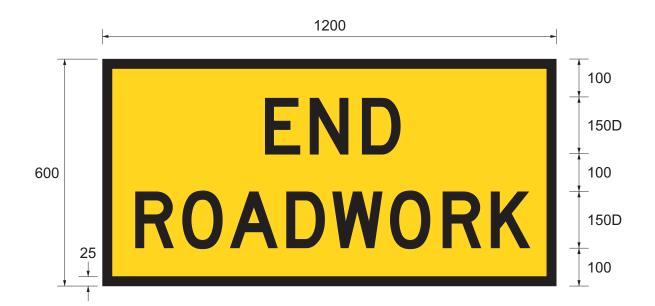
LED yellow

LED white

Black (background)

Checked DJ 04/22

Scale Not to Scale Date





Retroreflective yellow



Black

#### Notes:

- 1. This multi-message sign has been developed to fit across the two (600x600) panels of a multi message frame.
- 2. It may be used in lieu of TC1170 where a speed reinstatement on the same sign is not required.

APPROVED AS OFFICIAL TRAFFIC SIGN



## MULTI MESSAGE SIGN PLATE "END ROADWORK"

Department of Transport and Main Roads Infrastructure Management & Delivery Division

Designed RH 06/17

Checked DJ 06/17 Scale Not to Scale PRINCIPAL ENGINEER (Traffic Engineering) 29/06/17 Date T2-16-Q01

A





Black



Designed

RH 9/95

Retroreflective yellow



TEMPORARY SIGN "ROAD CLOSED AHEAD"

APPROVED AS OFFICIAL TRAFFIC SIGN

Department of Transport and Main Roads Infrastructure Management & Delivery Division

> Checked JD 9/95

Scale Not to Scale PRINCIPAL ENGINEER (Traffic Engineering) 14/12/16 Date T2-Q01

AB





Retroreflective yellow



Black



TEMPORARY WARNING SIGN "ROAD CLOSED ... km AHEAD"

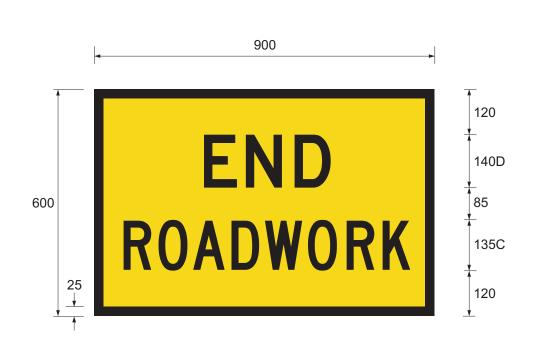
APPROVED AS OFFICIAL TRAFFIC SIGN

Department of Transport and Main Roads Infrastructure Management & Delivery Division

Designed RH 9/95 Checked JD 9/95 Scale Not to Scale PRINCIPAL ENGINEER (Traffic Engineering)

01/07/16 Date T2-Q02

A B C





Black



Retroreflective yellow



### TEMPORARY SIGN "END ROADWORK"

APPROVED AS OFFICIAL TRAFFIC SIGN

Department of Transport and Main Roads Infrastructure Management & Delivery Division

Designed RH 9/95 Checked JD 9/95 Scale Not to Scale PRINCIPAL ENGINEER (Traffic Engineering) 01/07/16 Date T2-Q03



	а	b	С	d	е	f	g
T2-Q06A	900	600	125	120D	120C	110	25
T2-Q06B	1200	900	160	200D	200B	180	25

- Black (legend and border)
- Fluorescent/retroreflective red or orange (background)

#### Notes:

- 1. This sign may be used where surveyors are working on or are visible from the road.
- This sign may be constructed using flexible material, provided performance requirements for roadworks signage in Part 3 of the Manual of Uniform Traffic Control Devices (MUTCD) are met.

APPROVED AS OFFICIAL TRAFFIC SIGN

3. T2-Q06A sign illustrated.



### **TEMPORARY WARNING SIGN**

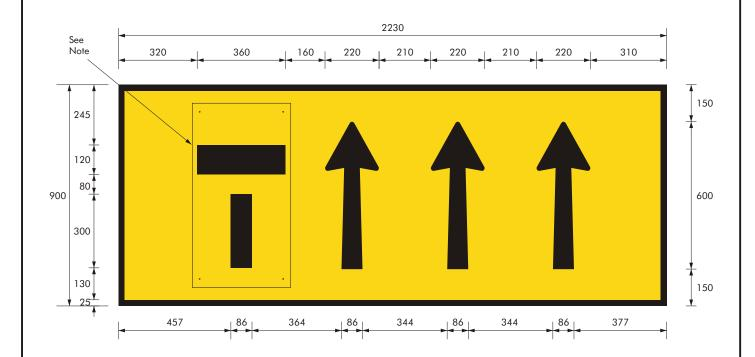
"SURVEYORS AHEAD"

Department of Transport and Main Roads Infrastructure Management & Delivery Division

Designed RH 06/06

Checked KB 06/06 Scale Not to Scale PRINCIPAL ENGINEER (Traffic Engineering) 01/07/16 Date T2-Q06

ABCDE



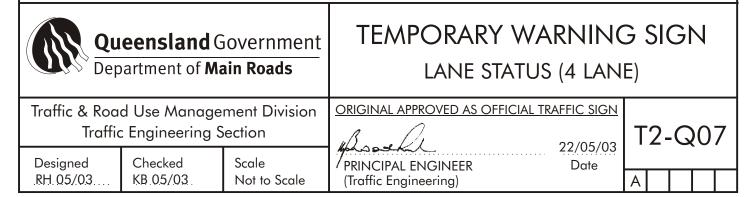
**Note:** 3 separate plates with the symbol - as shown are to be supplied complete with mounting holes for 4 plate positions, screw & wing nuts to cover existing arrows.

## **Colour Legend**

Retroreflective yellow



Black





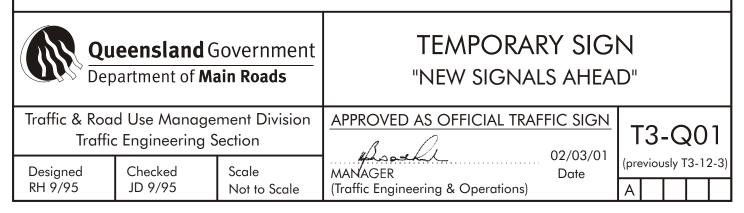
	а	b	С	d	е	f	g
T3-Q01A	900	600	25	80	100EM	70	100EM
T3-Q01B	1200	750	25	95	140EM	70	140EN




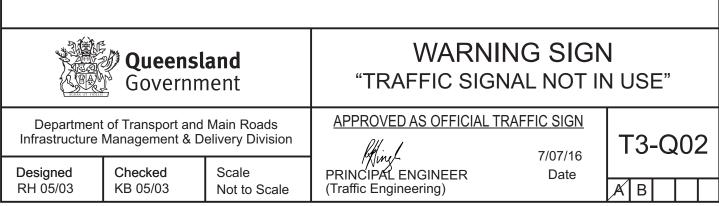
Black




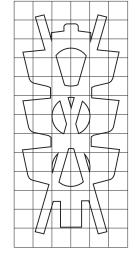
Retroreflective yellow













Retroreflective yellow



TEMPORARY SIGN "SIGNALS UNDER REPAIR"

Department of Transport and Main Roads Infrastructure Management & Delivery Division

Designed RH 05/03

Checked KB 05/03 Scale Not to Scale PRINCIPAL ENGINEER (Traffic Engineering)

APPROVED AS OFFICIAL TRAFFIC SIGN

7/07/16 Date T3-Q03

A B






Black



Retroreflective fluorescent yellow



"SMOKE HAZARD"

PRINCIPAL ENGINEER

04/03/19 Date

T4-6-Q01

C

Designed TV 7/14

Checked DJ 03/19

Scale Not to Scale

(Traffic Engineering)

B



Retroreflective white (legend)

Retroreflective red (background)



## WARNING SIGN "DANGER GAS NO SMOKING"

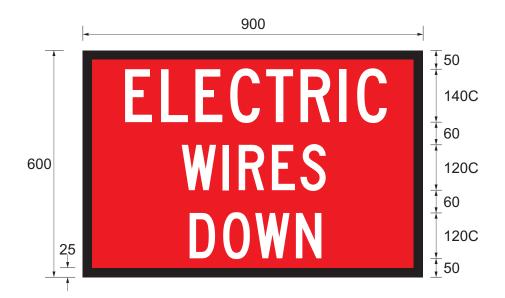
APPROVED AS OFFICIAL TRAFFIC SIGN

Department of Transport and Main Roads Infrastructure Management & Delivery Division

Designed RH 07/03

Checked KB 08/04 Scale Not to Scale PRINCIPAL ENGINEER (Traffic Engineering) 11/07/16 Date T4-Q03

A B C



Retroreflective white
Retroreflective red

Black

#### **Notes**

- 1. This ELECTRIC WIRES DOWN sign shall only be used for emergency purposes where, for example, electricity wires pose a danger to road users or the public.
- 2. For a multi-message option refer to TM4-Q01.

APPROVED AS OFFICIAL TRAFFIC SIGN



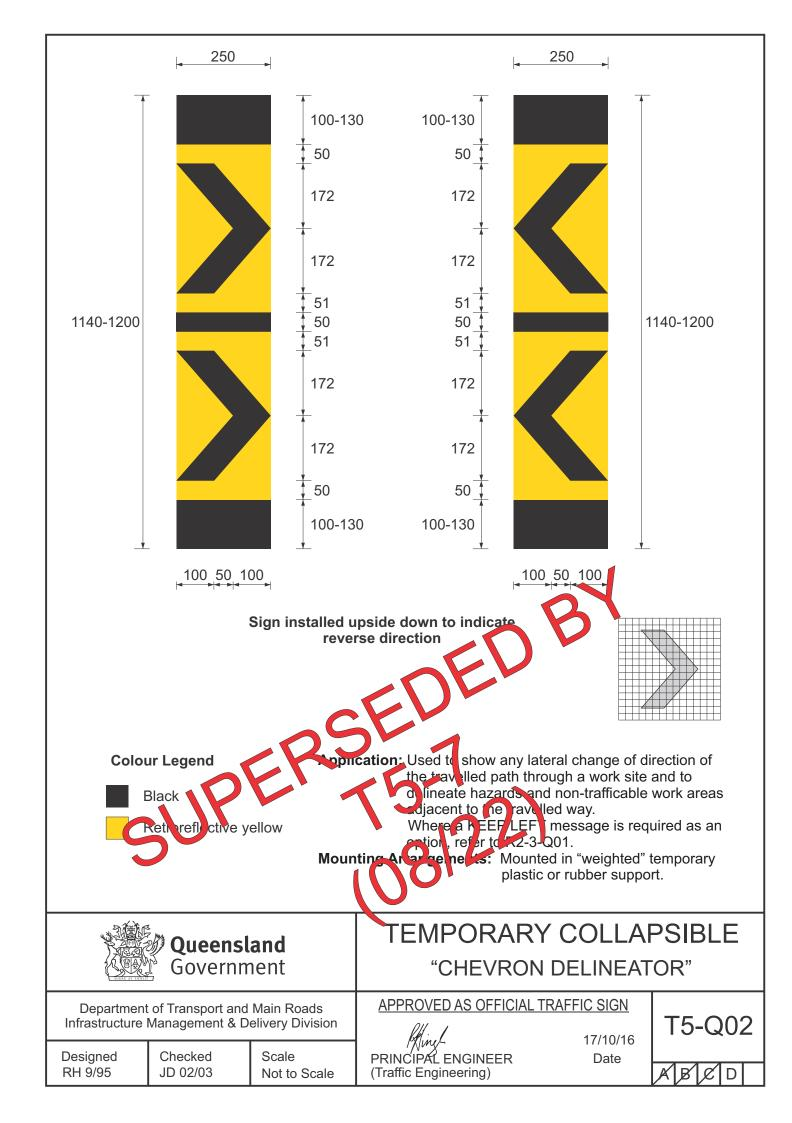
## TEMPORARY SIGN "ELECTRIC WIRES DOWN"

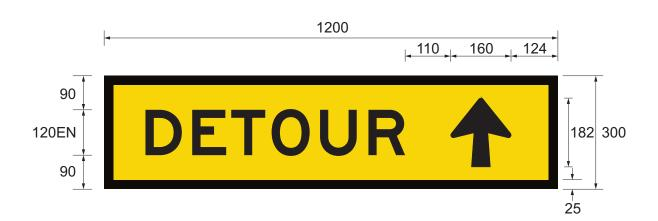
Department of Transport and Main Roads Infrastructure Management & Delivery Division


Designed TV 5/16

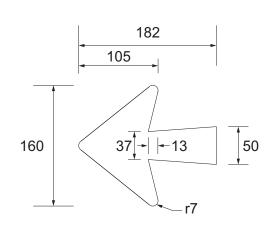
Checked DJ 05/21 Scale Not to Scale PRINCIPAL ENGINEER (Traffic Engineering) 25/5/21 Date T4-Q04

ABCD









Retroreflective yellow (background)



Black (legend, symbol)

## Notes:

- This temporary sign shall only be used as a reassurance sign along a lengthy side track or diversion that has left the normal roadway to bypass an obstruction.
- 2. This sign shall only be used in conjunction with advance T5-1.
- 3. It should usually be used with T1-6 (DETOUR AHEAD) temporary signs.



TEMPORARY SIGN "DETOUR REASSURANCE"

Department of Transport and Main Roads Infrastructure Management & Delivery Division

Designed TV 5/11

Checked DJ 5/11 Scale Not to Scale Kling

APPROVED AS OFFICIAL TRAFFIC SIGN

PRINCIPAL ENGINEER (Traffic Engineering)

11/07/16 Date T5-Q03

A B





Black



Retroreflective yellow

## Notes

- 1. \* Sign size may vary but shall be at least 1020mm in length and be at least 250mm in height.
- 2. The sign is to be used in accordance with the Heavy Vehicle (Vehicle Standards) National Regulation.



# TEMPORARY SIGN "ROAD TRAIN"

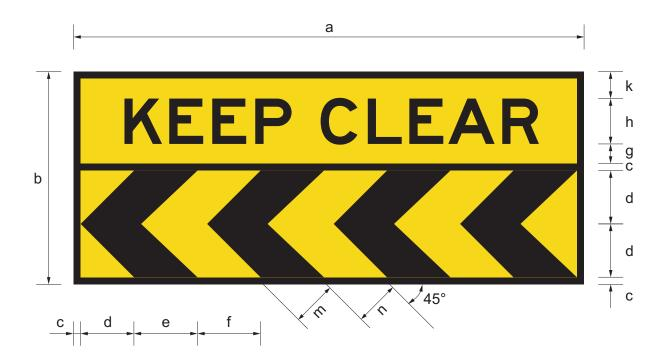
APPROVED AS OFFICIAL TRAFFIC SIGN

Department of Transport and Main Roads Infrastructure Management & Delivery Division

Designed Character Charact

Checked JD 9/95 Scale Not to Scale PRINCIPAL ENGINEER (Traffic Engineering) 11/07/16 Date T6-Q01

A B Ø D



		а	b	С	d	е	f	g	h	k	m	n
Α	. 12	200	600	20	155	145	142	55	120E	75	102	103
В	18	300	750	25	188	224	222	69	160E	95	158	157

Black

Retroreflective yellow



# TEMPORARY SIGN "KEEP CLEAR"

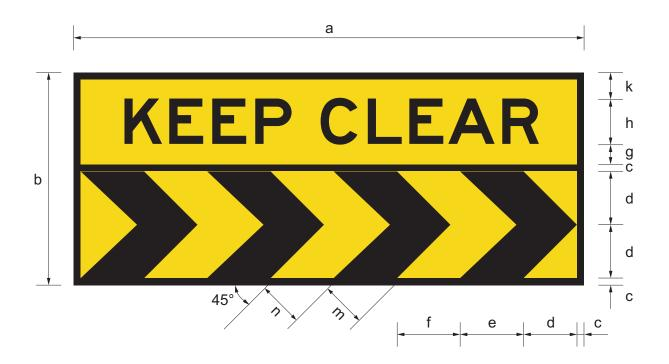
APPROVED AS OFFICIAL TRAFFIC SIGN

Department of Transport and Main Roads Infrastructure Management & Delivery Division

Designed Checked RH 9/95 KB 07/03

Checked Scale
KB 07/03 Not to Scale

PRINCIPAL ENGINEER (Traffic Engineering) 16/08/13 Date T6-Q02(L) Page 1 of 2



	а	b	С	d	е	f	g	h	k	m	n
Α	1200	600	20	155	145	142	55	120E	75	102	103
В	1800	750	25	188	224	222	69	160E	95	158	157

Black

Retroreflective yellow



# TEMPORARY SIGN "KEEP CLEAR"

Department of Transport and Main Roads
Infrastructure Management & Delivery Division

APPROVED AS OFFICIAL TRAFFIC SIGN

OIL 1

Designed Checked Scale RH 9/95 KB 07/03 Not to Scale

PRINCIPAL ENGINEER (Traffic Engineering) 16/08/13 Date T6-Q02(R) Page 2 of 2





Black



Retroreflective yellow



# TEMPORARY SIGN "OVERSIZE"

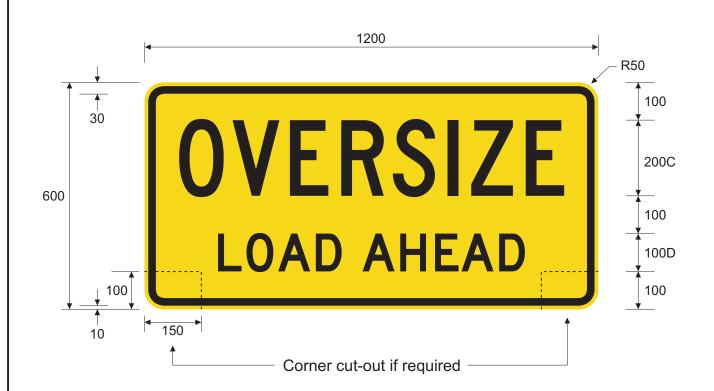
APPROVED AS OFFICIAL TRAFFIC SIGN

Department of Transport and Main Roads Infrastructure Management & Delivery Division

Designed RH 9/95

Checked JD 9/95 Scale Not to Scale PRINCIPAL ENGINEER (Traffic Engineering) 11/07/16 Date T6-Q03

**A** B □





Black



Retroreflective yellow



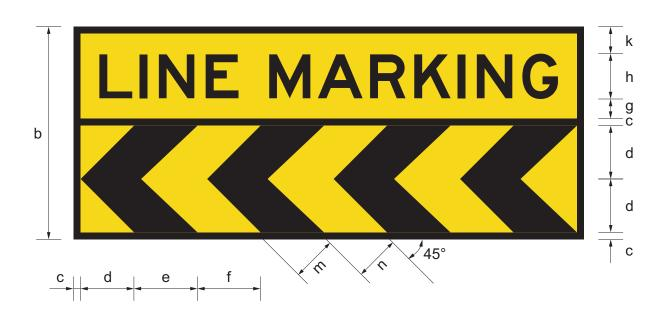
## TEMPORARY SIGN "OVERSIZE LOAD AHEAD"

APPROVED AS OFFICIAL TRAFFIC SIGN

Department of Transport and Main Roads Infrastructure Management & Delivery Division

Designed RH 9/95 Checked JD 9/95 Scale Not to Scale PRINCIPAL ENGINEER (Traffic Engineering) 11/07/16 Date T6-Q04

В



	а	b	С	d	е	f	g	h	k	m	n
Α			_		_	l		120E	_		
В	1800	750	25	188	224	222	69	160E	95	158	157



Retroreflective yellow



# TEMPORARY SIGN "LINE MARKING"

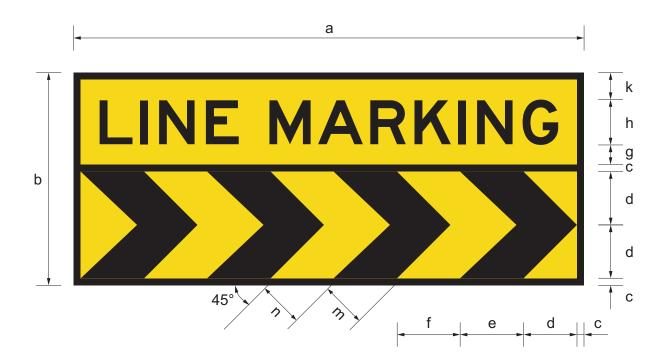
APPROVED AS OFFICIAL TRAFFIC SIGN

Department of Transport and Main Roads Infrastructure Management & Delivery Division

Designed Checked RH 10/02 KB 10/02

Scale Not to Scale PRINCIPAL ENGINEER (Traffic Engineering) 16/08/13 Date T6-Q06(L)
Page 1 of 2

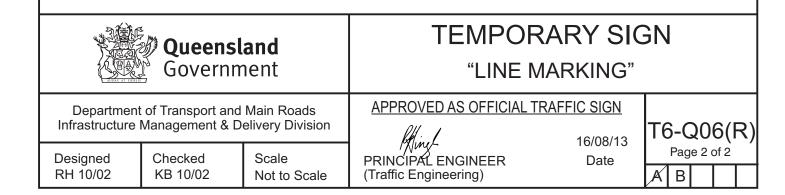
В



	а	b	С	d	е	f	g	h	k	m	n
Α	1200	600	20	155	145	142	55	120E	75	102	103
В	1800	750	25	188	224	222	69	160E	95	158	157













Retroreflective yellow



## **TEMPORARY SIGN** "LINE MARKING"

APPROVED AS OFFICIAL TRAFFIC SIGN

Department of Transport and Main Roads Infrastructure Management & Delivery Division

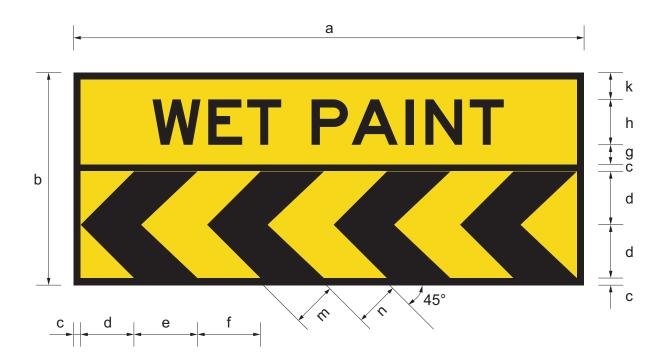
Designed RH 04/02 Checked KB 04/02

Scale Not to Scale PRINCIPAL ENGINEER (Traffic Engineering)

11/07/16 Date

T6-Q07

В



	а	b	С	d	е	f	g	h	k	m	n
Α	1200	600	20	155	145	142	55	120E	75	102	103
В	1800	750	25	188	224	222	69	160E	95	158	157

## Notes:



Designed

RH 05/03

Black



- 1. Specify chevron left or right (L or R).
- 2. For use on intermediate vehicles "LINE MARKING" (T6-Q06) is required on leading and trailing vehicles.
- 3. When vehicle is equipped with an illuminated flashing arrow sign the chevron is not required and "WET PAINT" only sign can be used as an alternative. This also applies to "LINE MARKING" (T6-Q07) at the dimension above.

APPROVED AS OFFICIAL TRAFFIC SIGN



## **TEMPORARY SIGN** "WET PAINT"

Department of Transport and Main Roads Infrastructure Management & Delivery Division

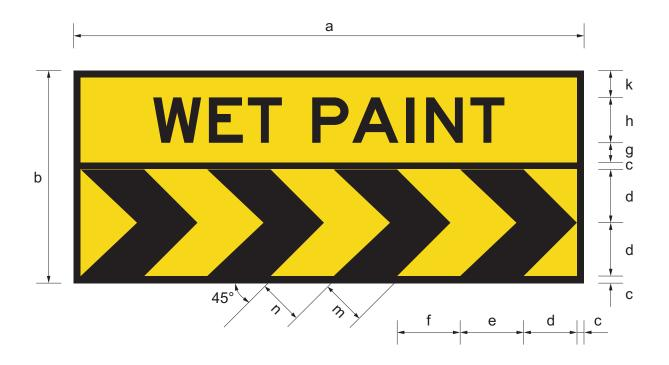
> Checked Scale KB 05/03 Not to Scale

PRINCIPAL ENGINEER (Traffic Engineering)

11/07/16

T6-Q08(L) Page 1 of 2

Date BIC



	а	b	С	d	е	f	g	h	k	m	n
Α	1200	600	20	155	145	142	55	120E	75	102	103
В	1800	750	25	188	224	222	69	160E	95	158	157

## Notes:



Black



Retroreflective yellow

- 1. Specify chevron left or right (L or R).
- 2. For use on intermediate vehicles "LINE MARKING" (T6-Q06) is required on leading and trailing vehicles.
- 3. When vehicle is equipped with an illuminated flashing arrow sign the chevron is not required and "WET PAINT" only sign can be used as an alternative. This also applies to "LINE MARKING" (T6-Q07) at the dimension above.

APPROVED AS OFFICIAL TRAFFIC SIGN



## **TEMPORARY SIGN**

"WET PAINT"

Department of Transport and Main Roads Infrastructure Management & Delivery Division

Designed RH 05/03

Checked KB 05/03

Scale Not to Scale PRINCIPAL ENGINEER (Traffic Engineering)

11/07/16 Date

T6-Q08(R) Page 2 of 2

B



	а	b	С	d	е	f	g	h	r
SIZE A	1000	350	5	15	45	80C	50	80D	25
SIZE B	1200	500	10	30	90	100C	60	100D	50

Retroreflective white

Retroreflective yellow



**Black** 

#### **Notes**

1. This vehicle mounted sign is to be installed on pilot vehicles in use at road work sites.

APPROVED AS OFFICIAL TRAFFIC SIGN

2. This sign should be used with T1-Q13.



**INFORMATION SIGN** "PILOT VEHICLE DO NOT OVERTAKE"

Department of Transport and Main Roads Infrastructure Management & Delivery Division

Designed TV 9/13

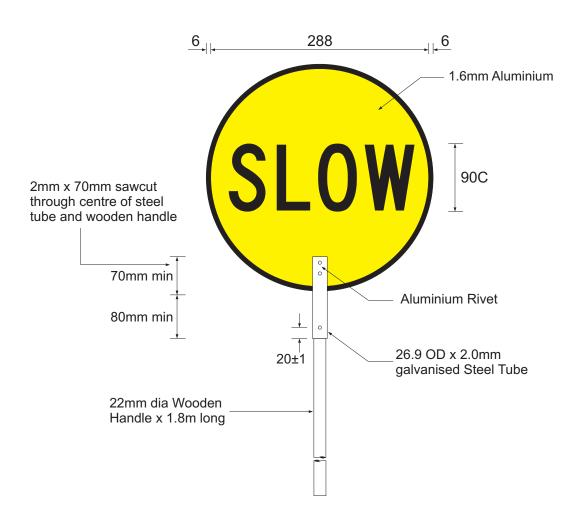
Checked DJ 9/13

Scale Not to Scale PRINCIPAL ENGINEER (Traffic Engineering)

11/07/16 Date

T6-Q09

В





Retroreflective yellow



Black

## Notes:

- 1. Wooden handle to extend to top of steel tube.
- 2. For other side of sign on STOP/SLOW banner, refer R6-Q02.
- 3. Tube, handle and rivets to be smooth and free of sharp edges.

APPROVED AS OFFICIAL TRAFFIC SIGN



REGULATORY SIGN
"STOP/SLOW HAND BANNER"
(SMALL)

Department of Transport and Main Roads Infrastructure Management & Delivery Division

Miny.

16/06/16 Date T7-1-Q01

Designed TV 6/16

Checked DJ 6/16 Scale Not to Scale PRINCIPAL ENGINEER (Traffic Engineering)

А





Retroreflective yellow



Black

## Notes

- 1. This sign should be used where the route for pedestrians across incomplete works could be hazardous because of roughness, level differences, or loose or other surface material.
- 2. Pedestrians (arrow) T8-2 may be used in conjunction with this sign.
- 3. For a single sign option incorporating (arrow) PEDESTRIANS refer to T8-1-Q02.
- 4. Where a smaller size may be preferred, refer to standard sign T8-1.

APPROVED AS OFFICIAL TRAFFIC SIGN



# TEMPORARY SIGN "PEDESTRIANS WATCH YOUR STEP"

Department of Transport and Main Roads Infrastructure Management & Delivery Division

Designed TV 01/16

Checked DJ 01/16

Scale Not to Scale PRINCIPAL ENGINEER (Traffic Engineering) 11/07/16 Date T8-1-Q01

A B







Retroreflective yellow



Black

## Notes

- 1. This sign should be used where the route for pedestrians across incomplete works could be hazardous because of roughness, level differences, or loose or other surface material and where it is necessary to direct pedestrians via particular path.
- 2. Use left or right option as appropriate.
- 3. Where separated use with a T8-2 may be required, refer to standard sign T8-1 and T8-1-Q01 as appropriate.



TEMPORARY SIGN

"PEDESTRIANS
WATCH YOUR STEP"

Department of Transport and Main Roads Infrastructure Management & Delivery Division

Designed TV 01/16

Checked DJ 01/16

Scale Not to Scale APPROVED AS OFFICIAL TRAFFIC SIGN

Minel RINCIPAL EN

PRINCIPAL ENGINEER (Traffic Engineering) 11/07/16 Date T8-1-Q02

A B





Retroreflective yellow



Black

## **Notes**

- 1. This sign shall be used where works make it necessary to deny use of the footpath on one side of the road.
- 2. Pedestrians (arrow) T8-2 shall be used in conjunction with this sign.
- 3. For a single sign option incorporating (arrow) PEDESTRIANS refer to T8-3-Q02.
- 4. Where a smaller size may be preferred, refer to standard sign T8-3.



## **TEMPORARY SIGN** "USE OTHER FOOTPATH"

Department of Transport and Main Roads Infrastructure Management & Delivery Division

Designed Checked TV 01/16

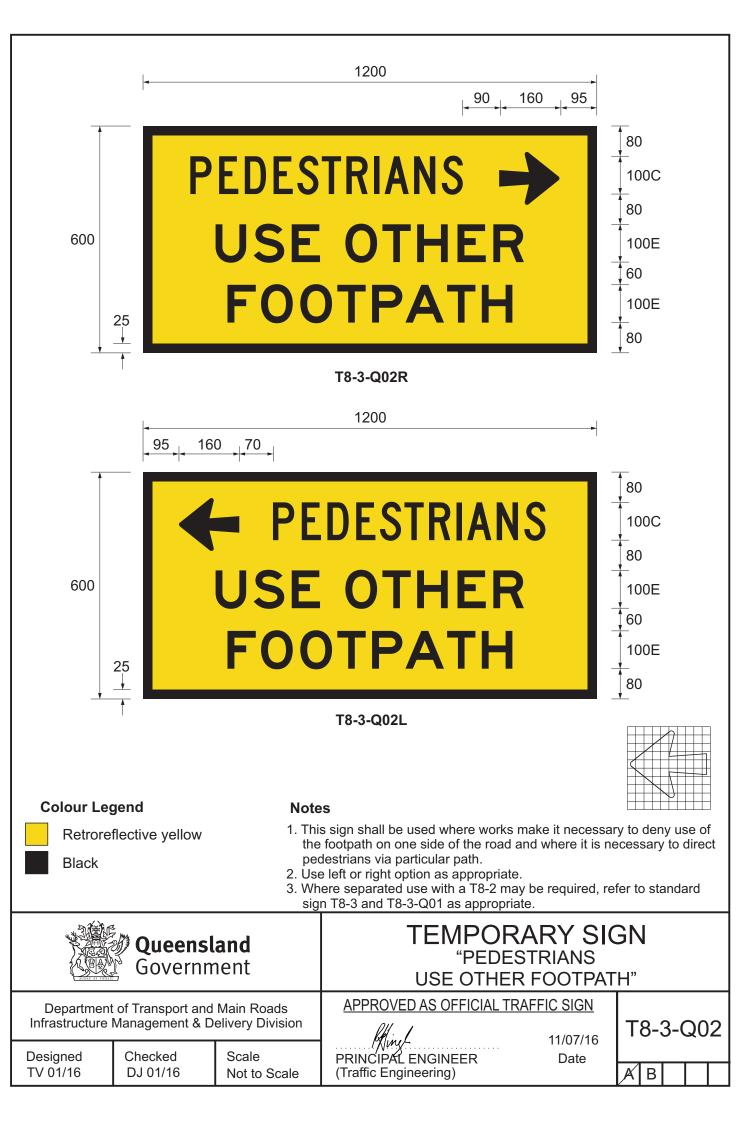
DJ 01/16

Scale Not to Scale APPROVED AS OFFICIAL TRAFFIC SIGN

PRINCIPAL ENGINEER (Traffic Engineering)

11/07/16 Date

T8-3-Q01





	а	b	С	d	е	f
SIZE A	900	600	25	130	120D	100
SIZE B	1200	600	25	110	140D	100

Retroreflective white



Black

## **Notes**

- 1. This sign shall be used at a footpath which is not in use and shall be used with barriers / fencing.
- 2. For bikeway closures refer to T8-4-Q02.



**TEMPORARY SIGN** "FOOTPATH CLOSED"

Department of Transport and Main Roads Infrastructure Management & Delivery Division

Designed TV 01/16

Checked DJ 01/16

Scale Not to Scale APPROVED AS OFFICIAL TRAFFIC SIGN

PRINCIPAL ENGINEER (Traffic Engineering)

11/07/16 Date

T8-4-Q01



	а	b	С	d	е	f
SIZE A	900	600	25	130	120DN	100
SIZE B	1200	600	25	110	140DN	100

Retroreflective white



Black

#### **Notes**

1. This sign shall be used at a bike path which is not in use and shall be used with barriers / fencing.

APPROVED AS OFFICIAL TRAFFIC SIGN

2. For footpath closures refer to T8-4-Q01.



## **TEMPORARY SIGN** "BIKEWAY CLOSED"

Department of Transport and Main Roads Infrastructure Management & Delivery Division

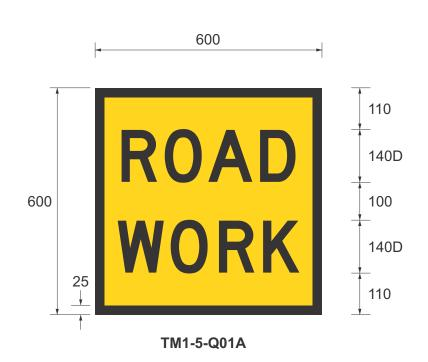
Designed Checked TV 01/16


DJ 01/16

Scale Not to Scale PRINCIPAL ENGINEER (Traffic Engineering)

11/07/16 Date

T8-4-Q02



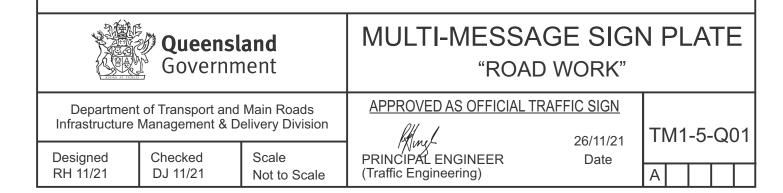




Retroreflective yellow



Black







Black



Retroreflective yellow



# MULTI-MESSAGE SIGN PLATE "PLANT AHEAD"

Department of Transport and Main Roads Infrastructure Management & Delivery Division

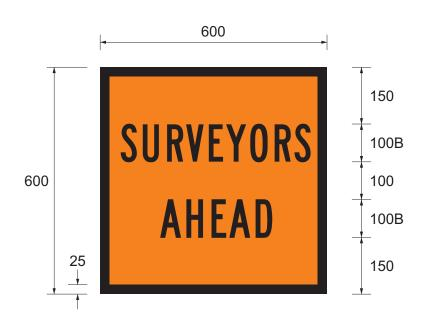
Designed RH 11/21

Checked DJ 11/21 Scale Not to Scale PRINCIPAL ENGINEER (Traffic Engineering)

APPROVED AS OFFICIAL TRAFFIC SIGN

26/11/21 Date TM1-27-Q01

A |



Black (legend)

Fluorescent orange (background)



# MULTI-MESSAGE SIGN PLATE "SURVEYORS AHEAD"

Department of Transport and Main Roads Infrastructure Management & Delivery Division

Designed Checked RH 05/21 DJ 05/21

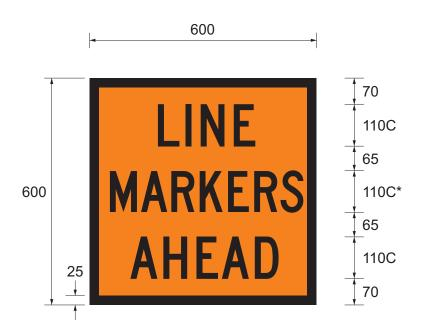
Scale

PRINCIPAL ENGINEER (Traffic Engineering)

APPROVED AS OFFICIAL TRAFFIC SIGN

18/05/21 Date TM1-37-Q01

4 | |

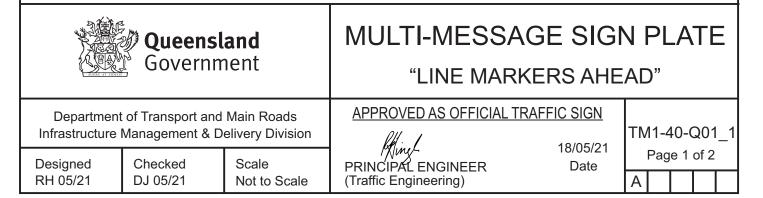


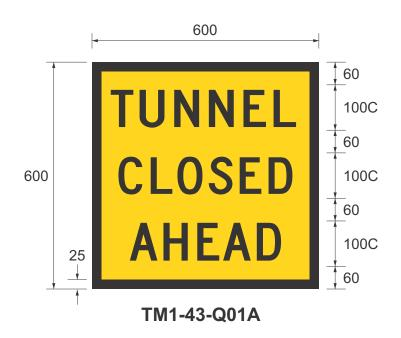
Note: \* Reduce character spacing by 10%.

## **Colour Legend**

Black (legend and border)

Fluorescent retroreflective orange (background)









Retroreflective yellow



Black

**Note:** This sign may be used as part of a multi-message sign where a tunnel has been closed and traffic is required to use alternate routes.



MULTI MESSAGE SIGN PLATE "TUNNEL CLOSED AHEAD"

Department of Transport and Main Roads Infrastructure Management & Delivery Division

Designed RH 05/24

Checked DJ 05/24 Scale Not to Scale PRINCIPAL ENGINEER (Traffic Engineering Practice)

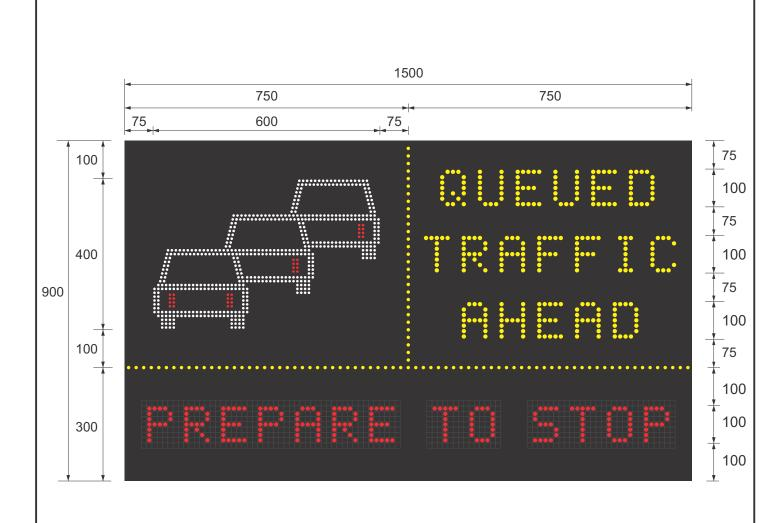
APPROVED AS OFFICIAL TRAFFIC SIGN

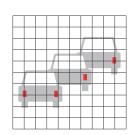
17/05/24

Date \_\_

TM1-43-Q01

A | | |





White LED



Red LED



Yellow LED



Black (Background)

## Notes

- 1. This sign is used in advance of roadworks to warn of the potential of gueued traffic at roadworks.
- 2. LED details are indicative only and should be developed in accordance with standard display requirements in AS4852.
- 3. Electronic display sizes are indicative minimums only and this image may be reproduced on a larger VMS.
- 4. For MRTS specifications contact the technical publications team by emailing: <a href="mailto:mr.techdocs@tmr.qld.gov.au">mr.techdocs@tmr.qld.gov.au</a>



Department of Transport and Main Roads Infrastructure Management & Delivery Division

Designed TV 06/16

Checked DJ 08/24 Scale Not to Scale

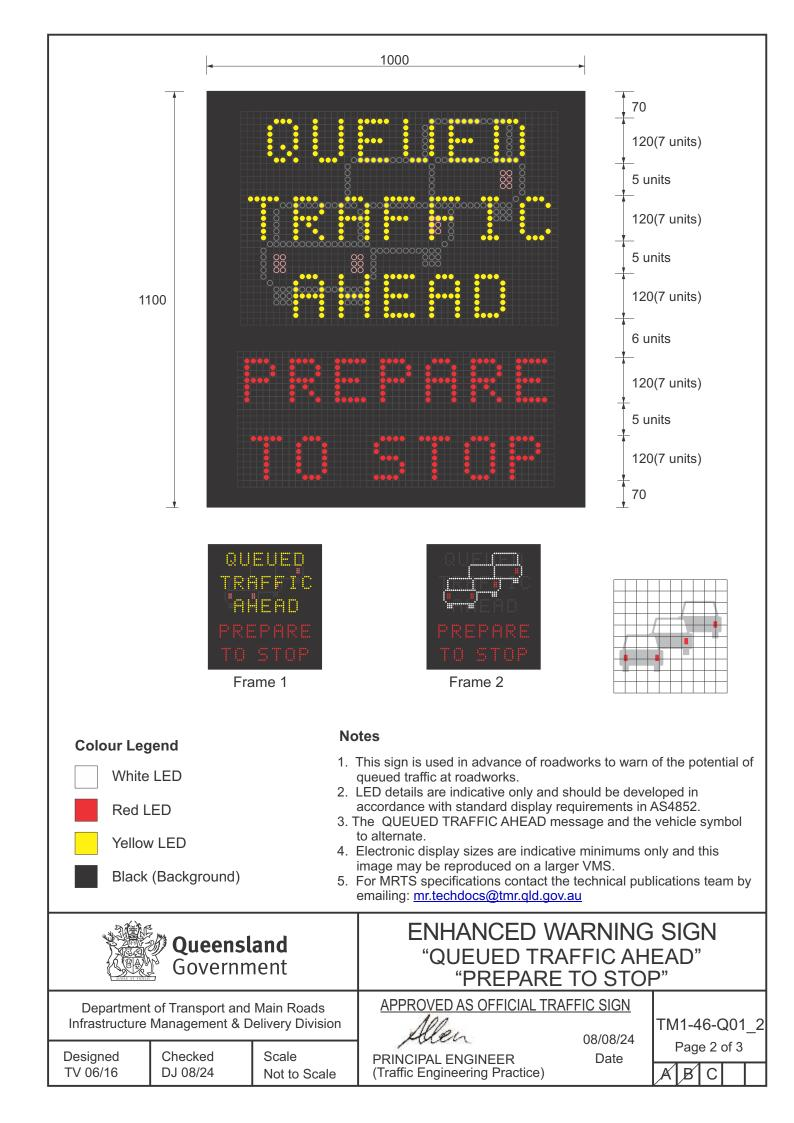
## ENHANCED WARNING SIGN "QUEUED TRAFFIC AHEAD" "PREPARE TO STOP"

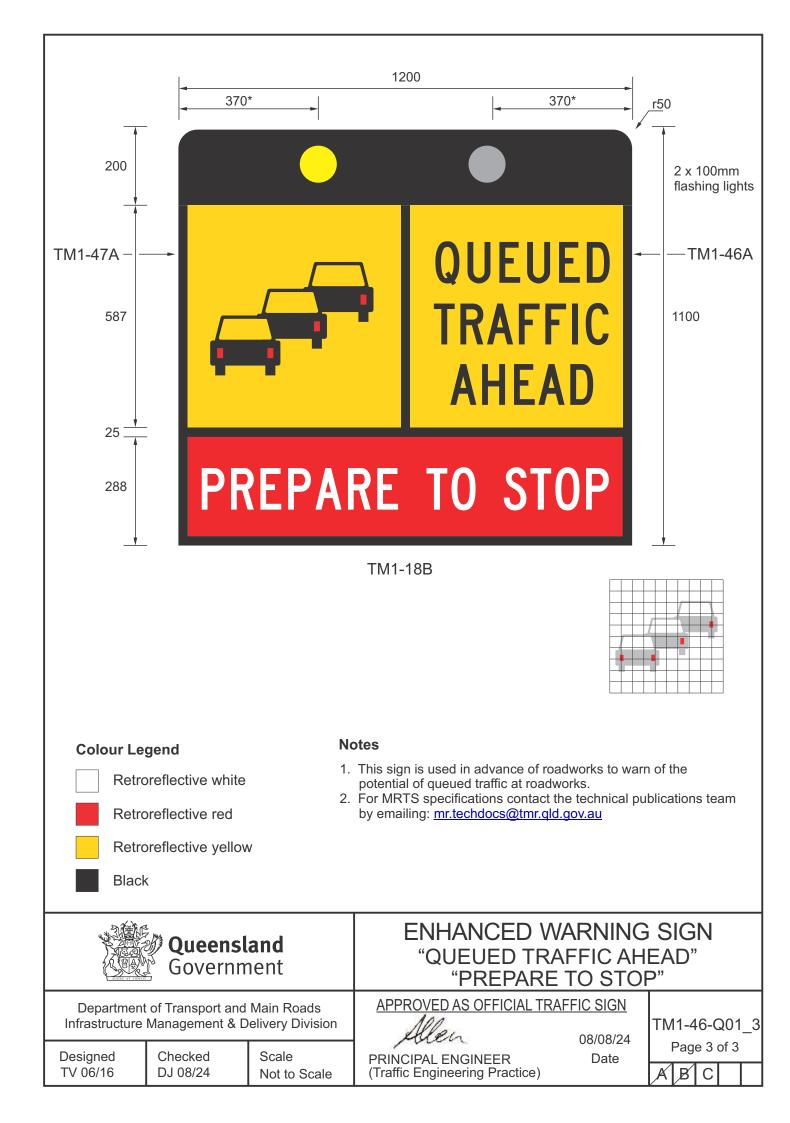
APPROVED AS OFFICIAL TRAFFIC SIGN

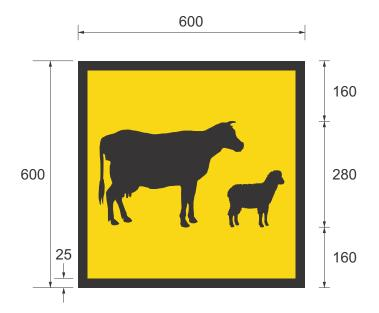
Allen

PRINCIPAL ENGINEER (Traffic Engineering Practice) 08/08/24 Date TM1-46-Q01\_1 Page 1 of 3

A B C









**Example use** 



Retroreflective yellow



Black

#### Notes:

- 1. This multi message sign may be used in conjunction with TM1-50-Q01\_3, to temporarily warn of wandering animals. See example.
- 2. For a more appropriate alternative wandering animal symbol option, refer to page 2.
- 3. Where a temporary "boxed edge" type sign option is preferable or more convenient to that of a multi-message option, refer to TC2084.



## MULTI MESSAGE SIGN PLATE

"WANDERING ANIMALS - SYMBOL (COW-SHEEP)"

Department of Transport and Main Roads Infrastructure Management & Delivery Division

Designed RH 08/21 Checked JP 02/23

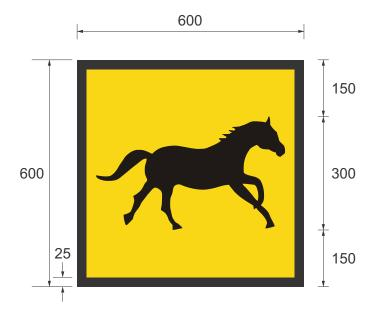
Scale Not to Scale PRINCIPAL ENGINEER

(Traffic Engineering Practice)

APPROVED AS OFFICIAL TRAFFIC SIGN

20/02/23 Date

TM1-50-Q01 \_1 Page 1 of 3 В





Example use



Retroreflective yellow



Black

#### Notes:

- 1. This multi message sign may be used in conjunction with TM1-50-Q01\_3, to temporarily warn of wandering animals. See example.
- 2. For a more appropriate alternative wandering animal symbol option, refer to page 1.
- 3. Where a temporary "boxed edge" type sign option is preferable or more convenient to that of a multi-message option, refer to TC2084.



### MULTI MESSAGE SIGN PLATE

"WANDERING ANIMALS - SYMBOL (HORSE)"

Department of Transport and Main Roads Infrastructure Management & Delivery Division

Designed RH 08/21

Checked JP 02/23

Scale Not to Scale PRINCIPAL ENGINEER

(Traffic Engineering Practice)

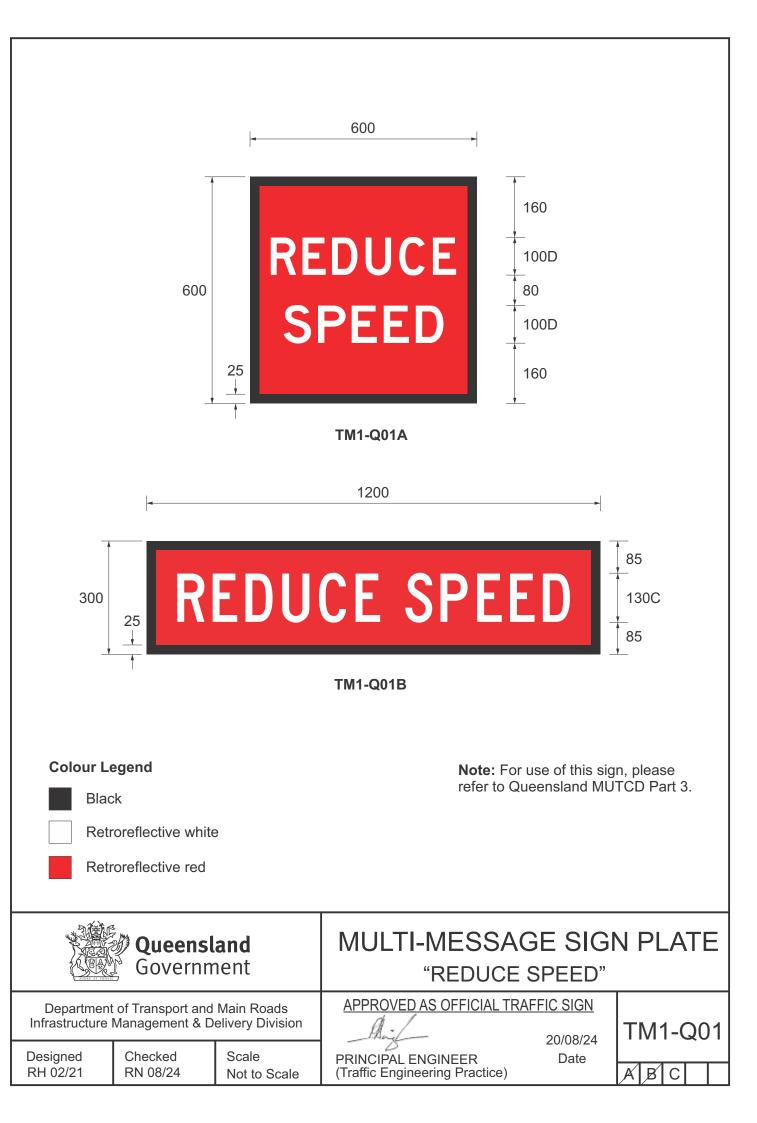
APPROVED AS OFFICIAL TRAFFIC SIGN

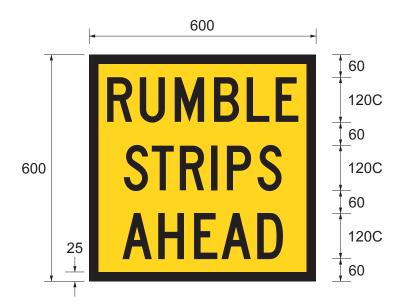
20/02/23

\_2 Page 2 of 3

TM1-50-Q01

Date







Retroreflective yellow



Black

#### Notes:

1. This sign may be used as part of a multi-message sign where temporary rumble strips have been placed ahead to make drivers aware of roadworks.

APPROVED AS OFFICIAL TRAFFIC SIGN

2. For standard sign option refer to T1-Q18.

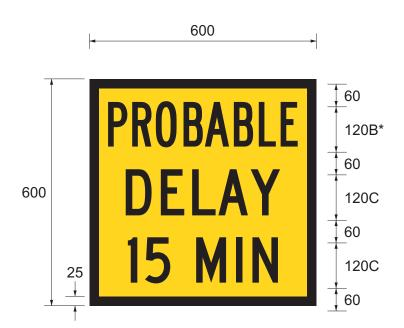


MULTI-MESSAGE SIGN PLATE "RUMBLE STRIPS AHEAD"

Department of Transport and Main Roads Infrastructure Management & Delivery Division

Designed RH 05/21

Checked DJ 05/21 Scale Not to Scale PRINCIPAL ENGINEER (Traffic Engineering) 19/05/21 Date TM1-Q02



Note: \* Reduce character spacing by 10%.

#### **Colour Legend**



Black



Retroreflective yellow



# MULTI-MESSAGE SIGN PLATE "PROBABLE DELAY 15 MIN"

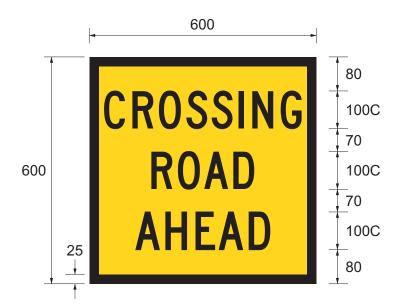
APPROVED AS OFFICIAL TRAFFIC SIGN

Department of Transport and Main Roads Infrastructure Management & Delivery Division

Designed RH 05/21

Checked DJ 05/21

Scale Not to Scale PRINCIPAL ENGINEER (Traffic Engineering) 19/05/21 Date TM1-Q03





**Example** 

#### **Colour Legend**



Designed

RH 05/21



#### Notes:

- This multi message warning signs is utilised in accordance with the relevant National Heavy Vehicle Regulator (NHVR) Agricultural Machine Notice guidelines.
- 2. This sign should only be used in conjunction with "Oversized Vehicle" sign and "PREPARE TO STOP" sign. See example.



MULTI MESSAGE SIGN "CROSSING ROAD AHEAD"

Department of Transport and Main Roads Infrastructure Management & Delivery Division

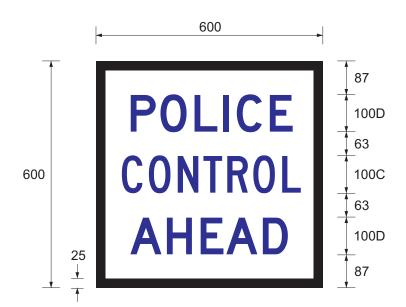
Checked Scale
DJ 05/21 Not to Scale

ffing- 20

PRINCIPAL ENGINEER Date (Traffic Engineering)

APPROVED AS OFFICIAL TRAFFIC SIGN

<sub>20/05/21</sub> TM1-Q04



TM2-48A

**TM2-48A** 



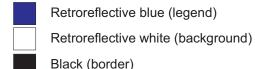


TM1-5A

TM2-50-Q01

#### Examples

#### Colour Legend



**Note:** TM1-Q05 is to be used in conjunction with either "Signal Not Operating" TM2-48A or "WORKERS" TM1-5A and "SIGNAL UNDER REPAIR" TM2-50-Q01 as a temporary warning that police are in control of an intersection while traffic signals were being repaired. See examples.



# MULTI-MESSAGE SIGN POLICE CONTROL AHEAD

Department of Transport and Main Roads Infrastructure Management & Delivery Division

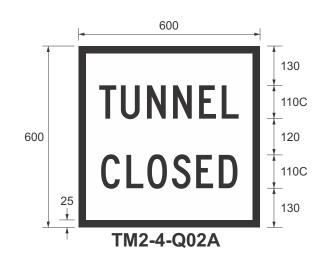
Designed RH 08/21

Checked DJ 11/21 Scale Not to Scale APPROVED AS OFFICIAL TRAFFIC SIGN

PRINCIPAL ENGINEER (Traffic Engineering)

19/11/21 Date TM1-Q05

A B







Retroreflective white



Black



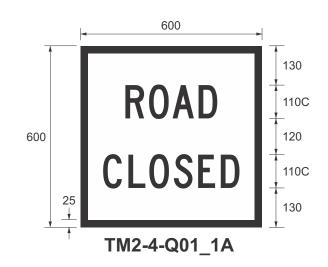
## MULTI-MESSAGE SIGN PLATE "TUNNEL CLOSED"

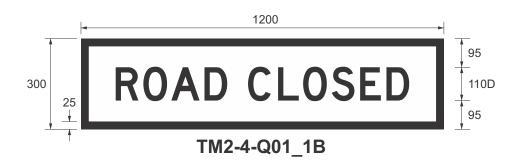
<u>APPROVED AS OFFICIAL TRAFFIC SIGN</u>

Department of Transport and Main Roads Infrastructure Management & Delivery Division

Designed RH 05/24

Checked DJ 05/24 Scale Not to Scale PRINCIPAL ENGINEER (Traffic Engineering Practice) 17/05/24 Date TM2-4-Q02









Black

Retroreflective white

Note: For working examples refer to page 2.

APPROVED AS OFFICIAL TRAFFIC SIGN

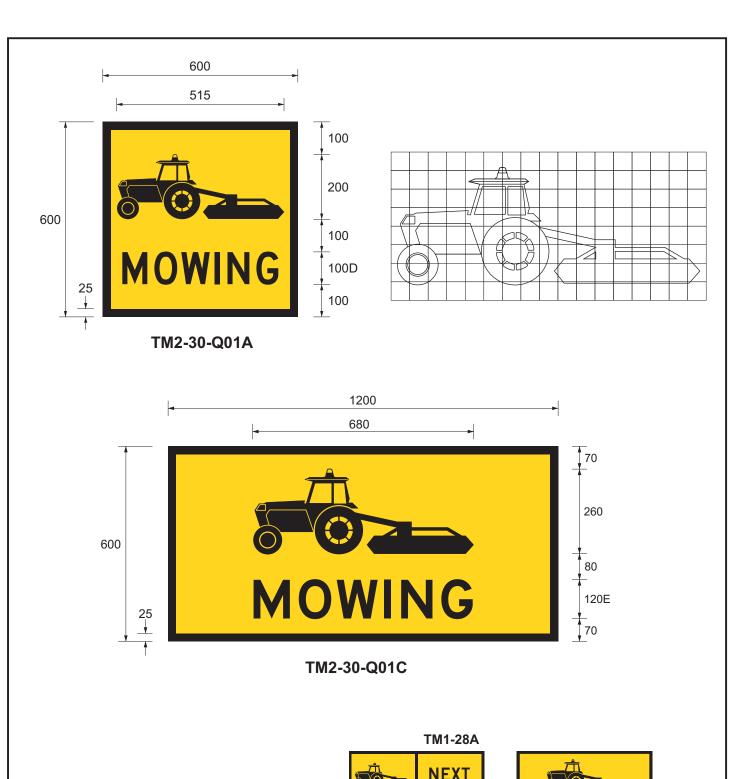


# MULTI-MESSAGE SIGN PLATE "ROAD CLOSED"

Department of Transport and Main Roads Infrastructure Management & Delivery Division

Designed RH 04/18

Checked DJ 04/21 Scale Not to Scale PRINCIPAL ENGINEER (Traffic Engineering) 27/04/21 Date TM2-4-Q01\_1 Page 1 of 2







Black



Retroreflective yellow





TM1-28B

**Examples** 



# MULTI-MESSAGE SIGN PLATE "TRACTOR/SLASHER MOWING"

Department of Transport and Main Roads Infrastructure Management & Delivery Division

Designed RH 05/21

Checked DJ 12/22 Scale Not to Scale And FACILITY

PRINCIPAL ENGINEER (Traffic Engineering Practice)

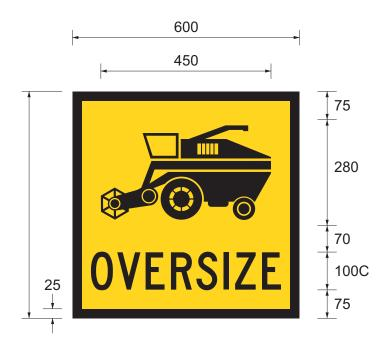
APPROVED AS OFFICIAL TRAFFIC SIGN

22/12/22

Date

TM2-30-Q01

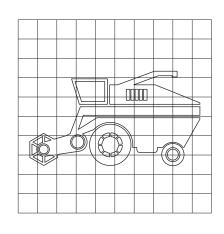
A B







#### **Examples**



#### **Colour Legend**



Retroreflective yellow

#### Notes:

- 1. This multi message warning sign is utilised in accordance with the relevant National Heavy Vehicle Regulator (NHVR) Agricultural Machine Notice guidelines.
- 2. This sign shall only be used in conjunction with either, "Slow Moving Vehicle" sign and "Next x km" or 'Crossing Road Ahead" and "Prepare to Stop". See examples.

APPROVED AS OFFICIAL TRAFFIC SIGN



### **MULTI MESSAGE SIGN** "OVERSIZED FARM MACHINERY"

Department of Transport and Main Roads Infrastructure Management & Delivery Division

Designed RH 08/21

Checked DJ 08/21

Scale Not to Scale

PRINCIPAL ENGINEER (Traffic Engineering)

11/08/21

Date

TM2-45-Q01





Retroreflective yellow (background)



Black (border and legend)

#### Notes:

- Either "Signal Not Operating" TM2-48A or "SIGNAL UNDER REPAIR" TM2-50-Q01 is to be used in conjunction with TM1-Q05 panel as temporary warning that traffic signals are not operating and are under police control.
- TM2-48A may alternatively be used instead of "SIGNAL UNDER REPAIR" TM2-50A if a symbolic panel is deemed more suitable.

**MULTI-MESSAGE SIGN** 

SIGNALS UNDER REPAIR



APPROVED AS OFFICIAL TRAFFIC SIGN

Department of Transport and Main Roads Infrastructure Management & Delivery Division

Designed Checked RH 08/21 DJ 11/21

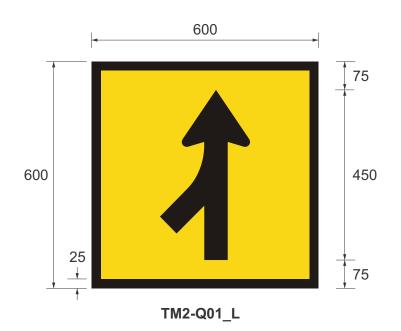
Checked Scale
DJ 11/21 Not to Scale

PRINCIPAL ENGINEER

(Traffic Engineering)

19/11/21 Date TM2-50-Q01

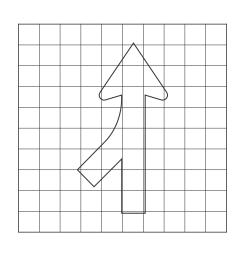
A B







**Example** 



Retroreflective yellow (background)

Black (legend, symbol)

**Note:** This sign plate is to be used in a multi message sign to inform road users that traffic may be merging from a side road that is within a construction work area.

MULTI MESSAGE SIGN PLATE

"MERGING TRAFFIC (L/R)"

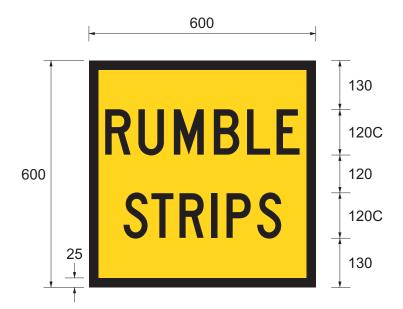


oads APPROVED AS OFFICIAL TRAFFIC SIGN

Department of Transport and Main Roads Infrastructure Management & Delivery Division

Designed RH 05/21

Checked DJ 05/21 Scale Not to Scale PRINCIPAL ENGINEER (Traffic Engineering) 20/05/21 Date TM2-Q01





Retroreflective yellow



Black

#### Notes:

- This sign may be installed at the location of temporary rumble strips which have been placed to make drivers more aware of roadworks.
- 2. For advance sign options refer to T1-Q18 and TM1-Q02.

APPROVED AS OFFICIAL TRAFFIC SIGN



# MULTI-MESSAGE SIGN PLATE "RUMBLE STRIPS"

Department of Transport and Main Roads Infrastructure Management & Delivery Division

ked Scale

PRINCIPAL ENGINEER (Traffic Engineering) 19/05/21

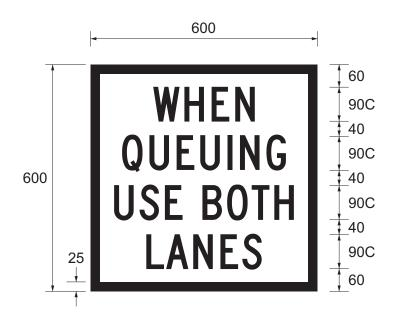
TM2-Q02

Designed RH 05/21

Checked DJ 05/21

Not to Scale

Date



**Note:** This sign may be used together with a lane staus sign (TC1359) and TC2287 to manage queue lenghts.





Colour Legend

Retroreflective white

Black

TC2287

**Example** 

Date



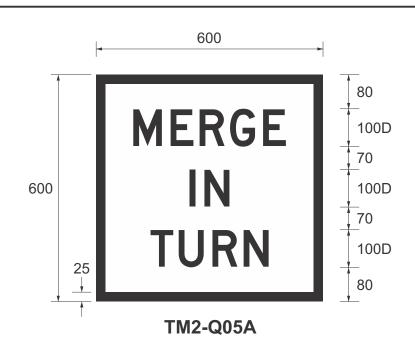
MULTI-MESSAGE SIGN PLATE "WHEN QUEUING USE BOTH LANES"

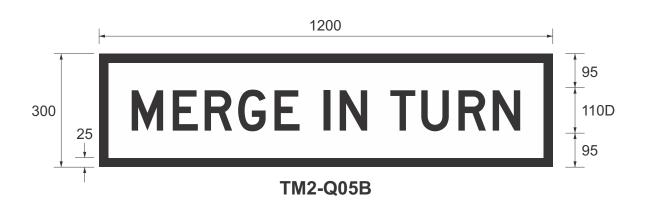
Department of Transport and Main Roads Infrastructure Management & Delivery Division

Designed Checked Scale
RH 05/21 DJ 05/21 Not to Scale

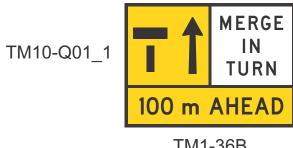
APPROVED AS OFFICIAL TRAFFIC SIGN

PRINCIPAL ENGINEER (Traffic Engineering) 31/05/21 TM2-Q04





**Note:** This sign may be used in advance of a merge to instruct drivers to merge in turn.



**Colour Legend** 

Retroreflective white

**Black** 

TM1-36B

**Example** 



**MULTI-MESSAGE SIGN PLATE** "MERGE IN TURN"

APPROVED AS OFFICIAL TRAFFIC SIGN

Department of Transport and Main Roads Infrastructure Management & Delivery Division

Designed RB 06/22 Checked DJ 06/22

Scale Not to Scale PRINCIPAL ENGINEER (Traffic Engineering)

20/06/22 Date

TM2-Q05

В





Retroreflective blue (background)

Retroreflective white (legend)



# MULTI-MESSAGE SIGN PLATE "DRIVE SAFELY"

Department of Transport and Main Roads Infrastructure Management & Delivery Division

Designed RH 08/21

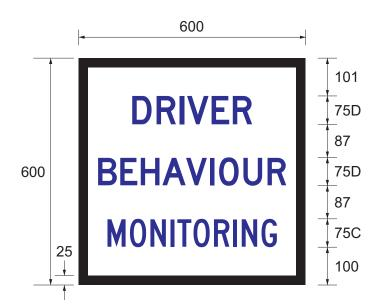
Checked DJ 08/21

Scale Not to Scale PRINCIPAL ENGINEER (Traffic Engineering)

APPROVED AS OFFICIAL TRAFFIC SIGN

10/08/21 Date

<sub>08/21</sub> TM2-Q06





**Example** 

#### **Colour Legend**

Retroreflective white



Retroreflective blue

#### Notes:

- 1. This sign is to be used where temporary (trailer mounted) CCTV recording is taking place (e.g. roadworks).
- 2. This multi message panel should only be used with TM2-Q07 2 and TM2-Q06. See example.
- 3. This multi message panel should only be used in speed zones up to 70 km/h.



### **MULTI-MESSAGE SIGN PLATE** "DRIVER BEHAVIOUR MONITORING"

Department of Transport and Main Roads Infrastructure Management & Delivery Division

Designed Checked Scale RH 08/21 DJ 08/21

Not to Scale

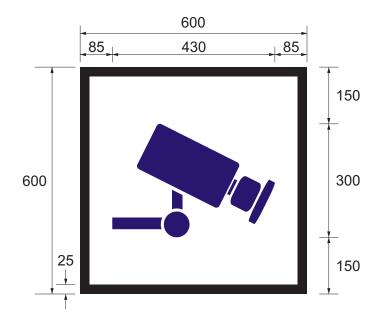
PRINCIPAL ENGINEER (Traffic Engineering)

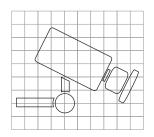
APPROVED AS OFFICIAL TRAFFIC SIGN

TM2-Q07 1 13/08/21

Date

Page 1 of 2







**Example** 

#### **Colour Legend**

Retroreflective white



Retroreflective blue

#### Notes:

- 1. This sign is to be used where temporary (trailer mounted) CCTV recording is taking place (e.g. roadworks).
- 2. This multi message panel should only be used with TM2-Q07 1 and TM2-Q06. See example.
- 3. This multi message panel should only be used in speed zones up to 70 km/h.



### **MULTI-MESSAGE SIGN PLATE** "MONITORING CAMERA"

Department of Transport and Main Roads Infrastructure Management & Delivery Division

> Checked Scale

APPROVED AS OFFICIAL TRAFFIC SIGN

PRINCIPAL ENGINEER (Traffic Engineering)

TM2-Q07 2 13/08/21

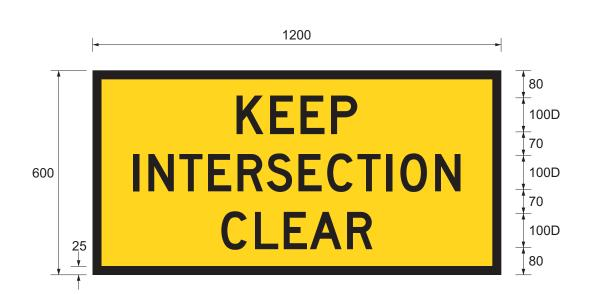
Page 2 of 2

Designed RH 08/21

DJ 08/21

Not to Scale

Date





Retroreflective yellow



Black



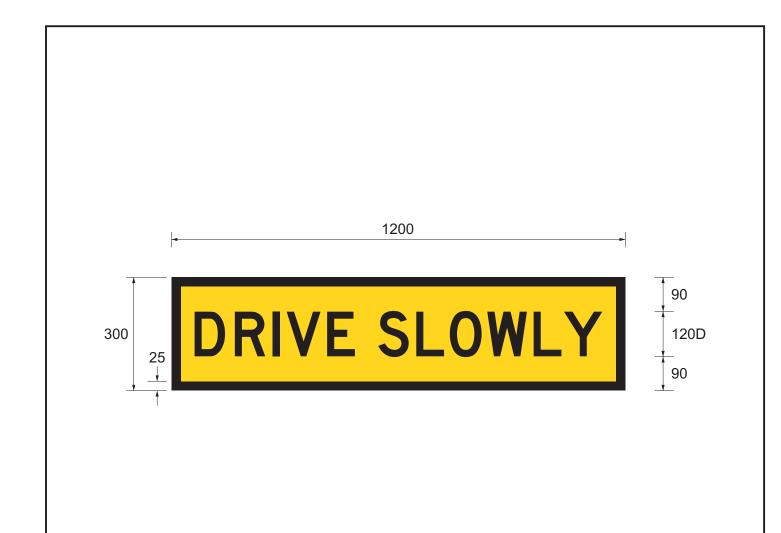
## MULTI MESSAGE SIGN PLATE KEEP INTERSECTION CLEAR

APPROVED AS OFFICIAL TRAFFIC SIGN

Department of Transport and Main Roads Infrastructure Management & Delivery Division

Designed RH 08/21

Checked DJ 08/21 Scale Not to Scale PRINCIPAL ENGINEER (Traffic Engineering) 17/08/21 Date TM2-Q08





Black



Retroreflective yellow



# MULTI-MESSAGE SIGN PLATE "DRIVE SLOWLY"

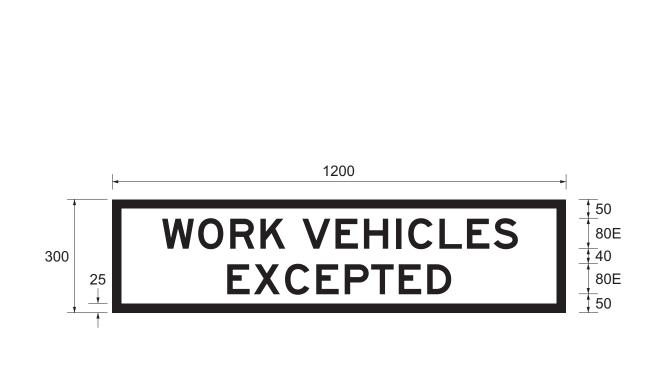
Department of Transport and Main Roads Infrastructure Management & Delivery Division

Designed RB 06/22

Checked DJ 06/22 Scale Not to Scale PRINCIPAL ENGINEER (Traffic Engineering)

APPROVED AS OFFICIAL TRAFFIC SIGN

20/06/22 Date TM2-Q09





Black

Retroreflective white



**MULTI-MESSAGE SIGN PLATE** WORK VEHICLES EXCEPTED

APPROVED AS OFFICIAL TRAFFIC SIGN

Department of Transport and Main Roads Infrastructure Management & Delivery Division

Designed RB 06/22

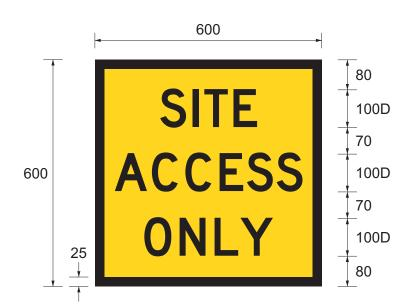
Checked DJ 06/22

Scale Not to Scale PRINCIPAL ENGINEER (Traffic Engineering)

20/06/22

Date

TM2-Q10





Black



Retroreflective yellow




# MULTI-MESSAGE SIGN PLATE SITE ACCESS ONLY


APPROVED AS OFFICIAL TRAFFIC SIGN

Department of Transport and Main Roads Infrastructure Management & Delivery Division

Designed Check RB 06/22 DJ 0

Checked DJ 06/22 Scale Not to Scale PRINCIPAL ENGINEER (Traffic Engineering) 20/06/22 Date TM2-Q11







Retroreflective yellow



Black

#### Notes:

- 1. To be used within a short term, left lane closure to inform road users that the off ramp / EXIT is open for use where it may not be clearly visible and the location of the exit point may not be readily apparent.
- 2. To be used with TM2-Q12\_3.
- 3. Locate on the left in the lane closure immediately prior to the exit diverge point.
- 4. For example of use see page 4.



### MULTI-MESSAGE SIGN PLATE "EXIT"

Department of Transport and Main Roads Infrastructure Management & Delivery Division

> Checked Scale

APPROVED AS OFFICIAL TRAFFIC SIGN

20/06/22 Date

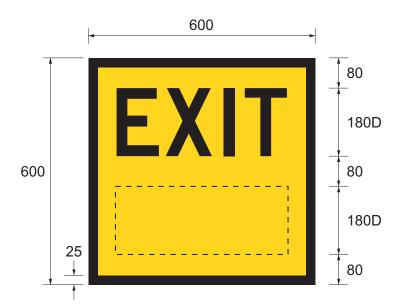
TM2-Q12 1 Page 1 of 4

PRINCIPAL ENGINEER (Traffic Engineering)

Designed RB 06/22

DJ 06/22

Not to Scale





**Example** 


#### Notes:

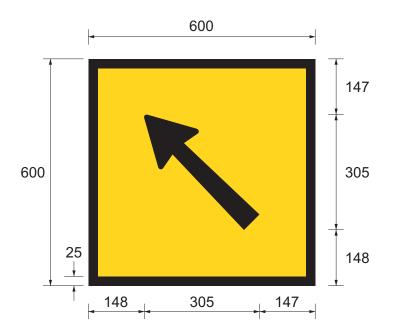
**Colour Legend** 


Black

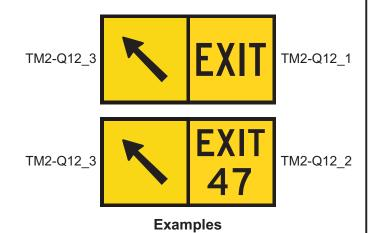
Retroreflective yellow

- To be used within a short term, left lane closure to inform road users that the off ramp / EXIT with an exit number is open for use where it may not be clearly visible and the location of the exit point may not be readily apparent.
- 2. To be used with TM2-Q12 3.
- 3. Locate on the left in the lane closure immediately prior to the exit diverge point.
- 4. Insert appropriate exit number.
- 5. For example of use see page 4.











Retroreflective yellow



Black

#### Notes:

- 1. To be used with either TM2-Q12\_1 or TM2-Q12\_2.
- 2. For example of use see page 4.

APPROVED AS OFFICIAL TRAFFIC SIGN



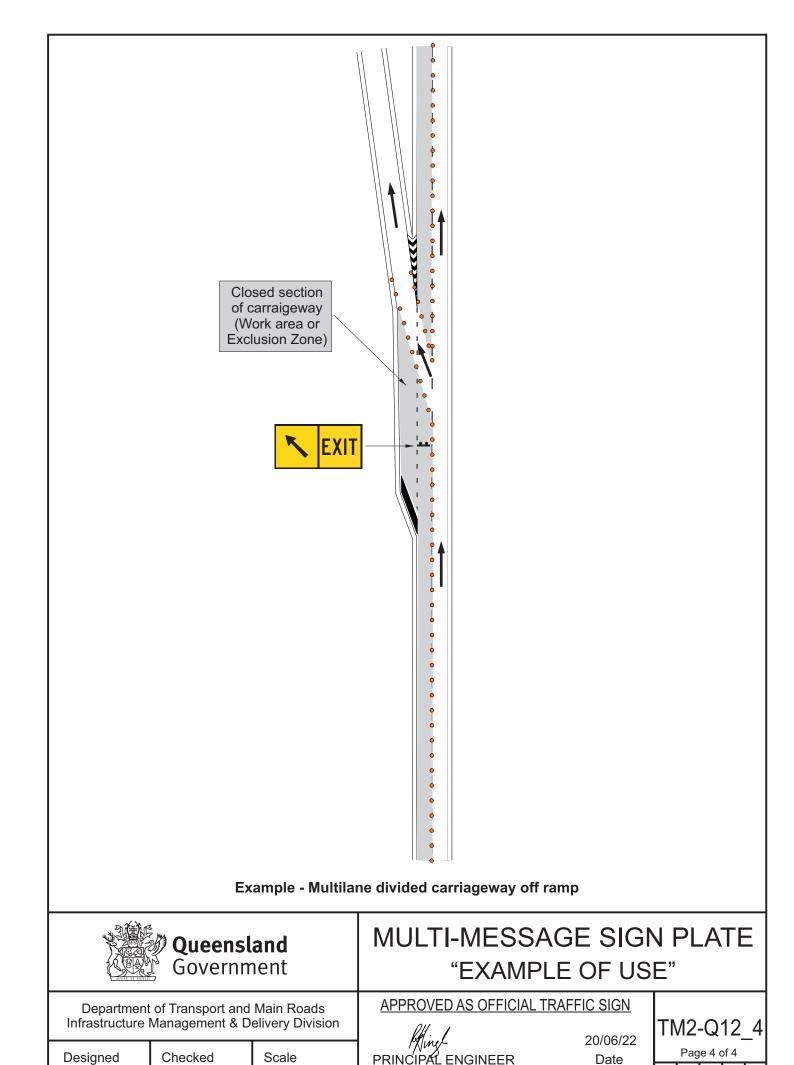
### "DIRECTIONAL ARROW"

MULTI-MESSAGE SIGN PLATE

Department of Transport and Main Roads Infrastructure Management & Delivery Division

Designed RB 06/22

Checked DJ 06/22 Scale Not to Scale PRINCIPAL ENGINEER (Traffic Engineering) 20/06/22 Date TM2-Q12\_3 Page 3 of 4



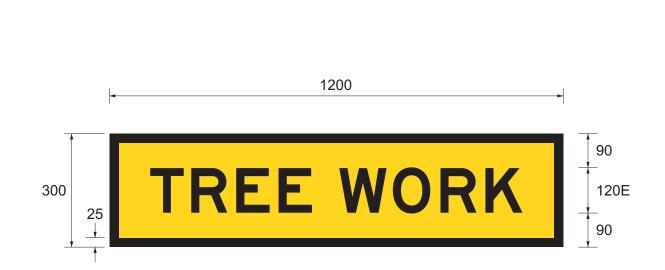
(Traffic Engineering)

Α

RB 06/22

DJ 06/22

Not to Scale





Black



Retroreflective yellow



# MULTI-MESSAGE SIGN PLATE "TREE WORK"

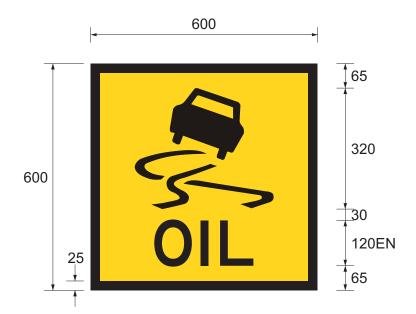
Department of Transport and Main Roads Infrastructure Management & Delivery Division

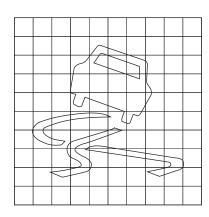
Designed Check RB 06/22 DJ 0

Checked DJ 06/22 Scale Not to Scale PRINCIPAL ENGINEER (Traffic Engineering)

APPROVED AS OFFICIAL TRAFFIC SIGN

20/06/22 Date TM2-Q13







Retroreflective yellow



Black

**Note:** To be installed to notify of oil or similar material, spill causing slippery conditions on the road ahead.



# MULTI-MESSAGE SIGN PLATE "SLIPPERY - OIL"

APPROVED AS OFFICIAL TRAFFIC SIGN

Department of Transport and Main Roads Infrastructure Management & Delivery Division

Designed Checked RH 08/21 DJ 08/21

Checked Scale
DJ 08/21 Not to Scale

PRINCIPAL ENGINEER (Traffic Engineering) 06/08/21 Date TM3-3-Q01



TM3-18B

### DO NOT OVERTAKE UNLESS SAFE

**Example** 

#### **Colour Legend**



Retroreflective yellow



Black (legend and border)



Department of Transport and Main Roads Infrastructure Management & Delivery Division

Designed RH 12/22

Checked DJ 12/22 Scale Not to Scale

### DO NOT OVERTAKE UNLESS SAFE

**MULTI-MESSAGE PLATE** 

APPROVED AS OFFICIAL TRAFFIC SIGN

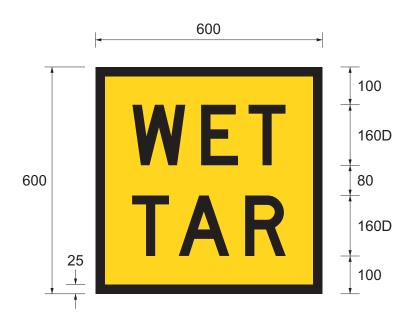
-Aif-

PRINCIPAL ENGINEER (Traffic Engineering Practice)

22/12/22

Date

TM3-12-Q01





Black



Retroreflective yellow



# MULTI-MESSAGE SIGN PLATE "WET TAR"

APPROVED AS OFFICIAL TRAFFIC SIGN

Department of Transport and Main Roads Infrastructure Management & Delivery Division

Designed RH 08/21

Checked DJ 08/21 Scale Not to Scale PRINCIPAL ENGINEER (Traffic Engineering) 06/08/21 Date

<sub>1</sub> TM3-20-Q01

А





Retroreflective yellow



Black



### **MULTI-MESSAGE SIGN PLATE** "WATER OVER ROAD"

APPROVED AS OFFICIAL TRAFFIC SIGN

Department of Transport and Main Roads Infrastructure Management & Delivery Division

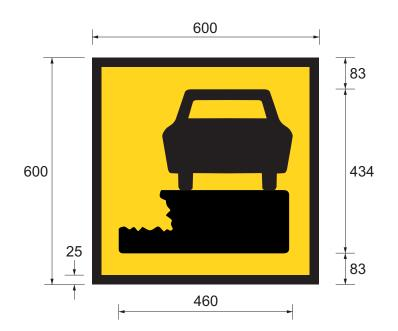
Designed Checked RH 08/21

DJ 08/21

Scale Not to Scale PRINCIPAL ENGINEER (Traffic Engineering)

10/08/21 Date

TM3-21-Q01

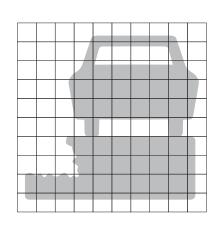




Black (symbol & border)



Retroreflective yellow (background)



<b>Queensland</b> Government

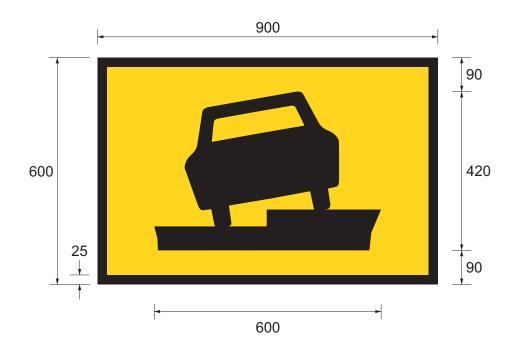
### MULTI-MESSAGE SIGN PLATE

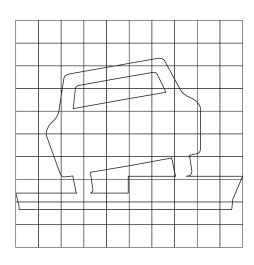
APPROVED AS OFFICIAL TRAFFIC SIGN

"DEEP EDGE DROP"

Department of Transport and Main Roads Infrastructure Management & Delivery Division

Designed RH 5/21 Checked DJ 5/21 Scale Not to Scale PRINCIPAL ENGINEER (Traffic Engineering) 24/5/21 Date TM3-25-Q01







Black (symbol & border)



Retroreflective yellow (background)

#### Notes

- 1. This temporary sign may be used roads where the sealed through lane maybe narrow and the gravel shoulder has washed or deteriorated to a state that there is a drop off from the sealed edge.
- 2. For long distances of roads with drop shoulders repeater signs should be installed at least every 5km.
- 3. For multi message option, refer to page 2.

APPROVED AS OFFICIAL TRAFFIC SIGN



### TEMPORARY SIGN

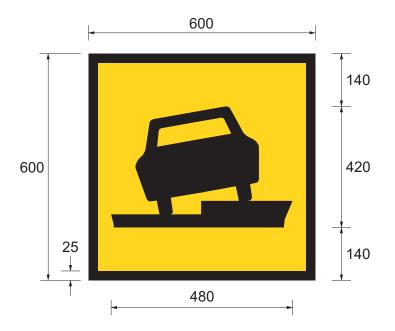
"SHOULDER DROP OFF"

Department of Transport and Main Roads Infrastructure Management & Delivery Division

Designed RH 05/21

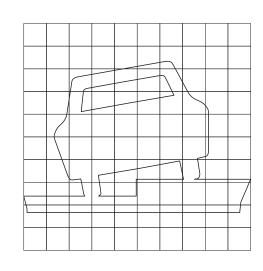
Checked DJ 05/21 Scale Not to Scale PRINCIPAL ENGINEER (Traffic Engineering) 25/5/21 Date TM3-Q01\_1

Page 1 of 2





Example use



#### **Colour Legend**



Black (symbol & border)



Retroreflective yellow (background)

#### Notes

- 1. This multi-message plate may be used on roads where the sealed through lane maybe narrow and the gravel shoulder has washed or deteriorated to a state that there is a drop off from the sealed edge.
- 2. For long distances of roads with drop shoulders repeater signs should be installed at least every 5km.
- 3. Typical panel installation is as shown in example use.
- 4. For temporary sign option, refer to page 1.

APPROVED AS OFFICIAL TRAFFIC SIGN



### MULTI MESSAGE PLATE

"SHOULDER DROP OFF"

Department of Transport and Main Roads Infrastructure Management & Delivery Division

Designed RH 05/21

Checked DJ 05/21 Scale Not to Scale PRINCIPAL ENGINEER (Traffic Engineering) 25/5/21 Date TM3-Q01\_2

Page 2 of 2





Retroreflective yellow



Black



### **MULTI-MESSAGE SIGN PLATE** "LAND SLIP"

APPROVED AS OFFICIAL TRAFFIC SIGN

Department of Transport and Main Roads Infrastructure Management & Delivery Division

Scale

PRINCIPAL ENGINEER (Traffic Engineering)

27/5/21


TM3-Q02

Designed RH 05/21

Checked DJ 05/21

Not to Scale

Date

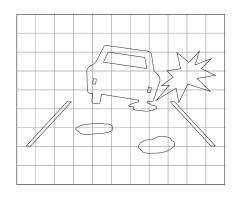




Black



Retroreflective yellow



### Queensland Government

# MULTI-MESSAGE SIGN PLATE "POT HOLES AHEAD"

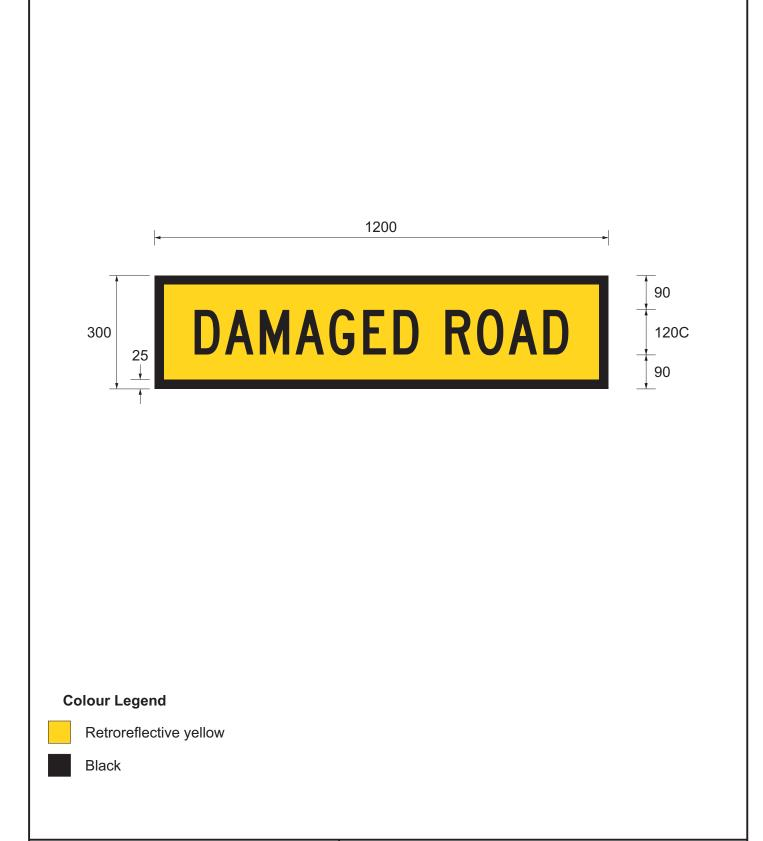
APPROVED AS OFFICIAL TRAFFIC SIGN

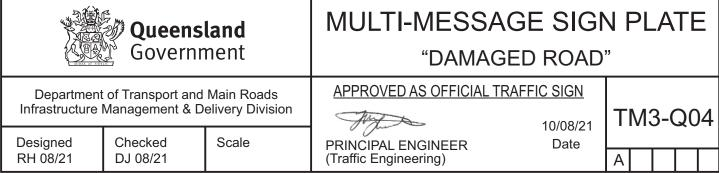
Department of Transport and Main Roads Infrastructure Management & Delivery Division

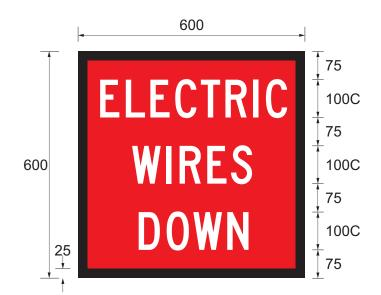
Designed RH 08/21 Checked DJ 08/21 Scale Not to Scale A/PRINCIPAL ENGINEER

(Traffic Engineering)

05/08/21 Date TM3-Q03







Retroreflective white
Retroreflective red

Black

#### **Notes**

- 1. This multi message ELECTRIC WIRES DOWN sign shall only be used for emergency purposes where, for example, electricity wires pose a danger to road users or the public.
- 2. For larger option refer to T4-Q04.



# MULTI MESSAGE SIGN "ELECTRIC WIRES DOWN"

APPROVED AS OFFICIAL TRAFFIC SIGN

Department of Transport and Main Roads Infrastructure Management & Delivery Division

Designed Ch RH 05/21 DJ

Checked DJ 05/21 Scale Not to Scale PRINCIPAL ENGINEER (Traffic Engineering) 25/5/21 Date TM4-Q01

| |A| | | |





Class 1W/400 retroreflective fluorescent yellow



Black

**Note:** Only retrofeflective fluorescent yellow is to be used for the background to give better visibility in smoke haze conditions.



### MULTI-MESSAGE SIGN PLATE

"FIRE FIGHTERS AHEAD"

APPROVED AS OFFICIAL TRAFFIC SIGN

Department of Transport and Main Roads Infrastructure Management & Delivery Division

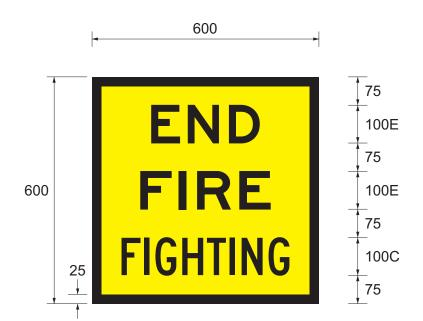
Designed RH 08/21

Checked DJ 08/21 Scale Not to Scale PRINCIPAL ENGINEER (Traffic Engineering) 11/08/21

Date

TM4-Q02\_1

A





Retroreflective Fluorescent Yellow



Black

#### Note:

Only retrofeflective fluorescent yellow is to be used for the background to give better visibility in smoke haze conditions.

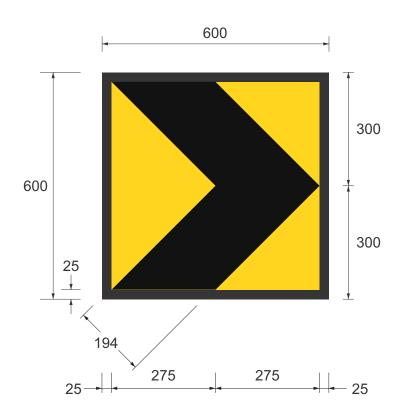


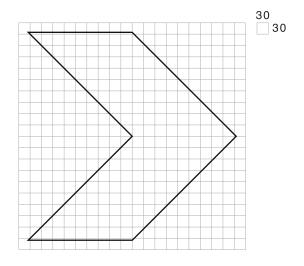
Designed RH 08/21


Checked DJ 08/21

Scale Not to Scale PRINCIPAL ENGINEER (Traffic Engineering)

Date







Retroreflective yellow



Black

**Note:** This sign may be used as shown in the example, in lieu of a hazard board (T5-7) at short term sites.



MULTI MESSAGE SIGN PLATE "TEMPORARY HAZARD MARKER"

Department of Transport and Main Roads Infrastructure Management & Delivery Division

Designed RH 09/21

Checked DJ 09/21 Scale Not to Scale PRINCIPAL ENGINEER (Traffic Engineering)

APPROVED AS OFFICIAL TRAFFIC SIGN

09/09/21 Date

<sub>1</sub> | TM5-5A

AII



Retroreflective white

Black



# MULTI-MESSAGE SIGN PLATE FOOTPATH CLOSED

Department of Transport and Main Roads Infrastructure Management & Delivery Division

Designed RH 05/24

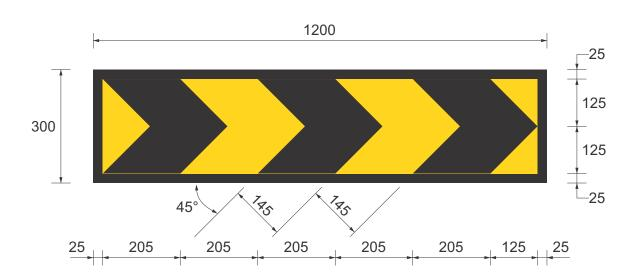
Checked DJ 05/24 Scale Not to Scale PRINCIPAL ENGINEER (Traffic Engineering Practice)

APPROVED AS OFFICIAL TRAFFIC SIGN

17/05/24 Date

<sub>24</sub> TM8-4C

A



Note: For use in short-term urban works when work is occupying the full width of a footpath.

#### **Colour Legend**



Black



Retroreflective yellow



# MULTI-MESSAGE SIGN PLATE "LATERAL SHIFT MARKER"

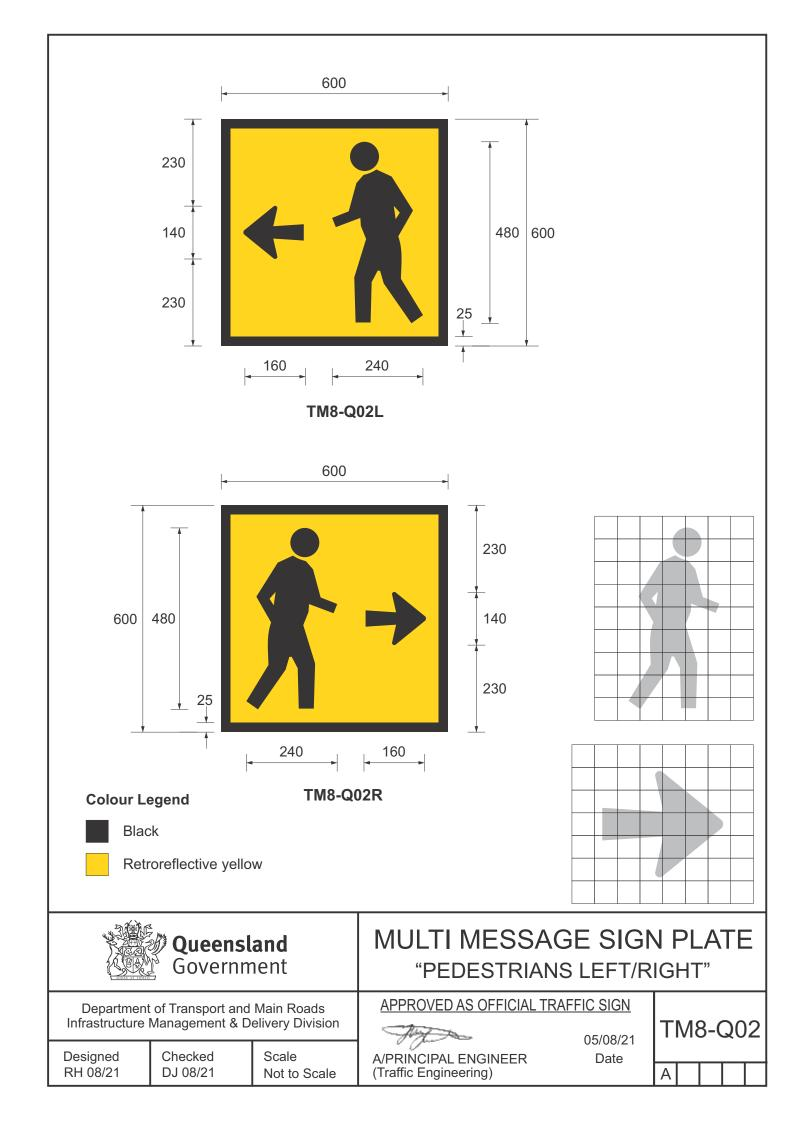
Department of Transport and Main Roads Infrastructure Management & Delivery Division

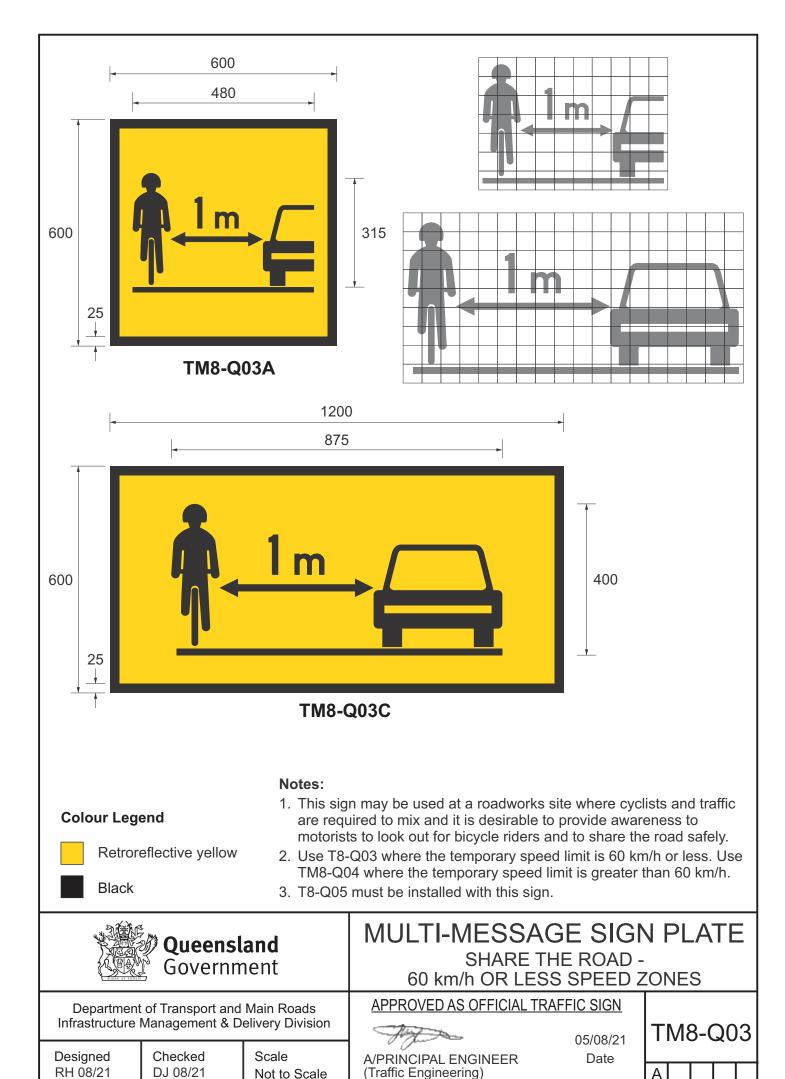
Designed RH 05/21 Checked DJ 05/21 Scale Not to Scale PRINCIPAL ENGINEER (Traffic Engineering)

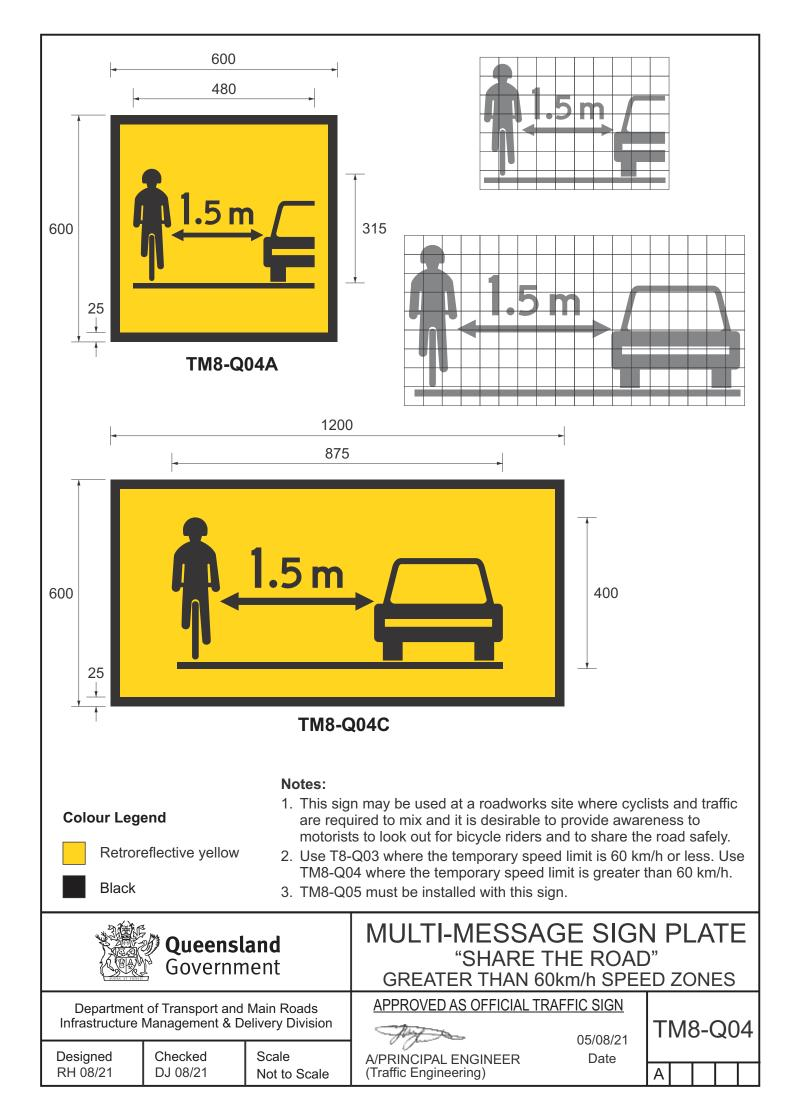
APPROVED AS OFFICIAL TRAFFIC SIGN

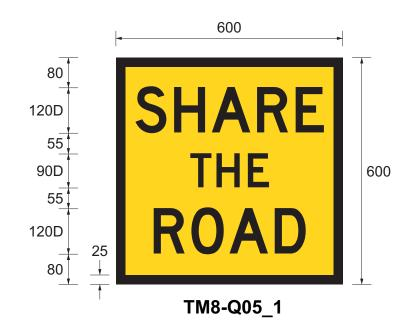
27/5/21 Date TM8-Q01

A | |











Note: Must be installed with either TM8-Q03 or TM8-Q04.



Retroreflective yellow



Black



MULTI-MESSAGE SIGN PLATE "SHARE THE ROAD"

Department of Transport and Main Roads Infrastructure Management & Delivery Division

July

05/08/21 Date TM8-Q05

Designed RH 08/21 Checked DJ 08/21 Scale Not to Scale A/PRINCIPAL ENGINEER (Traffic Engineering)

APPROVED AS OFFICIAL TRAFFIC SIGN

A

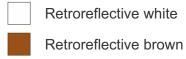
# Signface Design Specifications

"Tourist Logos"

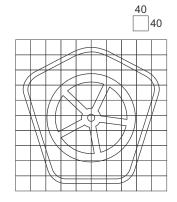
Q-Series







Retroreflective yellow





Department of Transport and Main Roads Infrastructure Management & Delivery Division

Designed RH 03/21

Checked JP 02/23

Scale Not to Scale

# TOURIST SIGN LOGO "COBB & CO TOURIST DRIVE"

APPROVED AS OFFICIAL TRAFFIC SIGN

-Ail

PRINCIPAL ENGINEER (Traffic Engineering Practice)

21/02/23 Date TL-Q01\_1 Page 1 of 10





Retroreflective brown

Retroreflective white

Pantone 123C

Pantone 376C Pantone 299C

### Queensland Government

Department of Transport and Main Roads Infrastructure Management & Delivery Division

Designed RH 03/21

Checked JP 02/23

Scale Not to Scale

### **TOURIST SIGN LOGO** "BRISBANE VALLEY HERITAGE TRAIL"

APPROVED AS OFFICIAL TRAFFIC SIGN

PRINCIPAL ENGINEER (Traffic Engineering Practice) 21/02/23 Date

TL-Q01\_2

Page 2 of 10 В



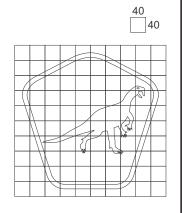
Retroreflective white



Retroreflective brown



Retroreflective yellow



### Queensland Government

Department of Transport and Main Roads
Infrastructure Management & Delivery Division

Designed RH 03/21

Checked JP 02/23

Scale Not to Scale

### TOURIST SIGN LOGO

"MUTTABURRASAURUS TOURIST DRIVE"

APPROVED AS OFFICIAL TRAFFIC SIGN

ALTHOVEDA<u>OC</u>

PRINCIPAL ENGINEER (Traffic Engineering Practice)

21/02/23 Date TL-Q01\_3 Page 3 of 10



40

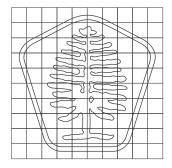
#### Colour Legend



Retroreflective white



Retroreflective brown





Department of Transport and Main Roads Infrastructure Management & Delivery Division

Designed RH 03/21

Checked JP 02/23

Scale Not to Scale

# TOURIST SIGN LOGO "GREAT BUNYA TOURIST DRIVE"

APPROVED AS OFFICIAL TRAFFIC SIGN

-Aif

PRINCIPAL ENGINEER (Traffic Engineering Practice)

21/02/23 Date TL-Q01\_4 Page 4 of 10



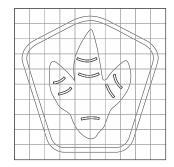
40

#### Colour Legend



Retroreflective brown

Retroreflective yellow



### Queensland Government

Department of Transport and Main Roads Infrastructure Management & Delivery Division

Designed RH 03/21

Checked JP 02/23

Scale Not to Scale


# TOURIST SIGN LOGO "DINOSAUR WAY TOURIST DRIVE"

APPROVED AS OFFICIAL TRAFFIC SIGN

-Aif

PRINCIPAL ENGINEER (Traffic Engineering Practice)

21/02/23 Date TL-Q01\_5
Page 5 of 10

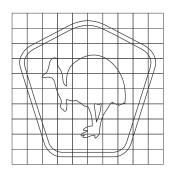






Retroreflective brown

Retroreflective yellow



### Queensland Government

Department of Transport and Main Roads Infrastructure Management & Delivery Division

Designed RH 03/21

Checked JP 02/23 Scale Not to Scale

# TOURIST SIGN LOGO "CASSOWARY TOURIST DRIVE"

APPROVED AS OFFICIAL TRAFFIC SIGN

-Aif

PRINCIPAL ENGINEER (Traffic Engineering Practice)

21/02/23 Date TL-Q01\_6 Page 6 of 10



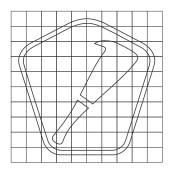




Retroreflective white



Retroreflective brown



### Queensland Government

Department of Transport and Main Roads Infrastructure Management & Delivery Division

Designed RH 03/21

Checked JP 02/23

Scale Not to Scale

## "CANE CUTTER WAY TOURIST DRIVE"

**TOURIST SIGN LOGO** 

APPROVED AS OFFICIAL TRAFFIC SIGN

Air

PRINCIPAL ENGINEER (Traffic Engineering Practice)

21/02/23 Date TL-Q01\_7
Page 7 of 10



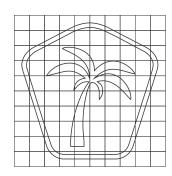




Retroreflective white



Retroreflective brown





Department of Transport and Main Roads Infrastructure Management & Delivery Division

Designed RH 03/21

Checked JP 02/23

Scale Not to Scale

### TOURIST SIGN LOGO

"GREAT BARRIER REEF TOURIST DRIVE"

APPROVED AS OFFICIAL TRAFFIC SIGN

-Aif

PRINCIPAL ENGINEER (Traffic Engineering Practice)

21/02/23 Date TL-Q01\_8 Page 8 of 10



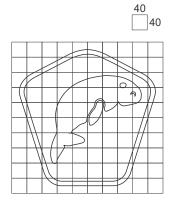




Retroreflective white



Retroreflective brown





Department of Transport and Main Roads Infrastructure Management & Delivery Division

Designed RH 03/21

Checked JP 02/23

Scale Not to Scale

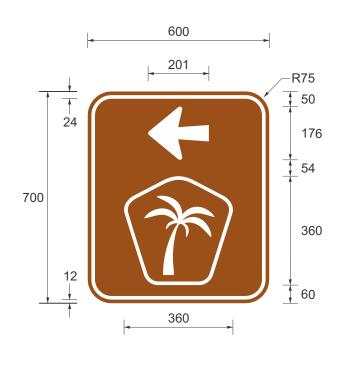
# TOURIST SIGN LOGO "MORETON BAY TOURIST DRIVE"

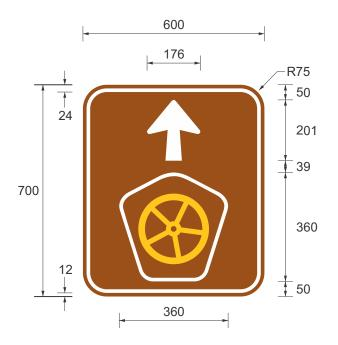
APPROVED AS OFFICIAL TRAFFIC SIGN

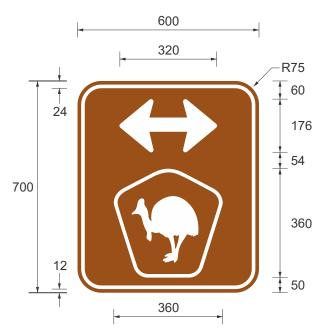
-Aif

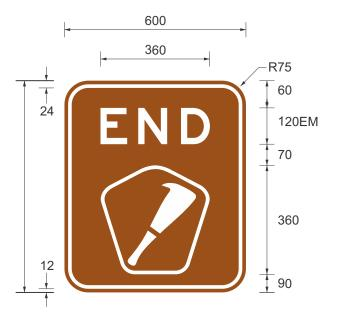
PRINCIPAL ENGINEER (Traffic Engineering Practice)

21/02/23 Date TL-Q01\_9 Page 9 of 10











TOURIST SIGN LOGO EXAMPLES

Department of Transport and Main Roads Infrastructure Management & Delivery Division

Designed RH 03/21

Checked JP 02/23

Scale Not to Scale APPROVED AS OFFICIAL TRAFFIC SIGN

\_Aij\_

PRINCIPAL ENGINEER (Traffic Engineering Practice)

21/02/23 Date TL-Q01\_10 Page 10 of 10


**LOGO INITIALS** 

**LOGO IMAGE** 

**EXAMPLE** 

# PACIFIC COAST WAY









Department of Transport and Main Roads Infrastructure Management & Delivery Division

Designed RH 02/23

Checked JP 02/23

Scale Not to Scale STATE STRATEGIC TOURING ROUTE LOGO (PACIFIC COAST WAY)

APPROVED AS OFFICIAL TRAFFIC SIGN

And

PRINCIPAL ENGINEER (Traffic Engineering Practice) 10/02/23 Date TL-Q02\_1 Page 1 of 11


AT T

**LOGO INITIALS** 

**LOGO IMAGE** 

**EXAMPLE** 

# MATILDA WAY









Department of Transport and Main Roads Infrastructure Management & Delivery Division

Designed RH 02/23

Checked JP 02/23 Scale Not to Scale STATE STRATEGIC TOURING ROUTE LOGO (MATILDA WAY)

APPROVED AS OFFICIAL TRAFFIC SIGN

AFFROVEDAS

PRINCIPAL ENGINEER (Traffic Engineering Practice) 10/02/23

Date

TL-Q02\_2

Page 2 of 11

ALI

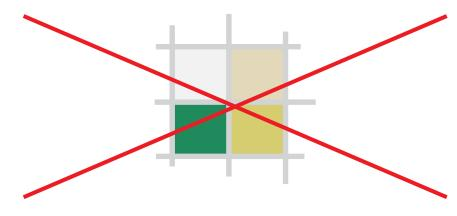
**LOGO INITIALS** 

**LOGO IMAGE** 

**EXAMPLE** 

# WARREGO WAY









Department of Transport and Main Roads Infrastructure Management & Delivery Division

Designed RH 02/23

Checked JP 02/23 Scale Not to Scale STATE STRATEGIC TOURING ROUTE LOGO (WARREGO WAY)

APPROVED AS OFFICIAL TRAFFIC SIGN

Mind

PRINCIPAL ENGINEER (Traffic Engineering Practice)

10/02/23

Date

TL-Q02\_3

Page 3 of 11

AIII

**LOGO INITIALS** 

**LOGO IMAGE** 

EXAMPLE

# OVERLANDERS WAY









Department of Transport and Main Roads Infrastructure Management & Delivery Division

Designed RH 02/23

Checked JP 02/23

Scale Not to Scale STATE STRATEGIC TOURING ROUTE LOGO (OVERLANDERS WAY)

APPROVED AS OFFICIAL TRAFFIC SIGN

Arrivedas

PRINCIPAL ENGINEER (Traffic Engineering Practice) 10/02/23

Date

TL-Q02 4

Page 4 of 11

Al I

**LOGO INITIALS** 

LOGO IMAGE

**EXAMPLE** 

# GREAT INLAND WAY









Department of Transport and Main Roads Infrastructure Management & Delivery Division

Designed RH 02/23

Checked JP 02/23

Scale Not to Scale STATE STRATEGIC TOURING ROUTE LOGO (GREAT INLAND WAY)

APPROVED AS OFFICIAL TRAFFIC SIGN

And

PRINCIPAL ENGINEER (Traffic Engineering Practice) 10/02/23 Date TL-Q02\_5
Page 5 of 11

A

**LOGO INITIALS** 

**LOGO IMAGE** 

EXAMPLE

# SAVANNAH WAY









Department of Transport and Main Roads Infrastructure Management & Delivery Division

Designed RH 02/23

Checked JP 02/23 Scale Not to Scale

### STATE STRATEGIC TOURING ROUTE LOGO (SAVANNAH WAY)

APPROVED AS OFFICIAL TRAFFIC SIGN

Arrivedas

PRINCIPAL ENGINEER (Traffic Engineering Practice) 10/02/23

Date

TL-Q02 6

Page 6 of 11

AIII

JAME

**LOGO INITIALS** 

LOGO IMAGE

EXAMPLE

# AUSTRALIA'S COUNTRY WAY









Department of Transport and Main Roads Infrastructure Management & Delivery Division

Designed RH 02/23

Checked JP 02/23 Scale Not to Scale STATE STRATEGIC TOURING ROUTE LOGO (AUSTRALIA'S COUNTRY WAY)

APPROVED AS OFFICIAL TRAFFIC SIGN

ALL

PRINCIPAL ENGINEER (Traffic Engineering Practice) 10/02/23 Date TL-Q02\_7

Page 7 of 11

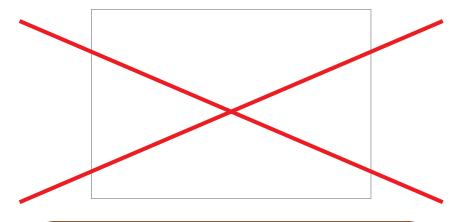
**LOGO INITIALS** 

**LOGO IMAGE** 

**EXAMPLE** 

# **CAPRICORN** WAY









Department of Transport and Main Roads Infrastructure Management & Delivery Division

Designed RH 02/23 Checked JP 02/23

Scale Not to Scale

### STATE STRATEGIC TOURING **ROUTE LOGO** (CAPRICORN WAY)

APPROVED AS OFFICIAL TRAFFIC SIGN

PRINCIPAL ENGINEER (Traffic Engineering Practice) 10/02/23 Date

TL-Q02 8 Page 8 of 11

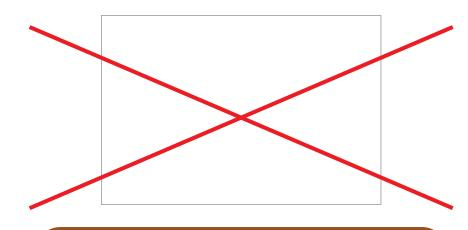
**LOGO INITIALS** 

**LOGO IMAGE** 

**EXAMPLE** 

# LEICHHARDT WAY









Department of Transport and Main Roads Infrastructure Management & Delivery Division

Designed RH 02/23

Checked JP 02/23 Scale Not to Scale STATE STRATEGIC TOURING ROUTE LOGO (LEICHHARDT WAY)

APPROVED AS OFFICIAL TRAFFIC SIGN

And

PRINCIPAL ENGINEER (Traffic Engineering Practice) 10/02/23 Date TL-Q02\_9

Page 9 of 11


**LOGO INITIALS** 

**LOGO IMAGE** 

**EXAMPLE** 

# ADVENTURE WAY









Department of Transport and Main Roads Infrastructure Management & Delivery Division

Designed RH 02/23

Checked JP 02/23

Scale Not to Scale STATE STRATEGIC TOURING ROUTE LOGO (ADVENTURE WAY)

APPROVED AS OFFICIAL TRAFFIC SIGN

And

PRINCIPAL ENGINEER (Traffic Engineering Practice)

10/02/23

Date

TL-Q02\_10

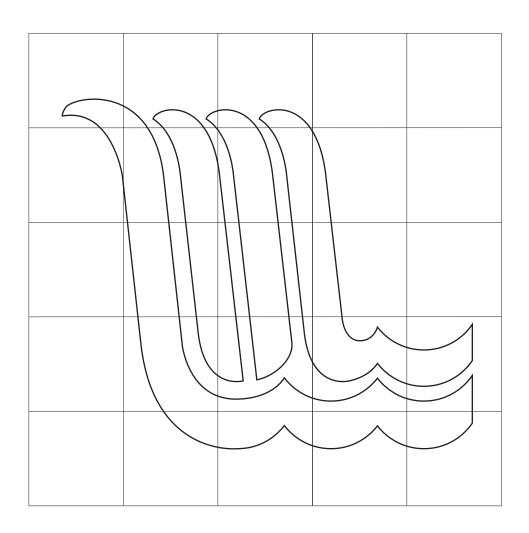
Page 10 of 11

SSTR	Individual SSTR image or initials as route name as a logo
Pacific Coast Way	Route name initials (PCW)
Matilda Way	Individual SSTR logo
Warrego Way	Route name Initials(WW)
Overlanders Way	Individual SSTR logo
Great Inland Way	Individual SSTR logo
Savannah Way	Individual SSTR logo
Australia's Country Way	Route name initials (ACW) – see note 2 below
Capricorn Way	Route name initials (CW)
Leichhardt Way	Route name initials (LW)
Adventure Way	Route name initials (LW)

#### **Notes**

- 1. The table above reflects the choice of either the individual SSTR logo or their route name initials as a logo for each of the SSTRs.
- 2. Australia's Country Way initially had a mix of its individual SSTR logo and the initials style logo (ACW) used on the SSTR identification signs along this route. In order to achieve a consistent approach, as existing SSTR identification signs require replacement, the SSTR logo will be replaced by the initials style logo (ACW). Over time this will provide a consistent route initials style approach along this route.

<b>Queensland</b> Government			STATE STRATEGIC TOURING ROUTE LOGO NOTES				
Department of Transport and Main Roads Infrastructure Management & Delivery Division		APPROVED AS OFFICIAL TRA	D AS OFFICIAL TRAFFIC SIGN			2_11	
Designed RH 02/23	Checked JP 02/23	Scale Not to Scale	PRINCIPAL ENGINEER (Traffic Engineering Practice)	Date	Page 11 of 11		of 11



Retroreflective white



Retroreflective brown



	Queensland
AUDAX AT HIDEIS	Government

APPROVED AS OFFICIAL TRAFFIC SIGN

Department of Transport and Main Roads Infrastructure Management & Delivery Division

Designed RH 04/21

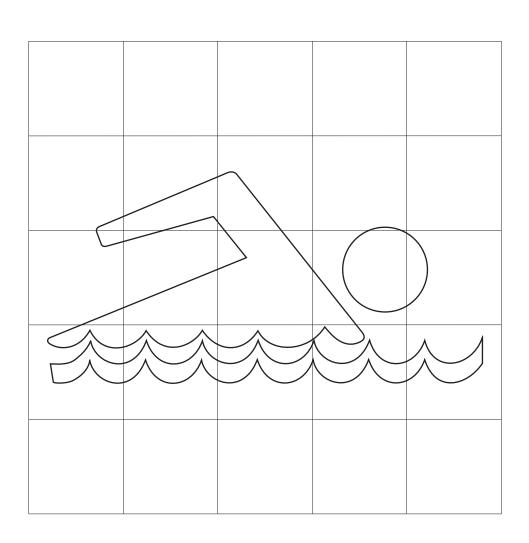
Checked DJ 04/21 Scale Not to Scale PRINCIPAL ENGINEER (Traffic Engineering) 06/04/21 Date

TOURIST SIGN SYMBOL

"WATERFALL"

TS-Q01

Α





Retroreflective brown

Retroreflective white



	<b>Queensland</b> Government
AUDAX AT FIDELIS	Government

# TOURIST SIGN SYMBOL "SWIMMING"

Department of Transport and Main Roads Infrastructure Management & Delivery Division APPROVED AS OFFICIAL TRAFFIC SIGN

Designed RH 07/21

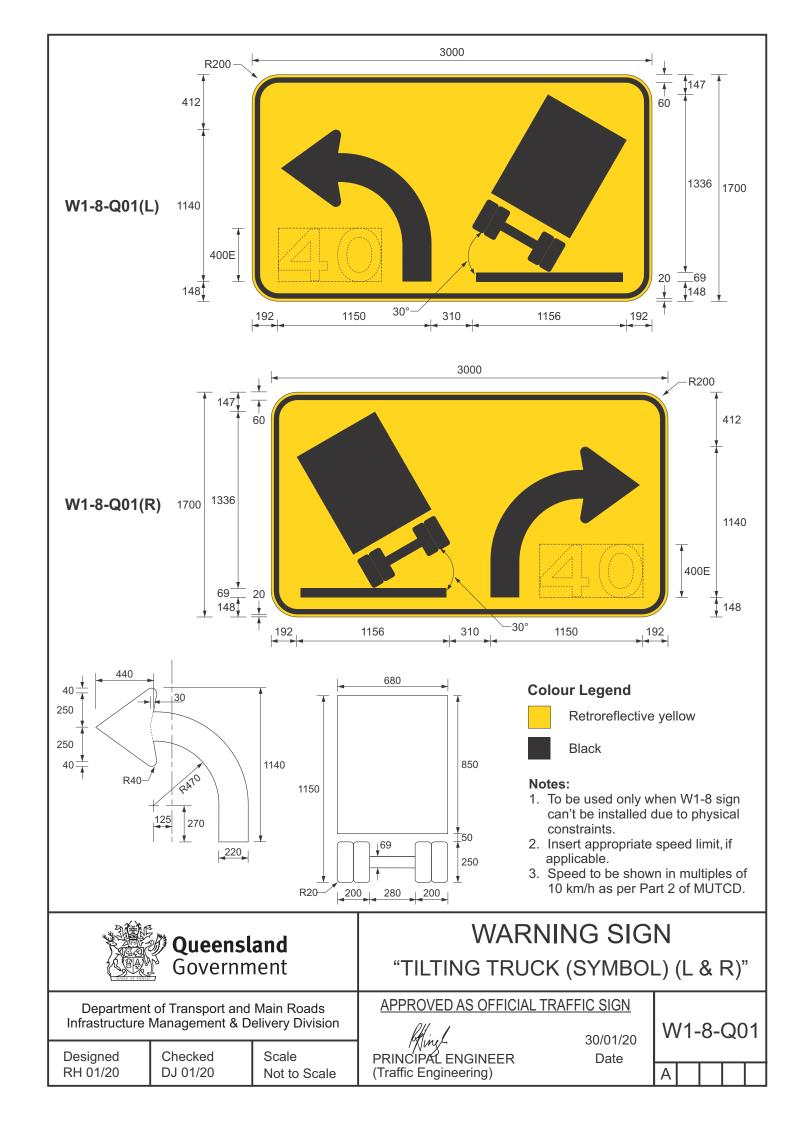
Checked DJ 07/21 Scale Not to Scale A/PRINCIPAL ENGINEER (Traffic Engineering)

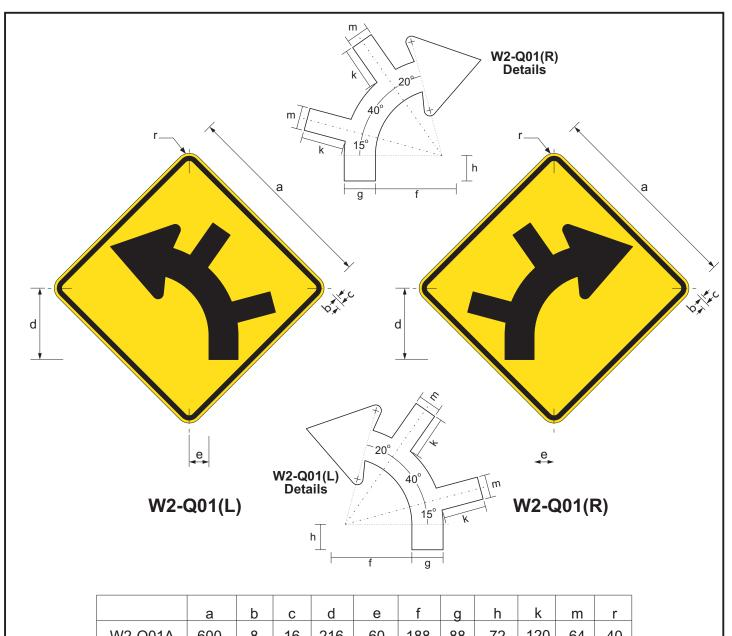
26/07/21 Date TS-Q02

4

# Signface Design Specifications

"W" Q-Series





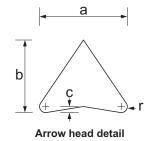
	а	b	С	d	е	f	g	h	k	m	r
W2-Q01A	600	8	16	216	60	188	88	72	120	64	40
W2-Q01B	750	10	20	270	75	235	110	90	150	80	50
W2-Q01C	900	12	24	324	90	282	132	108	180	96	60
W2-Q01D	1200	16	32	432	120	376	176	144	300	128	80



Black



Retroreflective yellow



	а	b	С	r
ARROW HEAD A	232	192	16	16
ARROW HEAD B	290	240	20	20
ARROW HEAD C	348	288	24	24
ARROW HEAD D	464	384	32	32

# **Queensland**Government

### WARNING SIGN "SUCCESSIVE SIDE ROAD JUNCTION ON A CURVE"

Infrastructure Management & Delivery Division

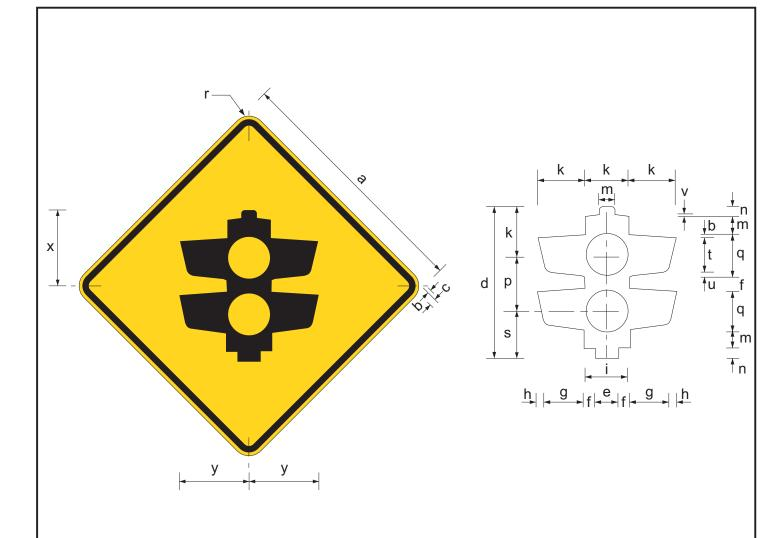
Designed TV 12/10

Checked DJ 12/10 Scale Not to Scale APPROVED AS OFFICIAL TRAFFIC SIGN

ACTING PRINCIPAL ENGINEER (Traffic Engineering)

21/01/13 Date W2-Q01

ЯВ



	а	b	С	d	е	f	g	h	i	k	m	n	р	q	s	t	u	٧	Х	у	r
W3-Q01A	600	8	16	364	56	28	92	20	96	112	44	24	132	100	116	80	12	4	182	168	40
W3-Q01B	750	10	20	455	70	35	115	25	120	140	55	30	165	125	145	100	15	5	228	210	50



Black



Retroreflective yellow

**Note:** This sign shall only be used at emergency service facilities in accordance with AS1742.14, Clause 7.1(a).



# WARNING SIGN "SIGNALS AHEAD"

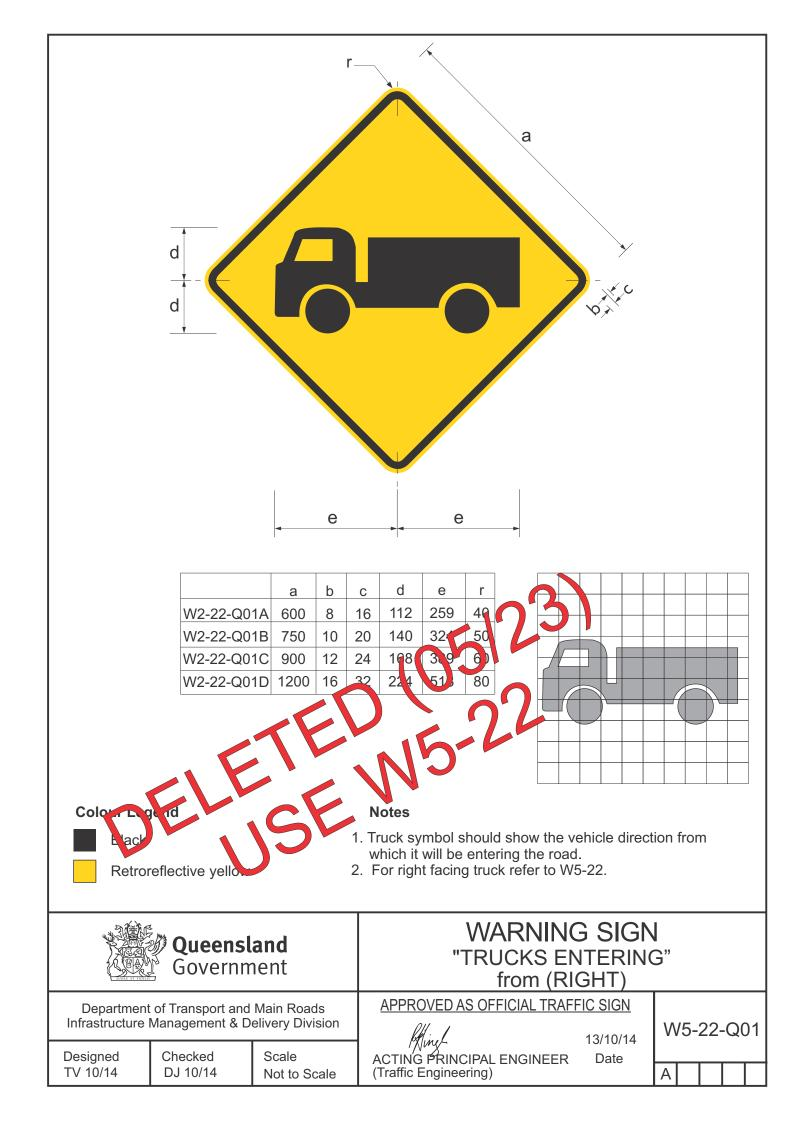
Infrastructure Management & Delivery Division

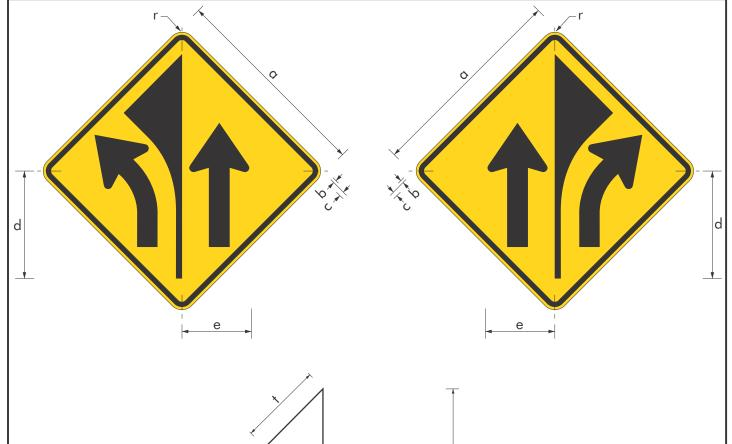
Designed RH 8/95 Checked DJ 03/19 Scale Not to Scale PRINCIPAL ENGINEER (Traffic Engineering)

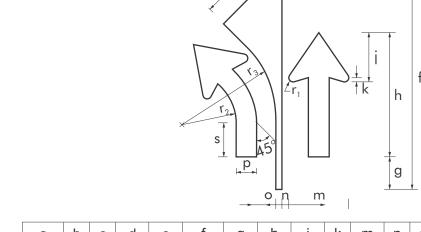
APPROVED AS OFFICIAL TRAFFIC SIGN

05/03/19 Date W3-Q01

AВ







	а	b	С	d	е	f	g	h	j	k	m	n	0	р	S	t	r	r <sub>1</sub>	r <sub>2</sub>	r <sub>3</sub>
Α	600	8	16	316	204	660	96	365	145	12	176	20	18	60	100	244	40	12	160	300
В	750	10	20	395	255	825	120	456	181	15	220	25	22	75	125	305	50	15	200	375
С	900	12	24	474	306	990	144	547	217	18	264	30	26	90	150	366	60	18	240	450
D	1200	16	32	632	408	1320	191	730	290	24	352	40	36	120	200	488	80	24	320	600

Black (symbols and border)

Retroreflective yellow (background)



# WARNING SIGN LANE SUBTRACTED (L & R)

Department of Transport and Main Roads Infrastructure Management & Delivery Division

Designed RH 09/23

Checked JP 09/23

Scale Not to Scale And ENGLISH

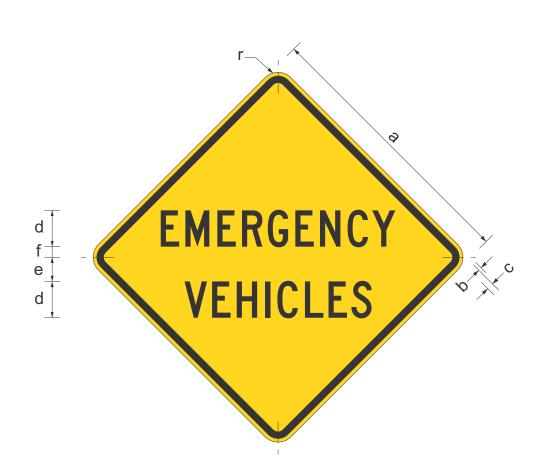
PRINCIPAL ENGINEER (Traffic Engineering Practice)

APPROVED AS OFFICIAL TRAFFIC SIGN

07/09/23

Date

W5-35-Q01



	а	b	С	d	е	f	r
Α	600	10	20	80C	52	23	40
В	750	10	20	100C	65	29	50
С	900	15	30	120C	80	35	60



Retroreflective yellow



Black



## **EMERGENCY VEHICLES**

APPROVED AS OFFICIAL TRAFFIC SIGN

WARNING SIGN

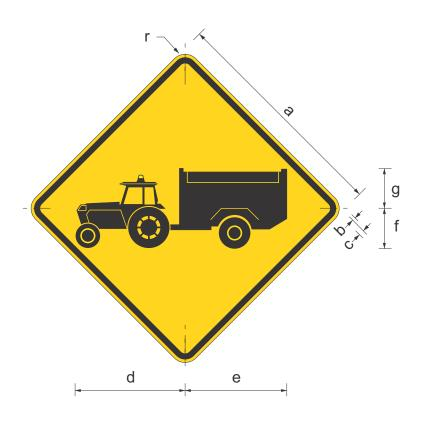
Department of Transport and Main Roads Infrastructure Management & Delivery Division

Designed RH 05/23 Checked JP 05/23

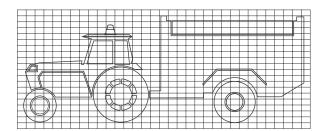
Scale Not to Scale PRINCIPAL ENGINEER (Traffic Engineering Practice) 22/05/23

Date

W5-36-Q01



	а	b	С	d	е	f	g	r
Α	600	10	20	291	269	107	105	40
В	750	10	20	364	336	134	132	50
С	900	15	30	436	404	160	157	60



Note: Sign is to be used with supplementary plate W8-Q15.

#### Colour Legend

Retroreflective yellow

Black



Example use



Department of Transport and Main Roads Infrastructure Management & Delivery Division

Designed RH 06/99 Checked JP 05/23

Scale Not to Scale

## **WARNING SIGN** CANE VEHICLE CROSSING

APPROVED AS OFFICIAL TRAFFIC SIGN

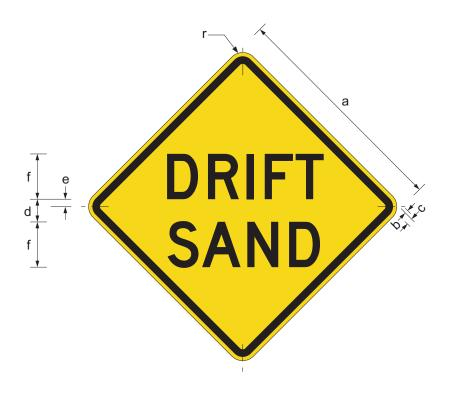
PRINCIPAL ENGINEER

(Traffic Engineering Practice)

11/05/23

Date

W5-50-Q01



	а	b	С	d	е	f	r
W5-Q04A	600	10	20	60	20	120D	40
W5-Q04B	750	10	20	75	25	150D	50
W5-Q04C	900	15	30	90	30	180D	60

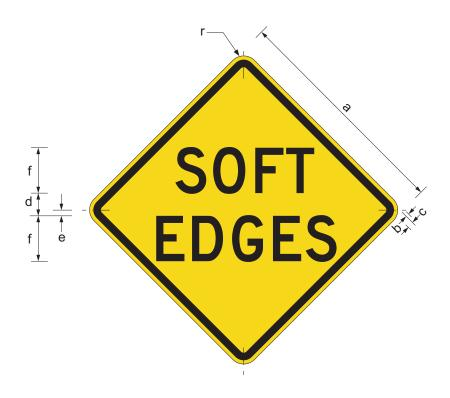


Retroreflective yellow



Black (legend and border)

	Queensl Governm			NG SIGI T SAND"	N		
	t of Transport and Management & D		APPROVED AS OFFICIAL TR	20/06/16	W5-	Q0	4
Designed RH 8/95	Checked JD 8/95	Scale Not to Scale	PRINCIPAL ENGINEER (Traffic Engineering)	Date	AВ		



	а	b	С	d	е	f	r
W5-Q05A	600	10	20	60	15	120D	40
W5-Q05B	750	10	20	75	19	150D	50
W5-Q05C	900	15	30	90	22	180D	60



Retroreflective yellow



Designed

RH 8/95

Black (legend and border)

	<b>Queensland</b> Government
Department of	Transport and Main F

## **WARNING SIGN** "SOFT EDGES"

Department of Transport and Main Roads Infrastructure Management & Delivery Division

Checked Scale JD 8/95

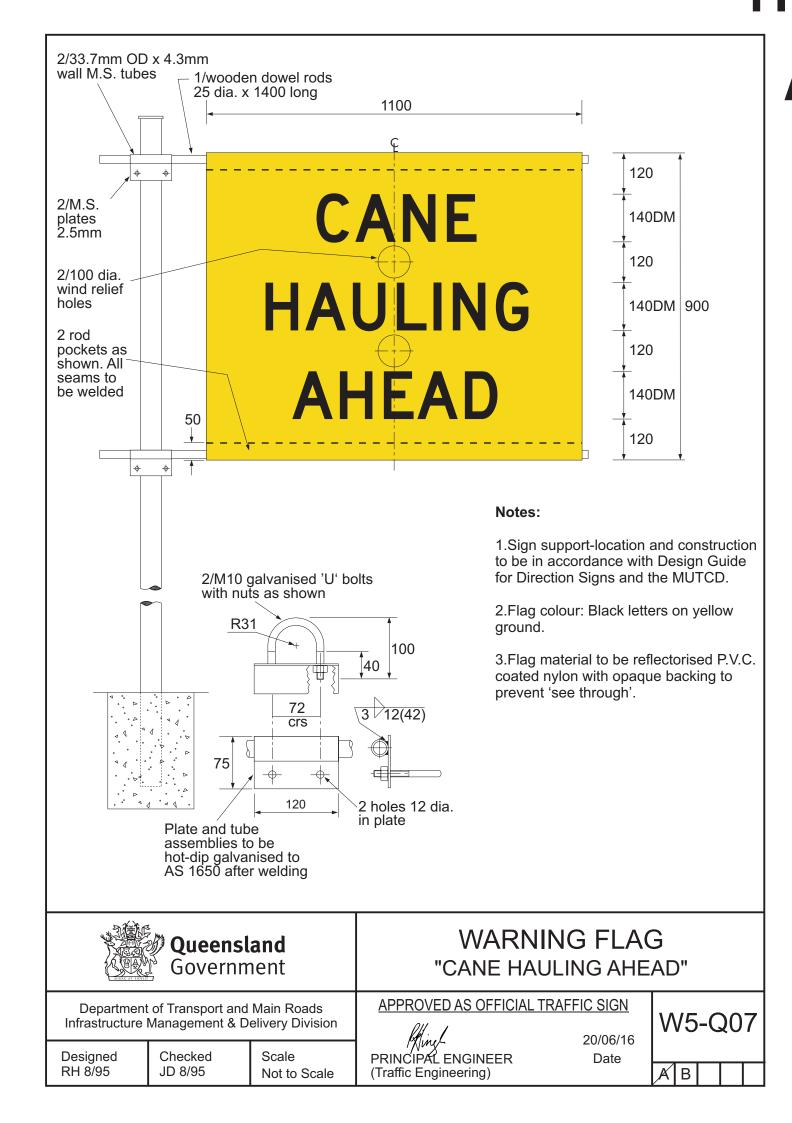
Not to Scale

PRINCIPAL ENGINEER (Traffic Engineering)

APPROVED AS OFFICIAL TRAFFIC SIGN

20/06/16 Date

W5-Q05









#### **Examples**

### Colour Legend

- Retroreflective white
- Retroreflective yellow
- Black

#### Notes:

- 1. This sign may be used for the warning of wandering stock due to adjacent unfenced property. Refer to MUTCD Part 2.
- \* Insert appropriate station / property name e.g. DULKANINNA STATION. If no station / property name is required, omit and reduce the height of the sign by 300 mm (see example).
- 3. \*\* Where there is no need to include a distance, omit NEXT X km and centre the legend vertically on the sign (see example).

APPROVED AS OFFICIAL TRAFFIC SIGN



WARNING SIGN
WANDERING STOCK NEXT ...km

Department of Transport and Main Roads Infrastructure Management & Delivery Division

Designed TV 03/11


Checked JP 03/23

Scale Not to Scale \_Aij\_

PRINCIPAL ENGINEER (Traffic Engineering Practice)

24/03/23 Date W5-Q10\_1

Page 1 of 2



**Note:** This sign may be used for the warning of wandering stock due to adjacent unfenced property. Refer to MUTCD Part 2.

#### **Colour Legend**

Retroreflective white

Retroreflective yellow

Black



## WARNING SIGN WANDERING STOCK

APPROVED AS OFFICIAL TRAFFIC SIGN

Department of Transport and Main Roads Infrastructure Management & Delivery Division

Designed TV 03/11

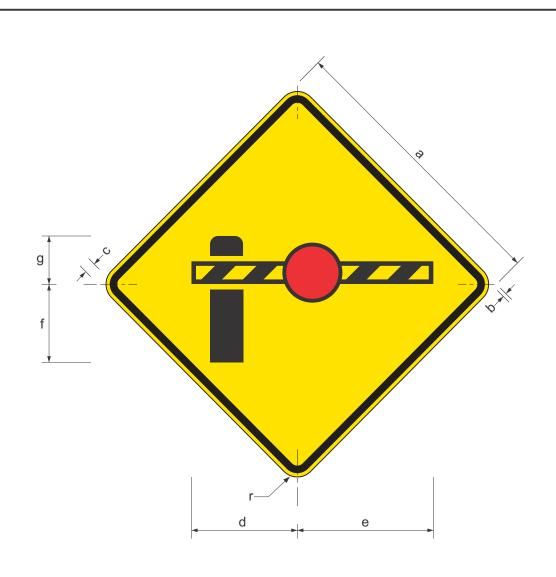
Checked JP 03/23

Scale Not to Scale PRINCIPAL ENGINEER (Traffic Engineering Practice)

24/03/23 Date W5-Q10\_2

Page 2 of 2

ABCDE



	а	b	С	d	е	f	g	r
В	750	10	20	280	360	206	128	50
С	900	15	30	336	432	247	154	60



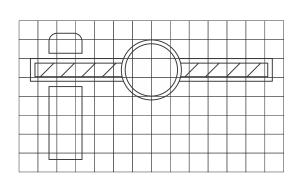
Black



Retroreflective yellow



Retroreflective red



## Queensland Government

Department of Transport and Main Roads
Infrastructure Management & Delivery Division

Designed RH 05/23

Checked JP 05/23 Scale Not to Scale

## WARNING SIGN BOOM BARRIER

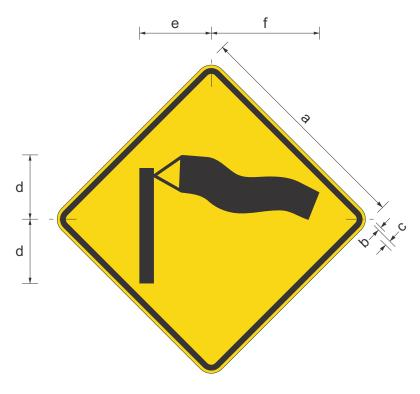
APPROVED AS OFFICIAL TRAFFIC SIGN

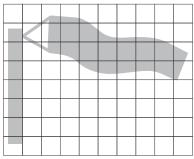
Anie

PRINCIPAL ENGINEER (Traffic Engineering Practice) 22/05/23 Date

W5-Q11

А





	а	b	С	d	е	f	r
Α	600	10	20	170	190	286	40
В	750	10	20	212	238	358	50
С	900	15	30	255	285	429	60

- 1. For use in exposed areas where there is potential vehicle stability issues arising from strong cross winds.
- 2. To be used with W8-Q14, as shown in the example.

## **Colour Legend**

Retroreflective yellow

Black



**Example** 

<b>Queensland</b> Government

## **WARNING SIGN** HIGH WIND AREA

Department of Transport and Main Roads Infrastructure Management & Delivery Division

Designed Checked RH 05/23

JP 05/23

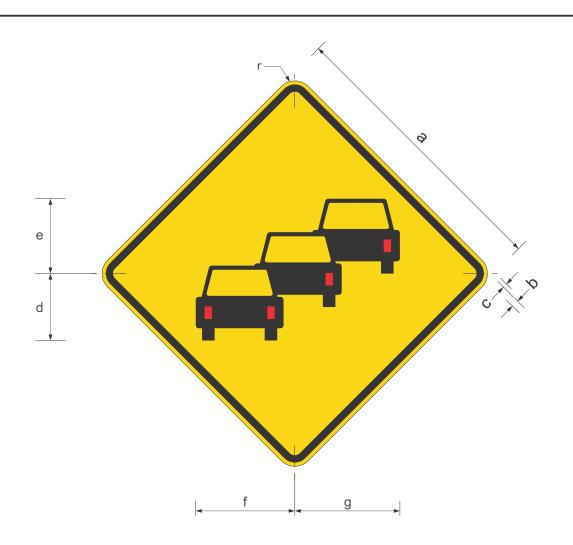
Scale Not to Scale PRINCIPAL ENGINEER (Traffic Engineering Practice)

APPROVED AS OFFICIAL TRAFFIC SIGN

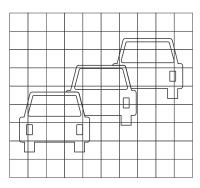
22/05/23

Date

W5-Q12



	а	b	С	d	е	f	g	r
SIZE A	600	10	20	142	158	210	222	40
SIZE B	750	10	20	177	198	262	278	50
SIZE C	900	15	30	213	237	315	333	60



Black

Retroreflective white

Retroreflective yellow



Department of Transport and Main Roads Infrastructure Management & Delivery Division

Designed RH 05/23

Checked JP 05/23

Scale Not to Scale

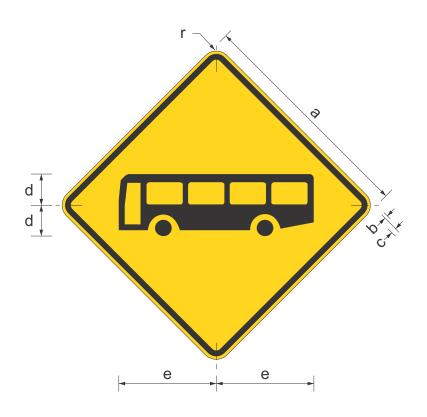
## WARNING SIGN QUEUED TRAFFIC- SYMBOLIC

APPROVED AS OFFICIAL TRAFFIC SIGN

-Aif

PRINCIPAL ENGINEER (Traffic Engineering Practice)

22/05/23 Date W5-Q13



	а	b	С	d	е	r
Α	600	10	20	82	258	40
В	750	10	20	103	322	50
С	900	15	30	123	387	60

Retroreflective white

Retroreflective yellow



## WARNING SIGN BUS ENTERING

Department of Transport and Main Roads Infrastructure Management & Delivery Division

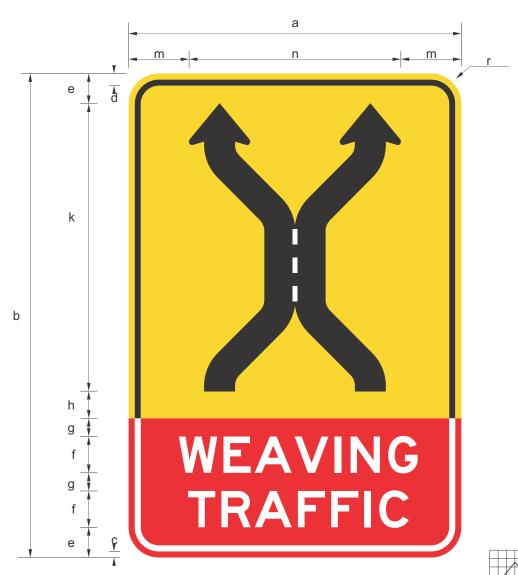
Designed RH 04/23

Checked JP 04/23

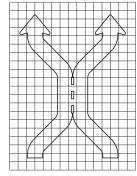
Scale Not to Scale PRINCIPAL ENGINEER (Traffic Engineering Practice)

APPROVED AS OFFICIAL TRAFFIC SIGN

11/04/23 Date W5-Q14



	а	b	С	d	е	f	g	h	k	m	n	r
SIZE A	1100	1600	20	40	100	120E	60	90	950	200	700	100
SIZE B	2200	3200	40	80	200	240E	120	180	1900	400	1400	200



Retroreflective white

Retroreflective red

Retroreflective yellow

Black

#### Notes

- 1. This sign may be used where traffic has only a short distance to cross between adjacent lanes to enter or exit a road.
- 2. Size A to be used in environments of 80km/h or less. Size B should be used at speeds greater than 80 km/h.



## SPECIAL WARNING SIGN WEAVING TRAFFIC

Department of Transport and Main Roads Infrastructure Management & Delivery Division

Designed RH 09/23 Checked JP 09/23

Scale Not to Scale Maj-

PRINCIPAL ENGINEER (Traffic Engineering Practice)

APPROVED AS OFFICIAL TRAFFIC SIGN

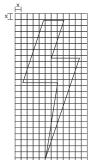
07/09/23

Date

W5-Q15



	а	b	С	d	е	f	g	h	r
SIZE A	600	10	20	20	105	240	100C	80	40
SIZE B	750	10	20	25	131	300	125C	100	50





#### **Examples of use**

#### **Colour Legend**

Retroreflective yellow

Black

#### Notes:

- 1. This sign may be installed in advance of overhead wires transversing a roadway, waterway or thoroughfare.
- 2. \* Where a clearance height may be required to be shown, refer to supplementary plate W8-Q17. See example.
- 3. \*\* At locations where boat masts are at risk of touching overhead wires, refer to W8-Q16. See example.

APPROVED AS OFFICIAL TRAFFIC SIGN




## WARNING SIGN "OVERHEAD WIRES"

Department of Transport and Main Roads Infrastructure Management & Delivery Division

Designed Checked TV 2/14 JP 08/23

Scale Not to Scale PRINCIPAL ENGINEER (Traffic Engineering Practice) 08/05/23 Date W5-Q16



	а	b	С	d	е	f	r
SIZE A	600	10	20	100C	50	20	40
SIZE B	750	10	20	125C	63	25	50
SIZE C	900	15	30	150C	75	30	60



Black



Retroreflective yellow

#### **Notes**

1. This sign may be used to warn of the possibility of vehicles being inhibited from entering a driveway or property at a normal turning speed due to some form of constraint such as the opening of automatic gateways or pedestrian traffic.



**WARNING SIGN SLOW TURNING TRAFFIC** 

Department of Transport and Main Roads Infrastructure Management & Delivery Division

Designed RH 05/23 Checked JP 05/23


Scale Not to Scale

PRINCIPAL ENGINEER (Traffic Engineering Practice)

APPROVED AS OFFICIAL TRAFFIC SIGN

22/05/23 Date

W5-Q17



	а					f					
SIZE A	450	600	10	30	45	50D	25	30	265	60D	50
SIZE B	900	1200	10	30	90	100D	50	60	530	120D	100

- 1. This sign is approved for use in the Far North District in accordance with a relevant Road Corridor Permit.
- 2. This sign shall only be used in accordance with a District Wildlife Management Plan following recent confirmed sightings.
- 3. The sign shall be installed for an initial period of 5 days. Following this period reassessment is required for each subsequent 5-day period.
- 4. Signs should be located a minimum of 2 metres from the road edge line or in line with road edge guide posts, whichever is greater.
- 5. Where a sign is installed behind a kerb, it shall be 300 mm clear of the face of the kerb.
- 6. Signs should be spaced 0.6V (V=posted speed limit of the road) from other traffic signs in accordance with MUTCD Part 2 Clause D.2.2.
- 7. For further information regarding the installation of wildlife warning and awareness signs, refer to the MUTCD Part 2.

#### **Colour Legend**



Retroreflective yellow



Black



WARNING SIGN
BEWARE CASSOWARY
RECENT CROSSINGS

Department of Transport and Main Roads Infrastructure Management & Delivery Division

Designed RH 06/23

Checked JP 12/23

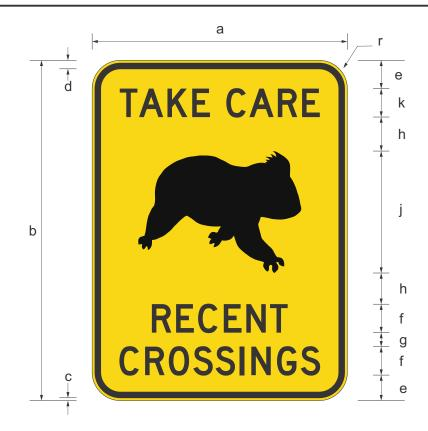
Scale Not to Scale Allen

09/08/24 Date W5-Q18\_1

Page 1 of 7

PRINCIPAL ENGINEER (Traffic Engineering Practice)

APPROVED AS OFFICIAL TRAFFIC SIGN



	а	b	С	d	е	f	g	h	j	k	r
SIZE A	450	600	10	30	45	50D	25	55	215	60D	50
SIZE B	900	1200	10	30	90	100D	50	110	430	120D	100

- 1. Where this sign is installed by an organisation other than the road authority, a relevant Road Corridor Permit may be required.
- 2. This sign shall only be used in accordance with a District Wildlife Management Plan following recent confirmed sightings.
- The sign shall be installed for an initial period of 5 days. Following this period reassessment is required for each subsequent 5-day period.
- 4. Signs should be located a minimum of 2 metres from the road edge line or in line with road edge guide posts, whichever is greater.
- 5. Where a sign is installed behind a kerb, it shall be 300 mm clear of the face of the kerb.
- 6. Signs should be spaced 0.6V (V=posted speed limit of the road) from other traffic signs in accordance with MUTCD Part 2 Clause D.2.2.
- 7. For further information regarding the installation of wildlife warning and awareness signs, refer to the MUTCD Part 2.

APPROVED AS OFFICIAL TRAFFIC SIGN

#### **Colour Legend**

Retroreflective yellow



Black



WARNING SIGN TAKE CARE KOALAS RECENT CROSSINGS

Department of Transport and Main Roads Infrastructure Management & Delivery Division

Designed RH 06/23

Checked JP 12/23 Scale Not to Scale Allen PRINCIPAL ENGINEER

(Traffic Engineering Practice)

09/08/24

Date

W5-Q18\_2 Page 2 of 7

Page 2 of 7



- 1. Where this sign is installed by an organisation other than the road authority, a relevant Road Corridor Permit may be required.
- 2. This sign shall only be used in accordance with a District Wildlife Management Plan following recent confirmed sightings.
- The sign shall be installed for an initial period of 5 days. Following this period reassessment is required for each subsequent 5-day period.
- 4. Signs should be located a minimum of 2 metres from the road edge line or in line with road edge guide posts, whichever is greater.
- 5. Where a sign is installed behind a kerb, it shall be 300 mm clear of the face of the kerb.
- 6. Signs should be spaced 0.6V (V=posted speed limit of the road) from other traffic signs in accordance with MUTCD Part 2 Clause D.2.2.
- 7. For further information regarding the installation of wildlife warning and awareness signs, refer to the MUTCD Part 2.

APPROVED AS OFFICIAL TRAFFIC SIGN

#### **Colour Legend**



Retroreflective yellow



Black



WARNING SIGN
WILDLIFE RECENT CROSSINGS

Department of Transport and Main Roads Infrastructure Management & Delivery Division

Designed RH 06/23

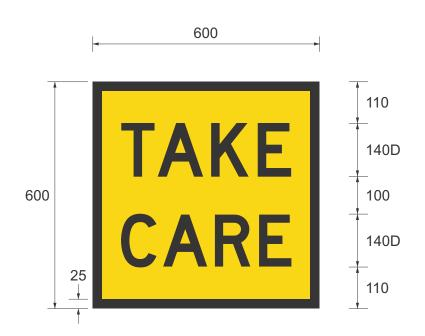
Checked JP 12/23

Scale Not to Scale PRINCIPAL ENGINEER

(Traffic Engineering Practice)

09/08/24 Date W5-Q18\_3

Page 3 of 7







Example use



Retroreflective yellow



Black

This sign is approved only for use with W5-Q18\_5 and either W5-Q18 6 or W5-Q18 7 in a multi message frame. Refer to examples.



### TAKE CARE

APPROVED AS OFFICIAL TRAFFIC SIGN

MULTI-MESSAGE SIGN PLATE

Department of Transport and Main Roads Infrastructure Management & Delivery Division

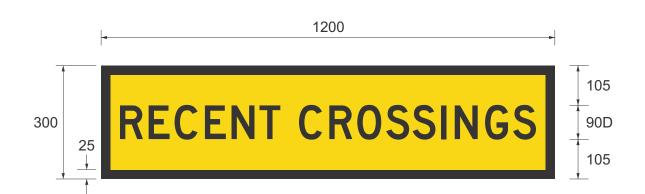
Designed RH 06/23 Checked JP 12/23

Scale Not to Scale

09/08/24 Date

W5-Q18 4 Page 4 of 7

PRINCIPAL ENGINEER (Traffic Engineering Practice) В





#### Example use

#### **Colour Legend**



Retroreflective yellow



Black

This sign is approved only for use with W5-Q18\_4 and either W5-Q18 6 or W5-Q18 7 in a multi message frame. Refer to examples.



Department of Transport and Main Roads Infrastructure Management & Delivery Division

Designed RH 06/23 Checked JP 12/23

Scale Not to Scale

## **MULTI-MESSAGE SIGN PLATE**

RECENT CROSSINGS

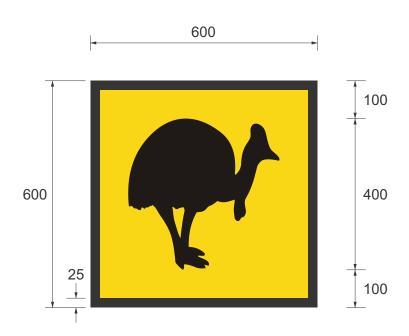
APPROVED AS OFFICIAL TRAFFIC SIGN

PRINCIPAL ENGINEER (Traffic Engineering Practice) 09/08/24 Date

W5-Q18 5

Page 5 of 7

В





W5-Q18\_5
Example use

#### **Colour Legend**

Retroreflective yellow



Black

#### Note:

This sign is approved only for use with W5-Q18\_4 and W5-Q18\_5 in a multi message frame. Refer to example.



## MULTI-MESSAGE SIGN PLATE

**CASSOWARY** 

Department of Transport and Main Roads Infrastructure Management & Delivery Division

Designed RH 06/23

Checked JP 12/23

Scale Not to Scale PRINCIPAL ENGINEER (Traffic Engineering Practice)

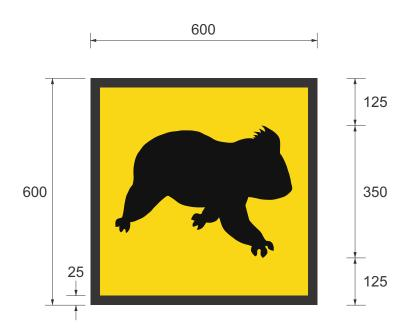
APPROVED AS OFFICIAL TRAFFIC SIGN

09/08/24

Date \_\_\_

W5-Q18\_6 Page 6 of 7

В





W5-Q18\_5
Example use



Retroreflective yellow



Black

#### Note:

This sign is approved only for use with W5-Q18\_4 and W5-Q18\_5 in a multi message frame. Refer to example.



### **MULTI-MESSAGE SIGN PLATE**

**KOALAS** 

Department of Transport and Main Roads Infrastructure Management & Delivery Division

Designed RH 06/23

Checked JP 12/23

Scale
Not to Scale

Allen

PRINCIPAL ENGINEER (Traffic Engineering Practice)

APPROVED AS OFFICIAL TRAFFIC SIGN

09/08/24 Date W5-Q18\_7

Page 7 of 7



Retroreflective white

Retroreflective green

Retroreflective yellow

Black

#### Notes

- 1. For information on the use of this sign refer to Queensland MUTCD Part 2.
- 2. \* Alternative wildlife warning signs given in the Queensland MUTCD Part 2 may be substituted as appropriate.



SPECIAL WARNING SIGN
CONSERVATION AREA
FOR WILDLIFE - NEXT ..km

Department of Transport and Main Roads Infrastructure Management & Delivery Division

Designed RH 06/23

Checked JP 06/23

Scale Not to Scale -Ail

PRINCIPAL ENGINEER

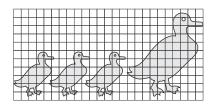
(Traffic Engineering Practice)

APPROVED AS OFFICIAL TRAFFIC SIGN

08/06/23 Date W5-Q19



	а	b	С	d	е	f	g	h	k	m	n	r
SIZE A	750	600	10	30	50	250	47	90D	43	60D	60	50
SIZE B	900	700	10	30	60	300	40	110D	50	70D	70	50



Retroreflective white

Retroreflective green

#### Notes:

- 1. For information on the use of this sign refer to Queensland MUTCD Part 2.
- 2. The supplementary plate W8-Q18 may be installed if motorists are likely to encounter animals over a kilometre of road.



WILDLIFE SIGN "CARE FOR WILDLIFE - DUCKS"

Department of Transport and Main Roads Infrastructure Management & Delivery Division

Designed RH 06/23 Checked JP 06/23

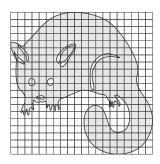
Scale Not to Scale APPROVED AS OFFICIAL TRAFFIC SIGN

PRINCIPAL ENGINEER (Traffic Engineering Practice) 09/06/23 Date

W5-Q20 1 Page 1 of 10



	а	b	С	d	е	f	g	h	k	m	n	r
SIZE A	750	600	10	30	50	250	47	90D	43	60D	60	50
SIZE B	900	700	10	30	60	300	40	110D	50	70D	70	50



Retroreflective white

Retroreflective green

#### Notes:

1. For information on the use of this sign refer to Queensland MUTCD Part 2.

APPROVED AS OFFICIAL TRAFFIC SIGN

2. The supplementary plate W8-Q18 may be installed if motorists are likely to encounter animals over a kilometre of road.



WILDLIFE SIGN
"CARE FOR WILDLIFE - POSSUMS"

Department of Transport and Main Roads Infrastructure Management & Delivery Division

Designed RH 06/23

Checked JP 06/23

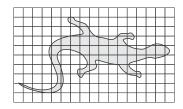
Scale Not to Scale -Aif

PRINCIPAL ENGINEER (Traffic Engineering Practice)

09/06/23 Date W5-Q20\_2 Page 2 of 10



	а	b	С	d	е	f	g	h	k	m	n	r
SIZE A	750	600	10	30	50	250	47	90D	43	60D	60	50
SIZE B	900	700	10	30	60	300	40	110D	50	70D	70	50



Retroreflective white

Retroreflective green

#### Notes:

 For information on the use of this sign refer to Queensland MUTCD Part 2.

APPROVED AS OFFICIAL TRAFFIC SIGN

2. The supplementary plate W8-Q18 may be installed if motorists are likely to encounter animals over a kilometre of road.



WILDLIFE SIGN
"CARE FOR WILDLIFE - LIZARDS"

Department of Transport and Main Roads Infrastructure Management & Delivery Division

Designed RH 06/23

Checked JP 06/23


Scale Not to Scale -Ain-

PRINCIPAL ENGINEER (Traffic Engineering Practice)

09/06/23 Date W5-Q20\_3 Page 3 of 10



	а	b	С	d	е	f	g	h	k	m	n	r
SIZE A	750	600	10	30	80	200	67	90D	43	60D	60	50
SIZE B	900	700	10	30	85	240	75	110D	50	70D	70	50



Retroreflective white

Retroreflective green

#### Notes:

1. For information on the use of this sign refer to Queensland MUTCD Part 2.

APPROVED AS OFFICIAL TRAFFIC SIGN

2. The supplementary plate W8-Q18 may be installed if motorists are likely to encounter animals over a kilometre of road.



WILDLIFE SIGN
"CARE FOR WILDLIFE - ECHIDNAS"

Department of Transport and Main Roads Infrastructure Management & Delivery Division

Designed RH 06/23

Checked JP 06/23

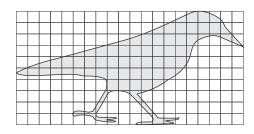
Scale Not to Scale PRINCIPAL ENGINEER

(Traffic Engineering Practice)

09/06/23 Date W5-Q20\_4 Page 4 of 10



	а	b	С	d	е	f	g	h	k	m	n	r
SIZE A	750	600	10	30	80	200	67	90D	43	60D	60	50
SIZE B	900	700	10	30	85	240	75	110D	50	70D	70	50



Retroreflective white

Retroreflective green

#### Notes:

1. For information on the use of this sign refer to Queensland MUTCD Part 2.

APPROVED AS OFFICIAL TRAFFIC SIGN

2. The supplementary plate W8-Q18 may be installed if motorists are likely to encounter animals over a kilometre of road.



## WILDLIFE SIGN "CARE FOR WILDLIFE - SMALL BIRDS"

Department of Transport and Main Roads Infrastructure Management & Delivery Division

Designed RH 06/23 Checked JP 06/23

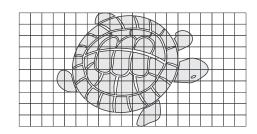
Scale Not to Scale Mail ENCIN

PRINCIPAL ENGINEER (Traffic Engineering Practice)

09/06/23 Date W5-Q20\_5 Page 5 of 10



	а	b	С	d	е	f	g	h	k	m	n	r
SIZE A	750	600	10	30	50	250	47	90D	43	60D	60	50
SIZE B	900	700	10	30	60	300	40	110D	50	70D	70	50



Retroreflective white

Retroreflective green

#### Notes:

1. For information on the use of this sign refer to Queensland MUTCD Part 2.

APPROVED AS OFFICIAL TRAFFIC SIGN

2. The supplementary plate W8-Q18 may be installed if motorists are likely to encounter animals over a kilometre of road.



WILDLIFE SIGN
"CARE FOR WILDLIFE - TURTLES"

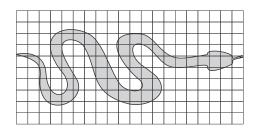
Department of Transport and Main Roads Infrastructure Management & Delivery Division

Designed RH 06/23 Checked JP 06/23

Scale Not to Scale PRINCIPAL ENGINEER (Traffic Engineering Practice) 09/06/23 Date W5-Q20\_6 Page 6 of 10



	а	b	С	d	е	f	g	h	k	m	n	r
SIZE A	750	600	10	30	80	200	67	90D	43	60D	60	50
SIZE B	900	700	10	30	85	240	75	110D	50	70D	70	50



Retroreflective white

Retroreflective green

#### Notes:

1. For information on the use of this sign refer to Queensland MUTCD Part 2.

APPROVED AS OFFICIAL TRAFFIC SIGN

2. The supplementary plate W8-Q18 may be installed if motorists are likely to encounter animals over a kilometre of road.



WILDLIFE SIGN
"CARE FOR WILDLIFE - SNAKES"

Department of Transport and Main Roads Infrastructure Management & Delivery Division

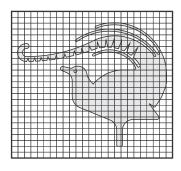
Designed RH 06/23

Checked JP 06/23

Scale Not to Scale PRINCIPAL ENGINEER (Traffic Engineering Practice) 09/06/23 Date W5-Q20\_7 Page 7 of 10



	а	b	С	d	е	f	g	h	k	m	n	r
SIZE A	750	600	10	30	50	250	47	90D	43	60D	60	50
SIZE B	900	700	10	30	60	300	40	110D	50	70D	70	50



Retroreflective white

Retroreflective green

#### Notes:

1. For information on the use of this sign refer to Queensland MUTCD Part 2.

APPROVED AS OFFICIAL TRAFFIC SIGN

2. The supplementary plate W8-Q18 may be installed if motorists are likely to encounter animals over a kilometre of road.



WILDLIFE SIGN
"CARE FOR WILDLIFE - LYREBIRDS"

Department of Transport and Main Roads Infrastructure Management & Delivery Division

Designed RH 06/23 Checked JP 06/23

Scale Not to Scale -Aif

PRINCIPAL ENGINEER (Traffic Engineering Practice)

09/06/23 Date W5-Q20\_8 Page 8 of 10



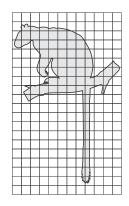
	а	b	С	d	е	f	g	h	k	m	n	r
SIZE A	750	600	10	30	50	250	47	90D	43	60D	60	50
SIZE B	900	700	10	30	60	300	40	110D	50	70D	70	50

- 1. For information on the use of this sign refer to Queensland MUTCD Part 2.
- 2. The supplementary plate W8-Q18 may be installed if motorists are likely to encounter animals over a kilometre of road.

#### **Colour Legend**

Retroreflective white

Retroreflective green





### WILDLIFE SIGN

"CARE FOR WILDLIFE - TREE KANGAROOS"

Department of Transport and Main Roads Infrastructure Management & Delivery Division

Designed RH 06/23 Checked JP 06/23

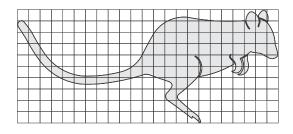
Scale Not to Scale PRINCIPAL ENGINEER (Traffic Engineering Practice)

APPROVED AS OFFICIAL TRAFFIC SIGN

09/06/23 Date W5-Q20\_9 Page 9 of 10



	а	b	С	d	е	f	g	h	k	m	n	r
SIZE A	750	600	10	30	80	200	67	90D	43	60D	60	50
SIZE B	900	700	10	30	85	240	75	110D	50	70D	70	50



Retrore

Retroreflective white



Retroreflective green

#### Notes:

1. For information on the use of this sign refer to Queensland MUTCD Part 2.

APPROVED AS OFFICIAL TRAFFIC SIGN

2. The supplementary plate W8-Q18 may be installed if motorists are likely to encounter animals over a kilometre of road.



### WILDLIFE SIGN

"CARE FOR WILDLIFE - NORTHERN BETTONG"


Department of Transport and Main Roads Infrastructure Management & Delivery Division

Designed RH 06/23 Checked JP 06/23

Scale Not to Scale -Aif

PRINCIPAL ENGINEER (Traffic Engineering Practice)

09/06/23 Date W5-Q20\_10
Page 10 of 10



Retroreflective white

Retroreflective green

#### Notes:

- 1. This sign may be installed at access points to an island to highlight the need to be aware of wildlife on the island, and if required report injured animals.
- 2. For information on the use of this sign refer to Queensland MUTCD Part 2.



Department of Transport and Main Roads Infrastructure Management & Delivery Division

Designed RH 06/23

Checked JP 06/23 Scale Not to Scale

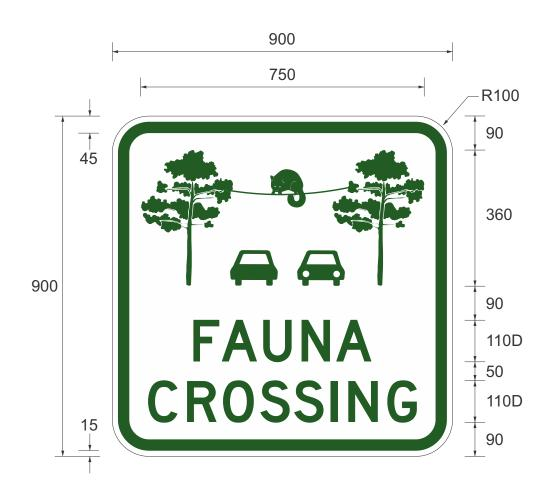
### WILDLIFE INFORMATION SIGN

CARE FOR OUR ISLAND'S WILDLIFE REPORT INJURED ANIMALS PHONE 1300 ANIMAL

APPROVED AS OFFICIAL TRAFFIC SIGN

ALL

PRINCIPAL ENGINEER (Traffic Engineering Practice) 12/06/23 Date W5-Q21




#### Note:

1. For information on the use of this sign refer to Queensland MUTCD Part 2.

#### **Colour Legend**

Retroreflective white

Retroreflective green





WILDLIFE SIGN FAUNA CROSSING

Department of Transport and Main Roads Infrastructure Management & Delivery Division

Designed RH 06/23


Checked JP 06/23

Scale Not to Scale DRINGIPAL ENGINE

PRINCIPAL ENGINEER (Traffic Engineering Practice)

APPROVED AS OFFICIAL TRAFFIC SIGN

12/06/23 Date W5-Q22



	а	b	С	d	е	f	g	h	k	m	n	r
W6-Q01B	750	10	20	45	90	80	200	100D	50	65	260	50
W6-Q01C	900	15	30	54	108	96	240	120D	60	78	312	60



Retroreflective yellow



Black (legend and border)



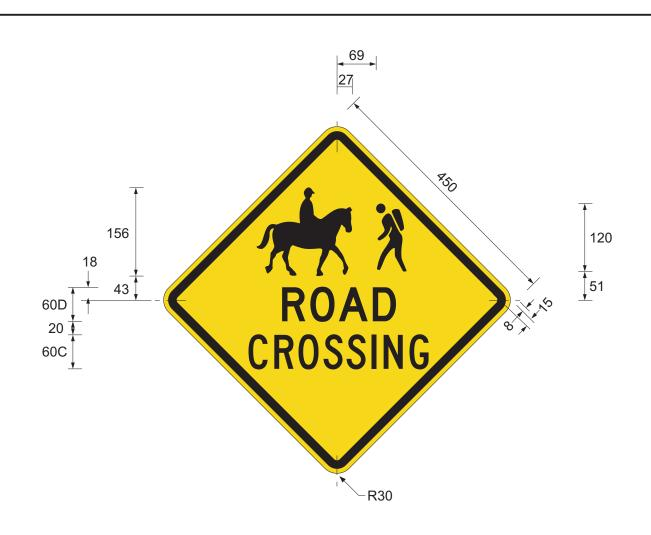
# WARNING SIGN "NATIONAL TRAIL (WITH SYMBOLS)"

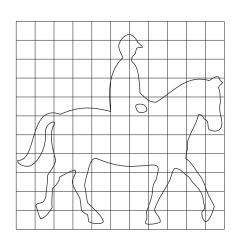
APPROVED AS OFFICIAL TRAFFIC SIGN


Department of Transport and Main Roads Infrastructure Management & Delivery Division

Designed RH 8/95 Checked JD 8/95 Scale Not to Scale PRINCIPAL ENGINEER (Traffic Engineering) 21/06/16 Date W6-Q01

A B









Retroreflective yellow



Black (legend and border)



SIGN ON NATIONAL TRAIL
"ROAD CROSSING (WITH SYMBOLS)"

APPROVED AS OFFICIAL TRAFFIC SIGN

Department of Transport and Main Roads Infrastructure Management & Delivery Division

Designed RH 8/95 Checked JD 8/95 Scale Not to Scale PRINCIPAL ENGINEER (Traffic Engineering) 23/06/16 Date W6-Q02

A B



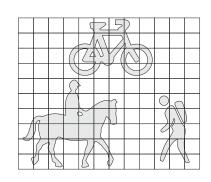
	а	b	С	d	е	f	g	h	k	r
Α	600	10	20	306	82	34	90D	232	207	40
В	750	10	20	382	102	42	112D	290	259	50
С	900	15	30	459	123	51	135D	348	310	60
D	1200	15	30	612	164	68	180D	434	414	80



Black (legend and border)



Retroreflective yellow (background)





### WARNING SIGN

"TRAIL (PEDESTRIAN/CYCLIST/HORSE)"

Department of Transport and Main Roads Infrastructure Management & Delivery Division

Chacked Scale

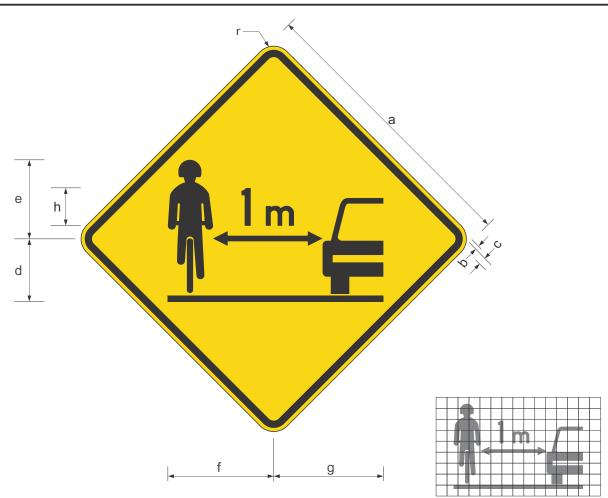
APPROVED AS OFFICIAL TRAFFIC SIGN

PRINCIPAL ENGINEER (Traffic Engineering) 08/02/21 W6-Q03

A

Designed	Checked
RH 05/02	DC 02/21

Scale Not to Scale





	а	b	С	d	е	f	g	h	r
Α	600	10	20	133	167	224	232	80D/60Em	40
В	750	10	20	166	209	280	290	100D/70Em	50
С	900	15	30	200	250	336	348	120D/90Em	60

#### **Example**

THE

ROAD

#### Notes:

W8-Q11

### Colour Legend

Retroreflective yellow



Black

- 1. This sign may be used in speed zones of 60 km/h or less to remind drivers of their obligation to passing bicycle riders under the Queensland Road Rules.
- 2. This sign shall not be used as a stand-alone sign and must be supplemented with "Share the Road" supplementary plate (W8-Q11). See example.

WARNING SIGN

CYCLIST/MOTORIST SEPARATION



Department of Transport and Main Roads
Infrastructure Management & Delivery Division

Designed RH 02/21

Checked JP 12/23

Scale Not to Scale

## 60km/h OR LESS SPEED ZONES APPROVED AS OFFICIAL TRAFFIC SIGN

A /

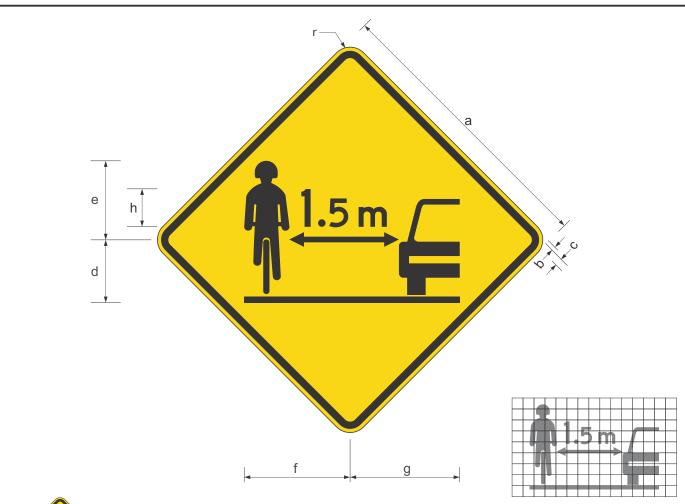
13/12/23 Date

Page 1 of 2

W6-Q04 1

A B

PRINCIPAL ENGINEER (Traffic Engineering)





	а	b	С	d	е	f	g	h	r
Α	600	10	20	133	167	224	232	80D/60Em	40
В	750	10	20	166	209	280	290	100D/70Em	50
С	900	15	30	200	250	336	348	120D/90Em	60

#### **Example**

#### Notes:

#### Colour Legend

Retroreflective yellow



**Black** 

- 1. This sign may be used in speed zones of more than 60 km/h to remind drivers of their obligation to passing bicycle riders under the Queensland Road Rules.
- 2. This sign shall not be used as a stand-alone sign and must be supplemented with "Share the Road" supplementary plate (W8-Q11). See example.

WARNING SIGN

CYCLIST/MOTORIST SEPARATION

GREATER THAN 60km/h SPEED ZONES



APPROVED AS OFFICIAL TRAFFIC SIGN

Department of Transport and Main Roads Infrastructure Management & Delivery Division

Designed RH 02/21

Checked JP 12/23

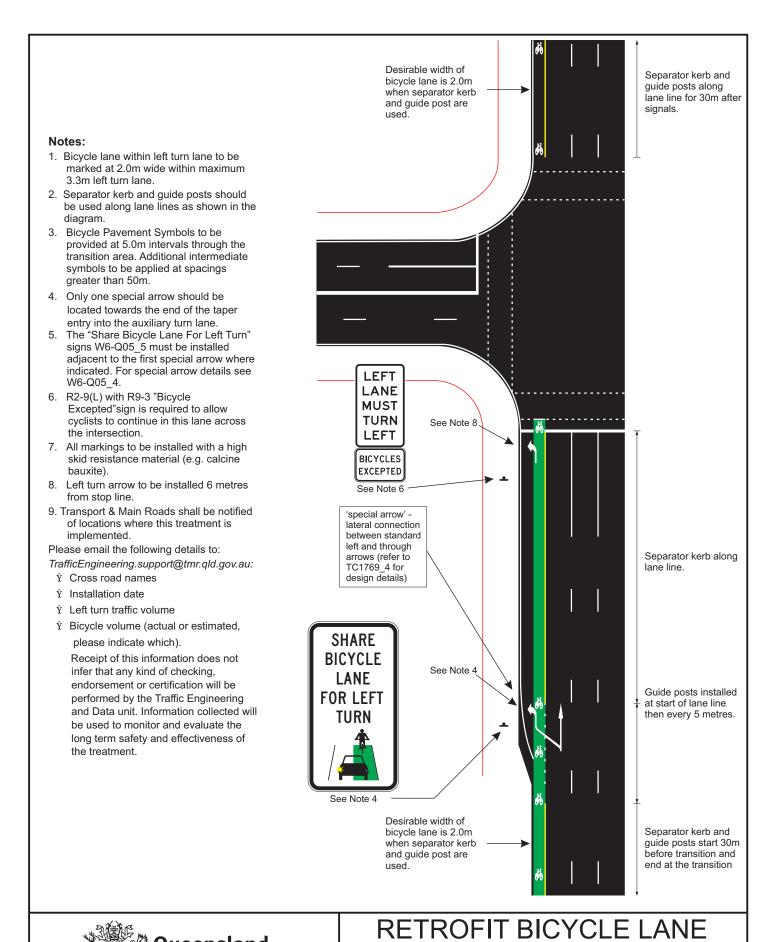
Scale Not to Scale PRINCIPAL ENGINEER (Traffic Engineering)

13/12/23 Date

W6-Q04 2

Page 2 of 2

В





IN A LEFT TURN LANE "SIGNALISED INTERSECTION"

Department of Transport and Main Roads Infrastructure Management & Delivery Division

Designed RH 02/21 Checked DJ 02/21

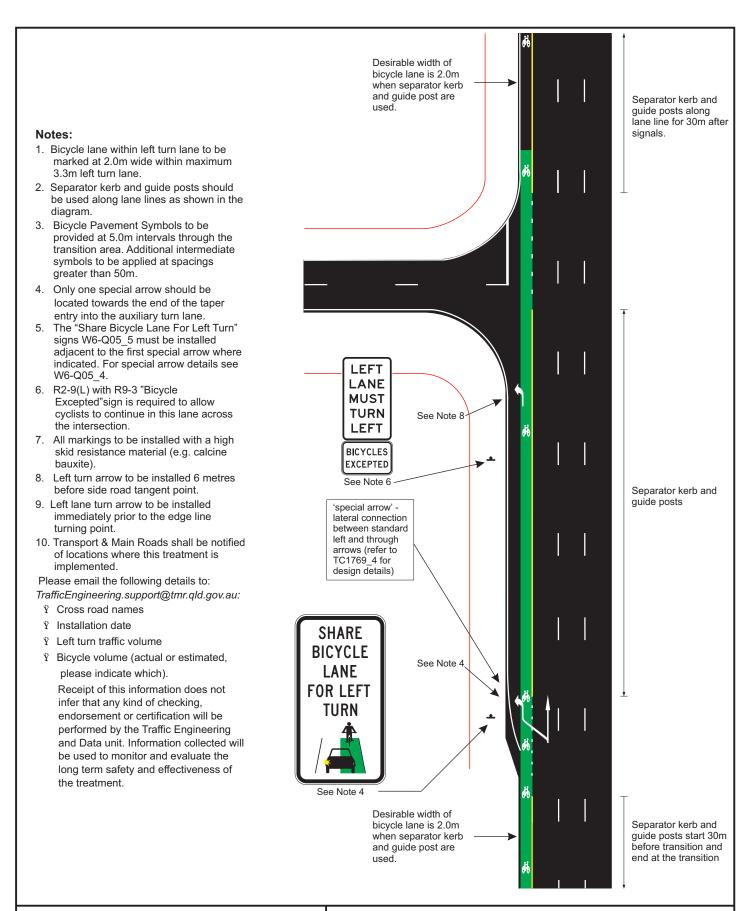
Scale Not to Scale APPROVED AS OFFICIAL TRAFFIC SIGN

PRINCIPAL ENGINEER (Traffic Engineering)

26/02/21

W6-Q05 1 Page 1 of 6

Date





# RETROFIT BICYCLE LANE IN A LEFT TURN LANE "UNSIGNALISED INTERSECTION"

Department of Transport and Main Roads
Infrastructure Management & Delivery Division

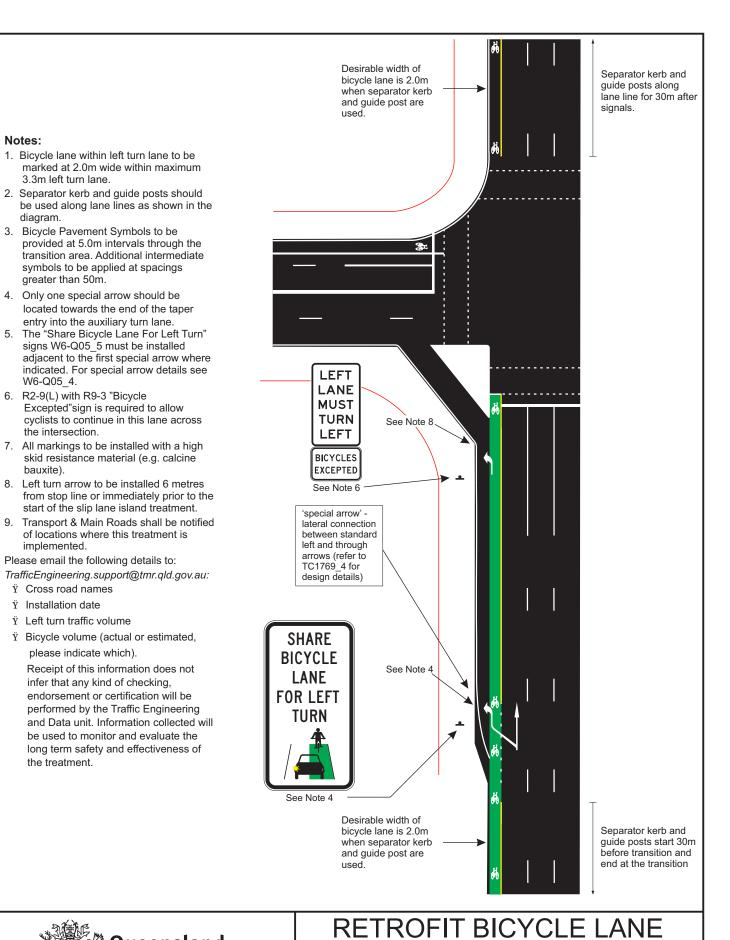
APPROVED AS OFFICIAL TRAFFIC SIGN

Out

Designed RH 02/21 Checked DJ 02/21 Scale Not to Scale PRINCIPAL ENGINEER (Traffic Engineering) 26/02/21 Date W6-Q05\_2

Page 2 of 6

4 | | |





IN A LEFT TURN LANE "SIGNALISED INTERSECTION WITH SLIPLANE"

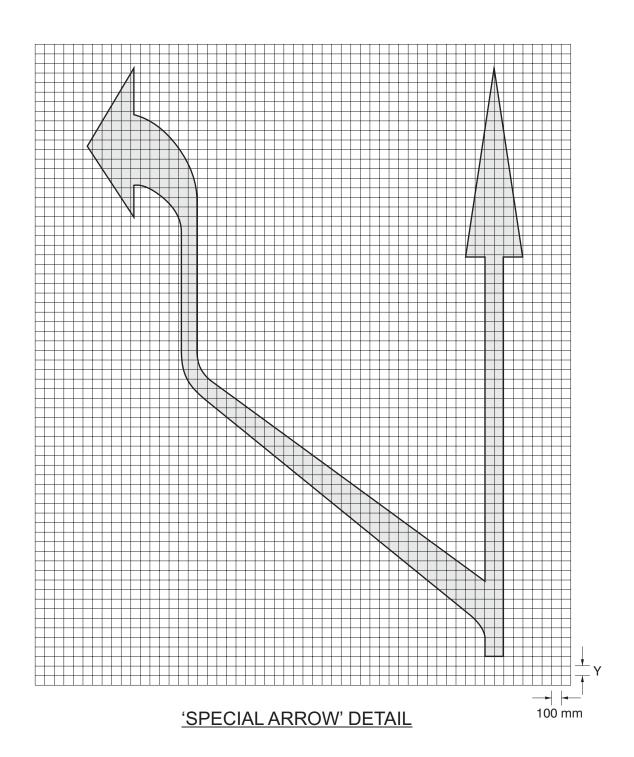
APPROVED AS OFFICIAL TRAFFIC SIGN

Department of Transport and Main Roads Infrastructure Management & Delivery Division

Designed RH 02/21 Checked DJ 02/21 Scale Not to Scale PRINCIPAL ENGINEER (Traffic Engineering)

26/02/21 Date W6-Q05\_3

Page 3 of 6



Note: Minimum length of arrow = 6 m

 $Y = \frac{\text{length of arrow } (\underline{m}\underline{m})}{\text{length of arrow } (\underline{m}\underline{m})}$ 



# RETROFIT BICYCLE LANE IN A LEFT TURN LANE

APPROVED AS OFFICIAL TRAFFIC SIGN

SPECIAL ARROW MARKING

Department of Transport and Main Roads Infrastructure Management & Delivery Division

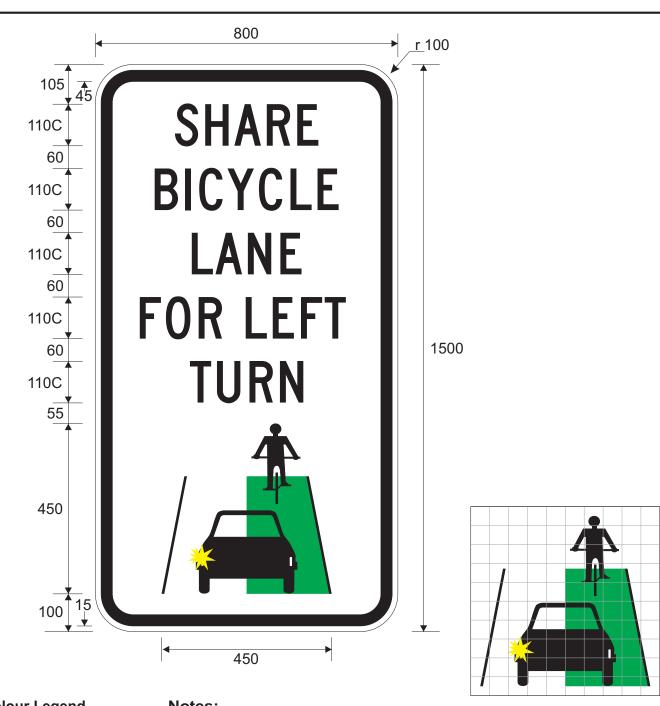
Designed RH 02/21

Checked DJ 02/21

Scale Not to Scale PRINCIPAL ENGINEER (Traffic Engineering)

26/02/21 Date

W6-Q05\_4 Page 4 of 6





Retroreflective green



Retroreflective white

#### Notes:

- 1. This sign and associated special pavement markings must used where a left turn auxiliary lane and bike lane are to "share" the same area of pavement.
- 2. This sign must be used in conjunction with and adjacent to the first "special arrow" line marking as shown in w6-Q05 1, w6-Q05 2 and w6-Q05 3.

APPROVED AS OFFICIAL TRAFFIC SIGN



### RETROFIT BICYCLE LANE IN A LEFT TURN LANE

"SHARE BICYCLE LANE FOR LEFT TURN"

Department of Transport and Main Roads Infrastructure Management & Delivery Division

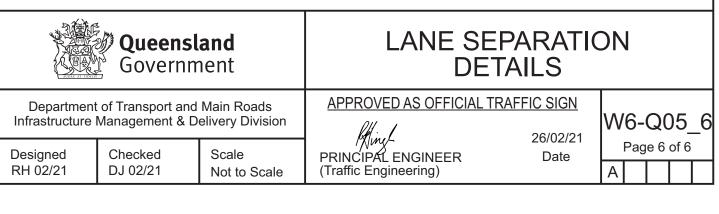
Designed RH 02/21 Checked DJ 02/21

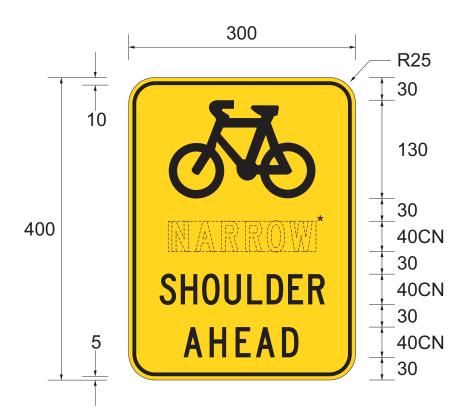
Scale Not to Scale PRINCIPAL ENGINEER (Traffic Engineering)

26/02/21 Date

W6-Q05 5 Page 5 of 6

## **Bicycle Lane Separation** Guide post Kerb lane Flexible support Line marking Bicycle lane Separator Kerb 100mm 2000mm 1200mm Vehicle lanes Minimise transition area length to reduce weave area. Deceleration required in through lane before weave left Note: For more information on the separator refer TRUM, Part 10 Traffic Control and Communication Devices, Section 7-1 Bicycle lane separation devices. LANE SEPARATION Queensland Government **DETAILS** APPROVED AS OFFICIAL TRAFFIC SIGN Department of Transport and Main Roads







Retroreflective yellow



Black

#### Notes:

1. \*Insert either NARROW or NO to describe shoulder as appropriate.

APPROVED AS OFFICIAL TRAFFIC SIGN

- 2. This sign must be used in conjunction with W6-Q06 2.
- 3. For example application of W6-Q06 refer to TRUM volume 1 part 10 *Bicycle Awareness Zones*.



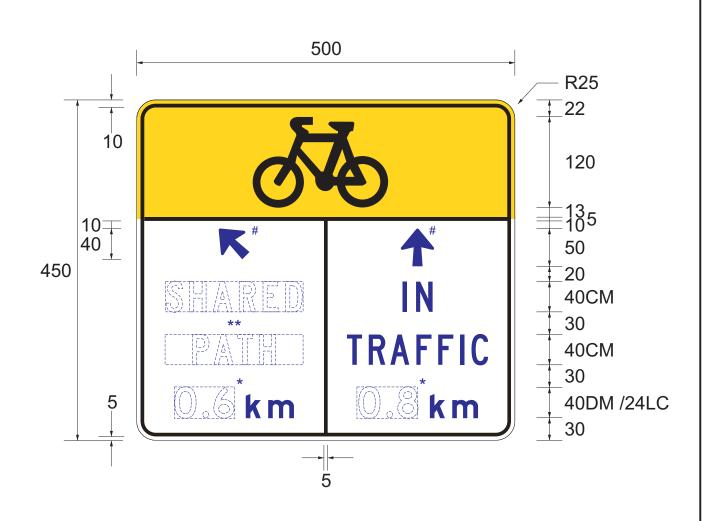
### CYCLIST WARNING SIGN


NARROW SHOULDER AHEAD


Department of Transport and Main Roads Infrastructure Management & Delivery Division

Designed RH 03/21

Checked MM 03/21 Scale Not to Scale PRINCIPAL ENGINEER (Traffic Engineering) 04/03/21 Date W6-Q06\_1 Page 1 of 2







Retroreflective white

Retroreflective yellow

Retroreflective blue

Black

#### Notes:

- 1. This sign is to be used on marked bicycle lanes to guide cyclists to a choice in route via either a shared path/bike path or with vehicular traffic.
- 2. \* Insert the appropriate distance from the sign to:
  - a) where the shared path/bike path route rejoins the vehicular traffic; and
  - b) where the sealed shoulder widens to full width.
- 3. \*\* Insert either SHARED PATH, BIKE PATH or ALT ROUTE where appropriate.
- 4. # Insert the appropriate directional arrow (left, straight ahead or right) ensuring that the arrows read from left-to-right.
- 5. Where required, the left and right information panels may be swapped to ensure that the arrows read from left-to-right.

APPROVED AS OFFICIAL TRAFFIC SIGN

6. This sign must be used in conjunction with W6-Q06\_1.



### CYCLIST WARNING SIGN

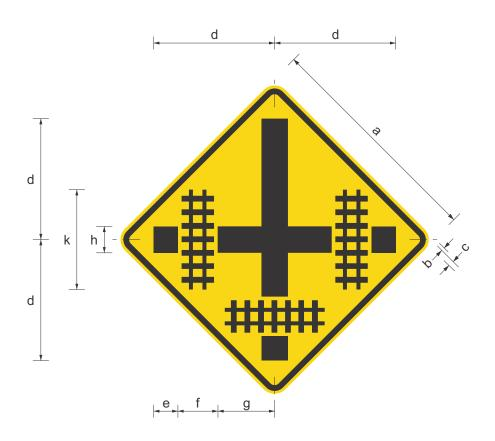
"SHARED PATH .. km / IN TRAFFIC .. km"

Department of Transport and Main Roads Infrastructure Management & Delivery Division

Designed RH 03/21

Checked MM 03/21 Scale Not to Scale PRINCIPAL ENGINEER (Traffic Engineering) 04/03/21 Date W6-Q06\_2 Page 2 of 2

A A



	а		С		-				k	
С	900	12	24	480	96	159	225	105	396	60
D	1200	16	32	640	128	212	300	140	528	80

Retroreflective yellow



Black



# RAILWAY LEVEL CROSSING WARNING SIGN

APPROVED AS OFFICIAL TRAFFIC SIGN

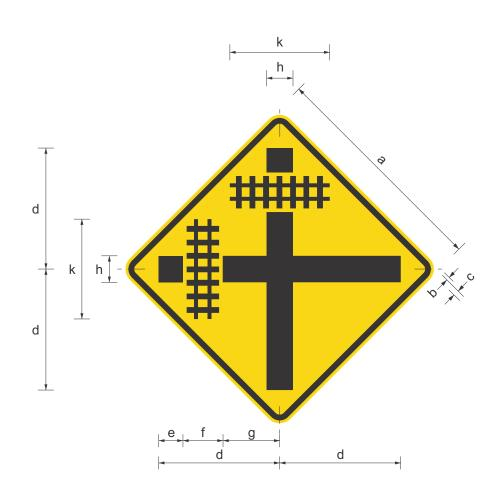
Department of Transport and Main Roads Infrastructure Management & Delivery Division

Designed RH 08/03

Checked JP 10/22

Scale
Not to Scale

PRINCIPAL ENGINEER (Traffic Engineering) 14/10/22 Date W7-13-Q01\_1 Page 1 of 7



	а	b	С	d	е	f	g	h	k	r
В	750	10	20	400	80	132	188	88	330	50
С	900	12	24	480	96	159	225	105	396	60
D	1200	16	32	640	128	212	300	140	528	80



Retroreflective yellow



Black



### WARNING SIGN APPROVED AS OFFICIAL TRAFFIC SIGN

RAILWAY LEVEL CROSSING

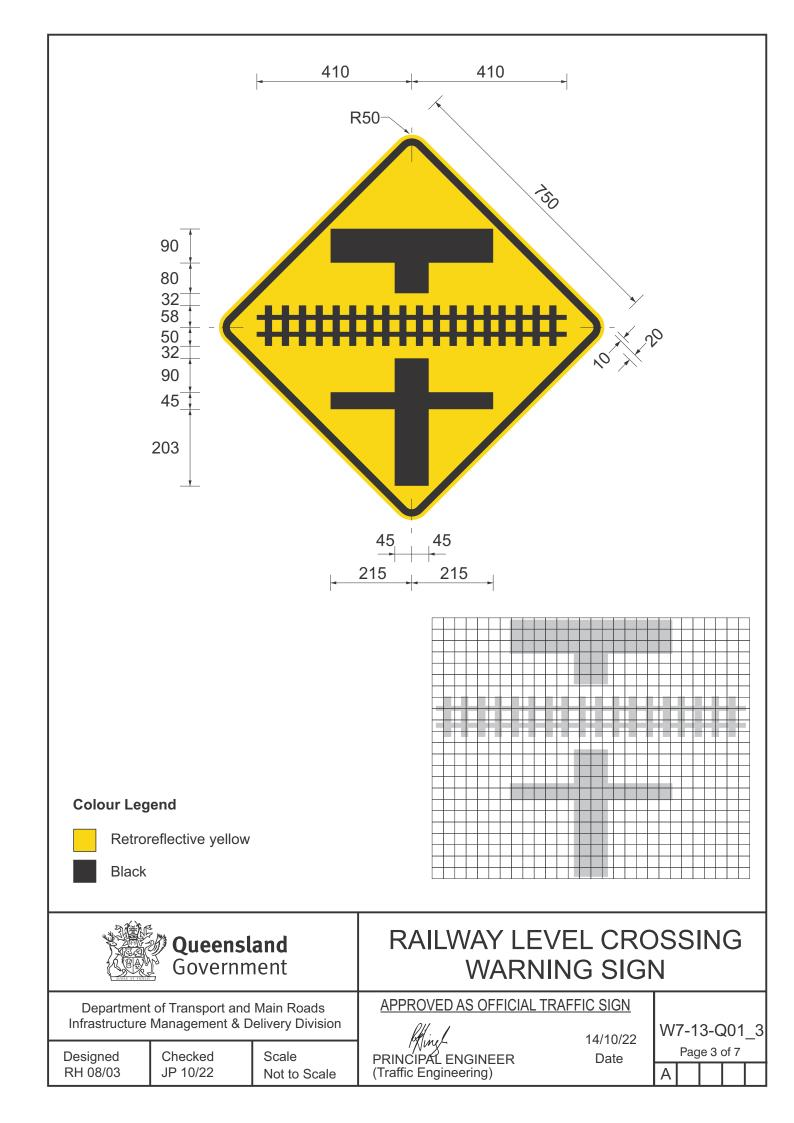
Department of Transport and Main Roads Infrastructure Management & Delivery Division

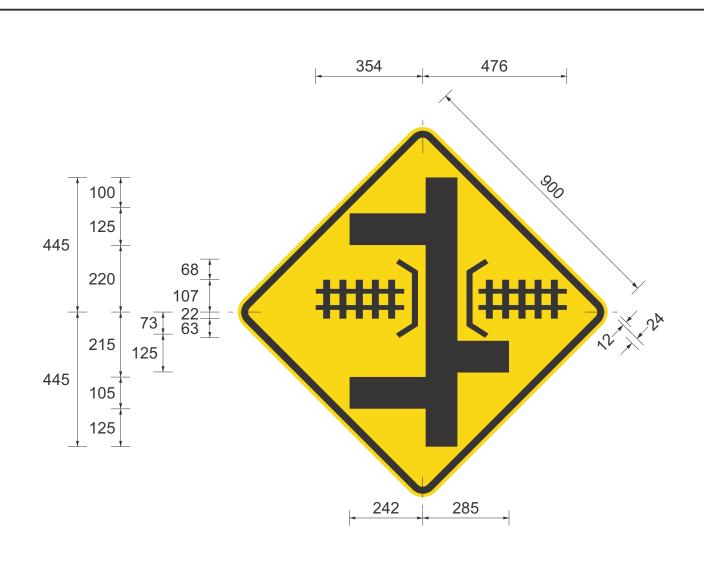
Designed RH 08/03 Checked JP 10/22

Scale Not to Scale PRINCIPAL ENGINEER (Traffic Engineering)

14/10/22 Date

W7-13-Q01 2 Page 2 of 7



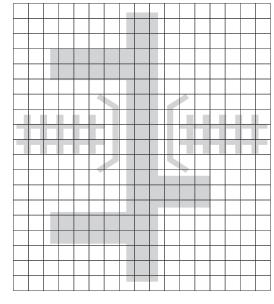




Retroreflective yellow



Black



# **Queensland**Government

Department of Transport and Main Roads Infrastructure Management & Delivery Division

Designed RH 08/03

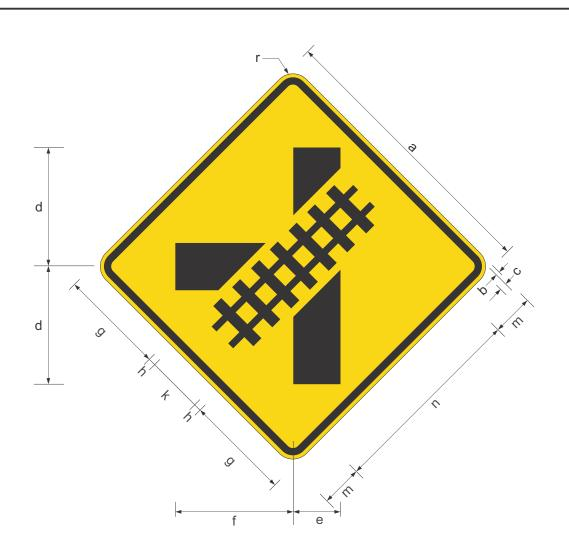
Checked JP 10/22

Scale Not to Scale

# RAILWAY LEVEL CROSSING WARNING SIGN

APPROVED AS OFFICIAL TRAFFIC SIGN

PRINCIPAL ENGINEER (Traffic Engineering) 14/10/22 Date W7-13-Q01\_4 Page 4 of 7



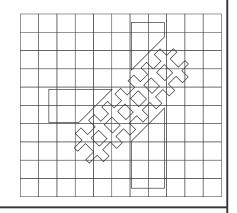
	а	b	С	d	е	f	g	h	k	m	n	r
Α	600	8	16	250	100	250	224	16	120	88	424	40
В	750	10	20	313	125	312	280	20	150	110	530	50
С	900	12	24	375	150	275	336	24	180	132	636	60



Retroreflective yellow



Black



### Queensland Government

Department of Transport and Main Roads Infrastructure Management & Delivery Division

Designed RH 08/03

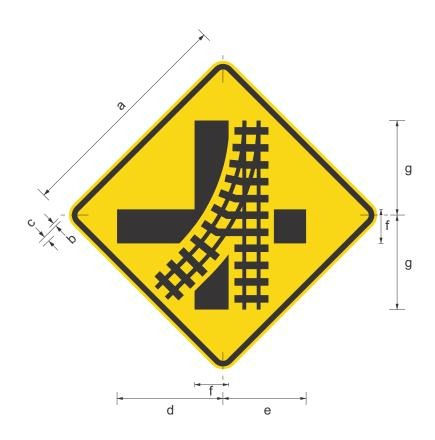
Checked JP 10/22

Scale Not to Scale

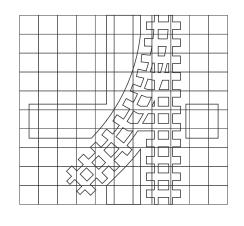
## RAILWAY LEVEL CROSSING WARNING SIGN

APPROVED AS OFFICIAL TRAFFIC SIGN

PRINCIPAL ENGINEER (Traffic Engineering) 14/10/22 Date W7-13-Q01\_5
Page 5 of 7



	а	b	С	d	е	f	g	r
Α	600	8	16	280	220	90	250	40
В	750	10	20	350	275	112	312	50
С	900	12	24	420	330	135	375	60



Retroreflective yellow



Black



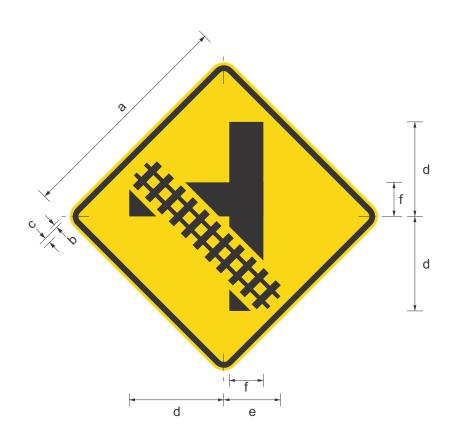
## RAILWAY LEVEL CROSSING WARNING SIGN

APPROVED AS OFFICIAL TRAFFIC SIGN

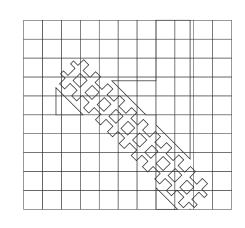
Department of Transport and Main Roads Infrastructure Management & Delivery Division

Designed RH 08/03

Checked JP 10/22 Scale Not to Scale PRINCIPAL ENGINEER (Traffic Engineering) 14/10/22 Date W7-13-Q01\_6 Page 6 of 7



	а	b	С	d	е	f	r
Α	600	8	16	250	150	90	40
В	750	10	20	312	188	112	50
С	900	12	24	375	225	135	60



Retroreflective yellow



Black



## RAILWAY LEVEL CROSSING WARNING SIGN


Department of Transport and Main Roads Infrastructure Management & Delivery Division

Designed Che RH 08/03 JP 1

Checked JP 10/22 Scale Not to Scale PRINCIPAL ENGINEER (Traffic Engineering)

APPROVED AS OFFICIAL TRAFFIC SIGN

14/10/22 Date W7-13-Q01\_7 Page 7 of 7



- 1. For use at open level crossings adjacent to "T" intersections at which there has been a history of problems relating to stacking distance. Distance measured from stop/give way line to 1m from rail.
- 2. \* Insert appropriate distance in metres e.g. 20.
- 3. For optional intersections. See pages 2-7.

#### **Colour Legend**



Black



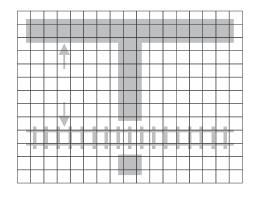
Retroreflective yellow



Retroreflective red



Retroreflective white





RAILWAY LEVEL CROSSING "T" INTERSECTION WARNING SIGN "KEEP TRACK CLEAR - SHORT STACKING"

Department of Transport and Main Roads Infrastructure Management & Delivery Division

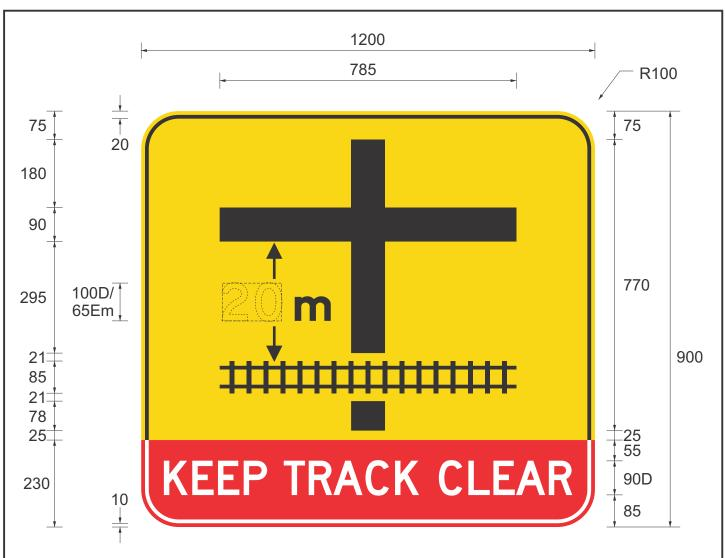
Designed RH 06/05 Checked JP 02/23

Scale Not to Scale PRINCIPAL ENGINEER (Traffic Engineering Practice)

APPROVED AS OFFICIAL TRAFFIC SIGN

03/02/23 Date

W7-Q01 1 Page 1 of 7



- For use at open level crossings adjacent to a cross road intersections at which there has been a history of problems relating to stacking distance. Distance measured from stop/give way line to 1m from rail.
- 2. \* Insert appropriate distance in metres e.g. 20.
- 3. For optional intersection. See pages 1 & 3-7.

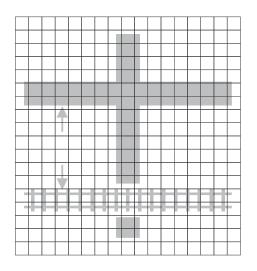
#### **Colour Legend**

Black

Retroreflective yellow

Retroreflective red

Retroreflective white



RAILWAY LEVEL CROSSING

"X" INTERSECTION WARNING SIGN



"KEEP TRACK CLEAR - SHORT STACKING"

APPROVED AS OFFICIAL TRAFFIC SIGN

Department of Transport and Main Roads Infrastructure Management & Delivery Division

Designed RH 06/05

Checked JP 02/23

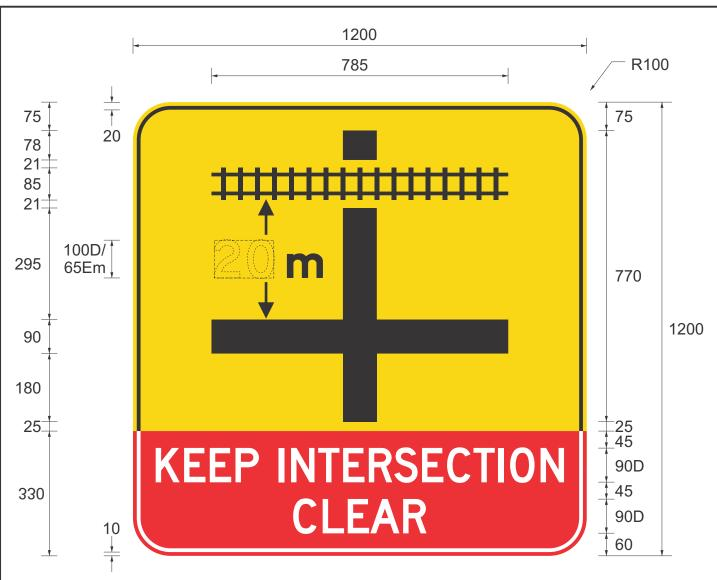
Scale Not to Scale -Miz-

03/02/23 Date

W7-Q01\_2

Page 2 of 7

PRINCIPAL ENGINEER (Traffic Engineering Practice)



- For use at cross road intersections that lead to open level crossings at which there has been a history of problems relating to stacking distance. Distance measured from stop/give way line to 1m from rail.
- 2. \* Insert appropriate distance in metres e.g. 20.
- 3. For optional intersection. See pages 1-2 & 4-7.

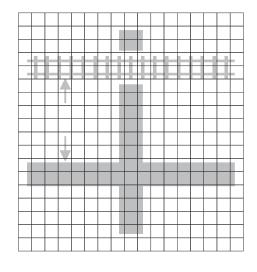
#### **Colour Legend**

Black

Retroreflective yellow

Retroreflective red

Retroreflective white





RAILWAY LEVEL CROSSING
"X" INTERSECTION WARNING SIGN
"KEEP INTERSECTION CLEAR - SHORT STACKING"

Department of Transport and Main Roads Infrastructure Management & Delivery Division

Designed RH 06/05 Checked JP 02/23

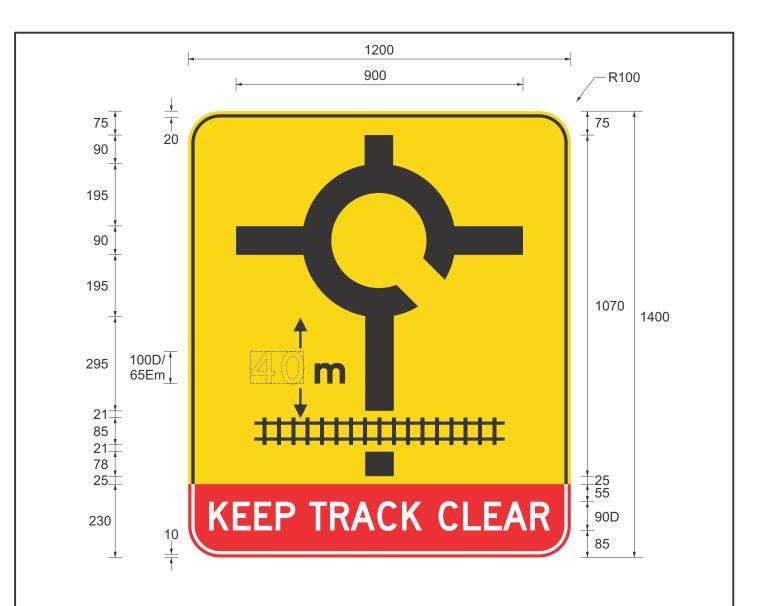
Scale Not to Scale \_Ming\_

APPROVED AS OFFICIAL TRAFFIC SIGN

PRINCIPAL ENGINEER (Traffic Engineering Practice)

03/02/23 Date W7-Q01\_3
Page 3 of 7

A A



- For use at open level crossings adjacent to a roundabout at which there has been a history of problems relating to stacking distance. Distance measured from stop/give way line to 1m from rail.
- 2. \* Insert appropriate distance in metres e.g. 40.
- 3. For optional intersection. See pages 1-3 & 5-7.


#### **Colour Legend**



Retroreflective yellow

Retroreflective red

Retroreflective white





## RAILWAY LEVEL CROSSING ROUNDABOUT WARNING SIGN

"KEEP TRACK CLEAR - SHORT STACKING"

Department of Transport and Main Roads Infrastructure Management & Delivery Division

Designed Checked RH 06/05 JP 02/23

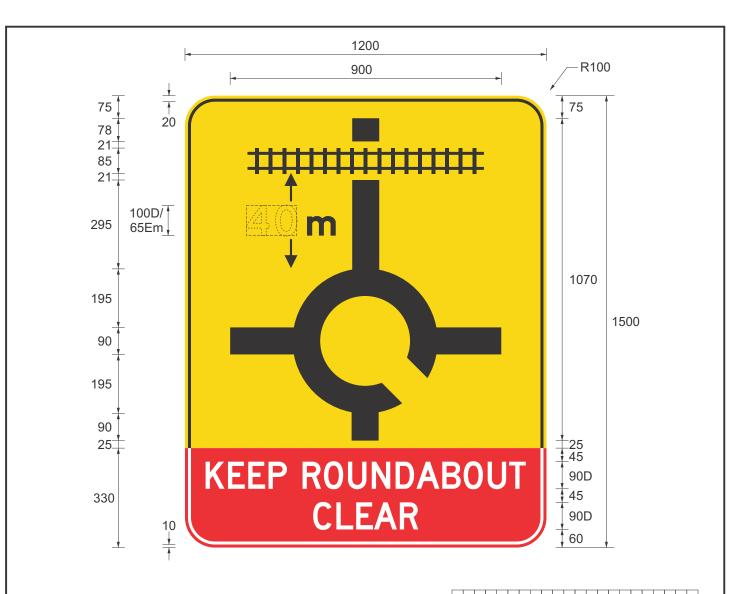
Scale Not to Scale PRINCIPAL ENGINEER (Traffic Engineering Practice)

<u>APPROVED AS OFFICIAL TRAFFIC SIGN</u>

03/02/23 W7-Q01\_4

Date

Page 4 of 7



- For use at roundabouts that lead to open level crossings at which there has been a history of problems relating to stacking distance. Distance measured from stop/give way line to 1m from rail.
- 2. \* Insert appropriate distance in metres e.g. 40.
- 3. For optional intersection. See pages 1-4 & 6-7.

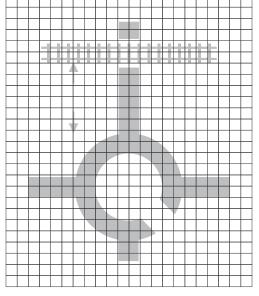
#### **Colour Legend**



Retroreflective yellow

Retroreflective red

Retroreflective white





## RAILWAY LEVEL CROSSING ROUNDABOUT WARNING SIGN

"KEEP ROUNDABOUT CLEAR - SHORT STACKING"

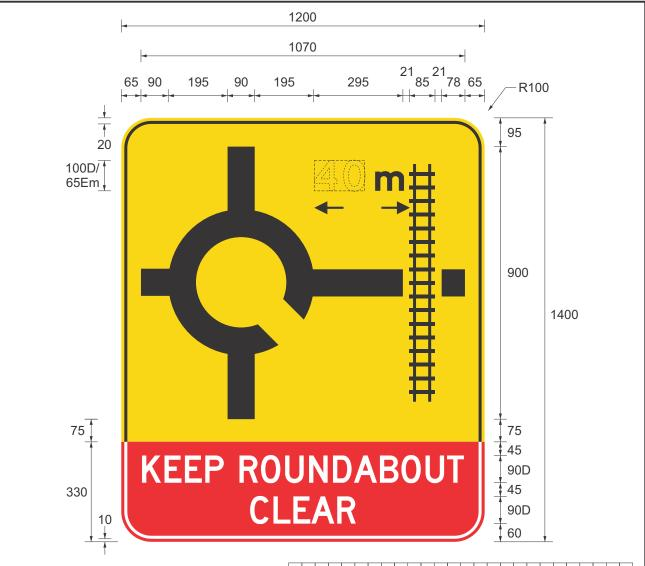
Department of Transport and Main Roads Infrastructure Management & Delivery Division

Designed RH 06/05 Checked JP 02/23

Scale Not to Scale PRINCIPAL ENGINEER (Traffic Engineering Practice)

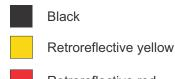
<u>APPROVED AS OFFICIAL TRAFFIC SIGN</u>

03/02/23 Date W7-Q01\_5
Page 5 of 7



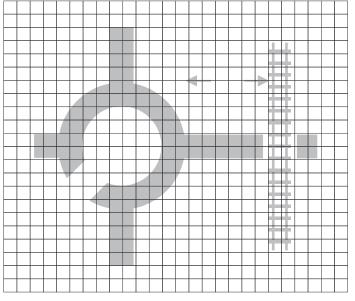
- For use at roundabouts that lead to open level crossings on side roads at which there has been a history of problems relating to stacking distance. Distance measured from stop/give way line to 1m from rail.
- 2. \* Insert appropriate distance in metres e.g. 40.
- 3. For optional intersection. See pages 1-5 & 7.

#### **Colour Legend**



Retroreflective red

Retroreflective white





## RAILWAY LEVEL CROSSING ROUNDABOUT WARNING SIGN

"KEEP ROUNDABOUT CLEAR - SHORT STACKING"

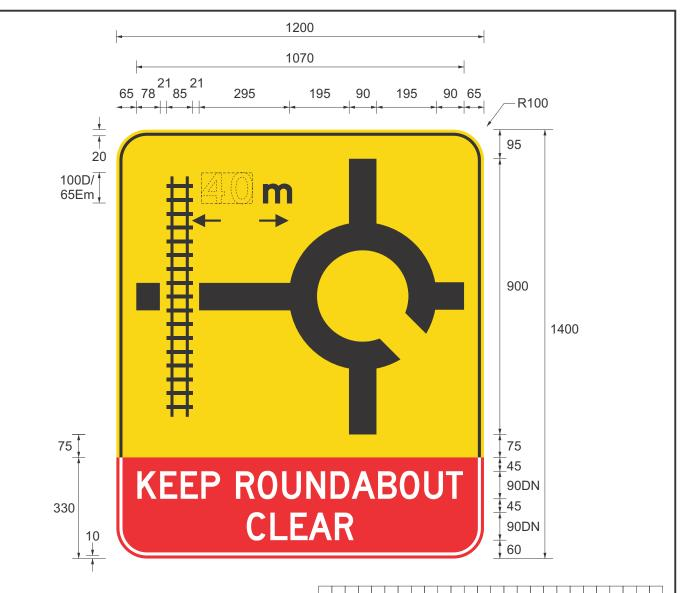
Department of Transport and Main Roads
Infrastructure Management & Delivery Division

Designed RH 06/05 Checked JP 02/23

Scale Not to Scale PRINCIPAL ENGINEER (Traffic Engineering Practice)

<u>APPROVED AS OFFICIAL TRAFFIC SIGN</u>

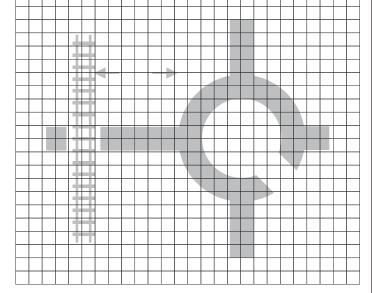
03/02/23 Date W7-Q01\_6 Page 6 of 7



- For use at roundabouts that lead to open level crossings on side roads at which there has been a history of problems relating to stacking distance. Distance measured from stop/give way line to 1m from rail.
- 2. \* Insert appropriate distance in metres. e.g. 40.
- 3. For optional intersection. See pages 1-6.

#### **Colour Legend**







RAILWAY LEVEL CROSSING ROUNDABOUT WARNING SIGN

"KEEP ROUNDABOUT CLEAR - SHORT STACKING"

Department of Transport and Main Roads Infrastructure Management & Delivery Division

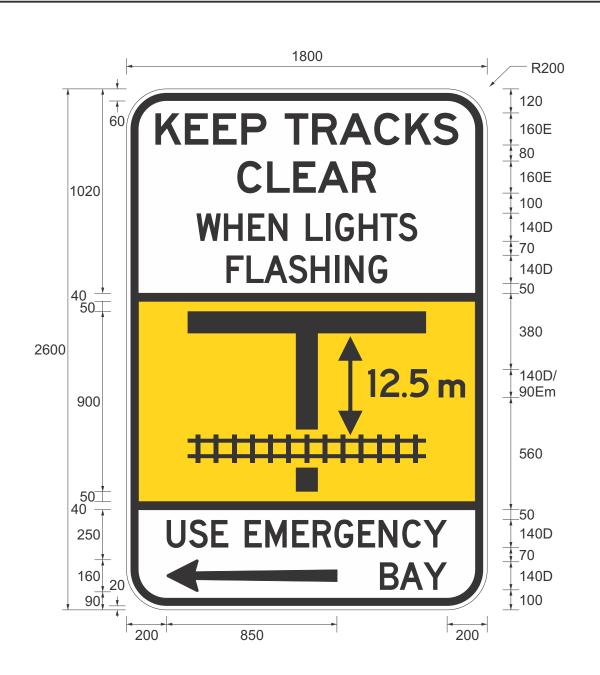
Designed RH 06/05 Checked JP 02/23

Scale Not to Scale PRINCIPAL ENGINEER (Traffic Engineering Practice)

<u>APPROVED AS OFFICIAL TRAFFIC SIGN</u>

03/02/23 Date W7-Q01\_7

Page 7 of 7





Retroreflective white

Retroreflective yellow

Retroreflective red

Black

#### Notes

- 1. This sign may be used to warn drivers of long combination vehicles to wait in the designated storage lane due to the limited stacking length on a side road between the intersection and a railway crossing.
- 2. This sign shall be used with flashing light panel TC2092.
- 3. For terminating road sign, refer to page 2.
- 4. \*Insert appropriate distance in metres, e.g. 12.5.
- 5. For intersection image dimension details refer to Symbol B on page 3.

APPROVED AS OFFICIAL TRAFFIC SIGN



RAILWAY LEVEL CROSSING WARNING SIGN "USE EMERGENCY BAY"

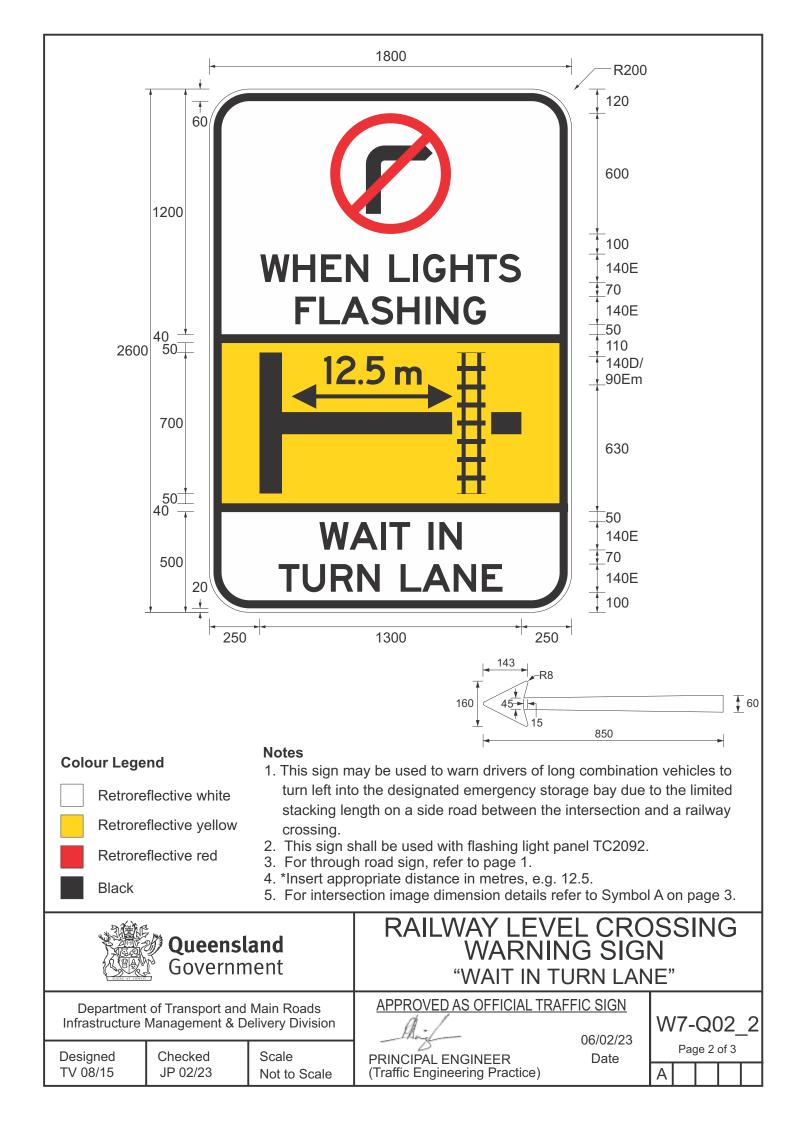
Department of Transport and Main Roads Infrastructure Management & Delivery Division

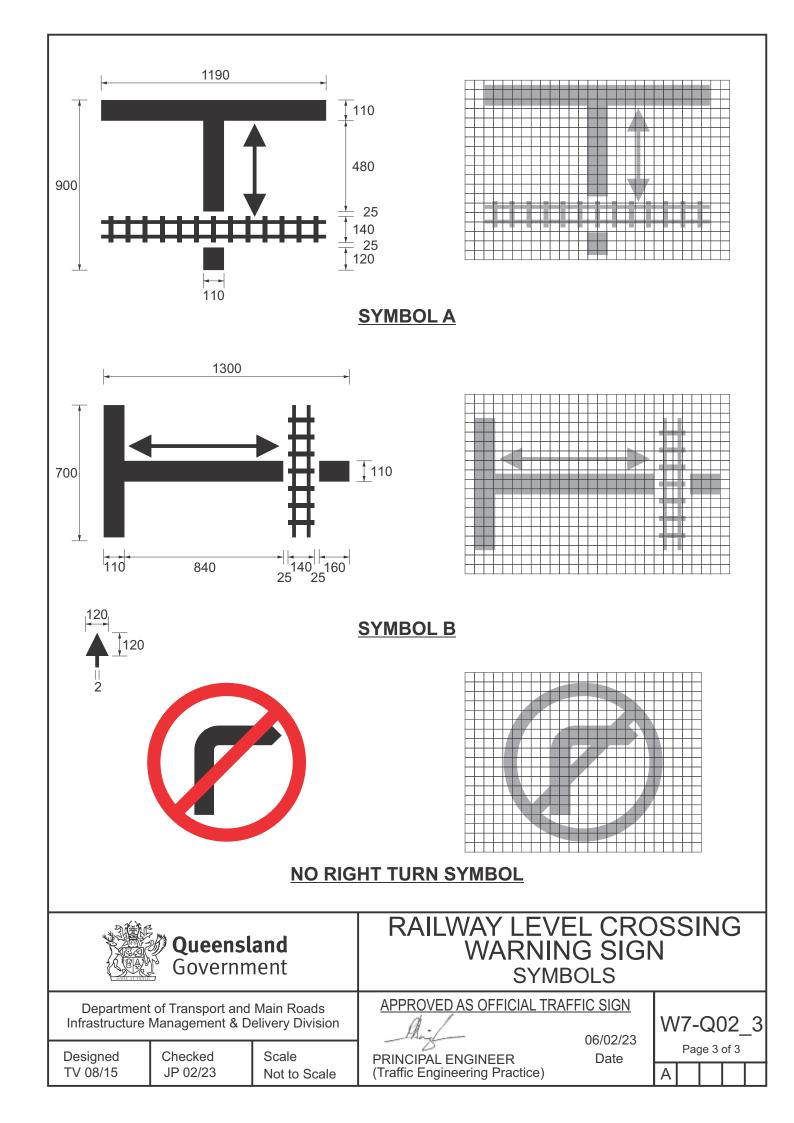
Designed TV 08/15 Checked JP 02/23

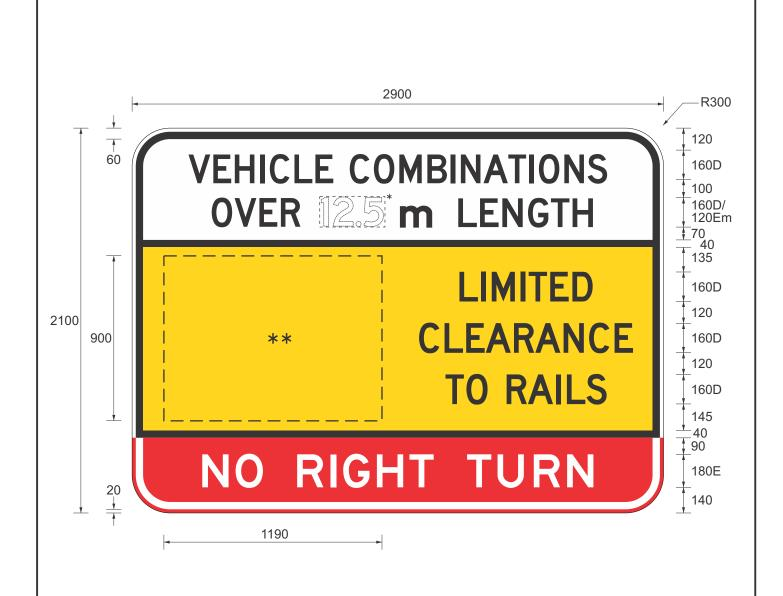
Scale Not to Scale PRINCIPAL ENGINEER (Traffic Engineering Practice) 06/02/23 Date

Page 1 of 3

W7-Q02\_1











Black



Retroreflective yellow



Retroreflective red



Retroreflective white

#### Notes:

- 1. This sign may be used to warn of a limited queuing distance on a side road, which allows safe storage between the intersection and a railway crossing.
- 2. \*Insert appropriate distance in metres, e.g. 12.5.
- 3. \*\* Insert symbol A or B (see page 2).



Department of Transport and Main Roads Infrastructure Management & Delivery Division

Designed RH 07/05 Checked JP 02/23

Scale Not to Scale

# RAILWAY LEVEL CROSSING WARNING SIGN "LIMITED CLEARANCE TO RAILS"

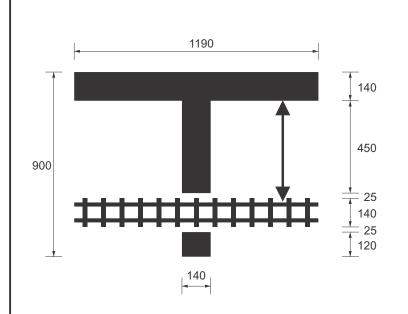
APPROVED AS OFFICIAL TRAFFIC SIGN


PRINCIPAL ENGINEER (Traffic Engineering Practice) 06/02/23

Date

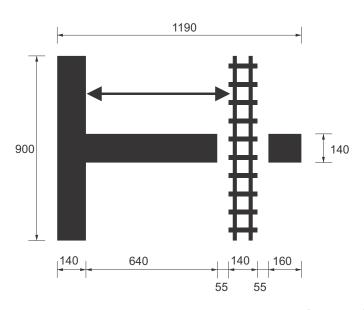
W7-Q03 1

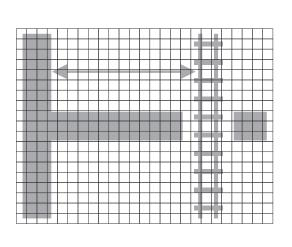
Page 1 of 2





#### **SYMBOL A**





#### SYMBOL B



Department of Transport and Main Roads Infrastructure Management & Delivery Division

Designed RH 07/05 Checked JP 02/23

Scale Not to Scale

## RAILWAY LEVEL CROSSING WARNING SIGN "LIMITED CLEARANCE TO RAILS"

APPROVED AS OFFICIAL TRAFFIC SIGN

PRINCIPAL ENGINEER

06/02/23

Date (Traffic Engineering Practice)

W7-Q03\_2

Page 2of 2



	а	b	С	d	е	f	r
SIZE A	600	200	5	10	45	110E/110(lc)	25
SIZE B	750	250	5	10	55	140E/140(lc)	25
SIZE C	900	300	5	10	70	160E/160(lc)	25
SIZE D	1200	400	5	10	90	220E/220(Ic)	25



Black



Retroreflective yellow

#### **Notes**

1. \*Insert appropriate distance in kilometers as required. E.g 1.



### SUPPLEMENTARY PLATE

"X km"

a Department of Transport and Main Roads Infrastructure Management & Delivery Division

APPROVED AS OFFICIAL TRAFFIC SIGN

23/06/16

W8-5-Q01

Designed TV 09/13

Checked DJ 09/13

Scale Not to Scale

PRINCIPAL ENGINEER (Traffic Engineering)

Date

В



	а	b	С	d	е	f	g	r
W8-Q01A	600	400	5	15	75	100CN	50	25
W8-Q01B	750	500	10	30	94	125CN	62	50
W8-Q01C	900	600	10	30	112	150CN	76	50



Black



Designed

RH 8/95

Retroreflective yellow

#### **Notes**

1. This signs should only be used with W7-7.

APPROVED AS OFFICIAL TRAFFIC SIGN

2. W8-Q01A illustrated



### SUPPLEMENTARY PLATE "CANE RAILWAY"

Department of Transport and Main Roads Infrastructure Management & Delivery Division

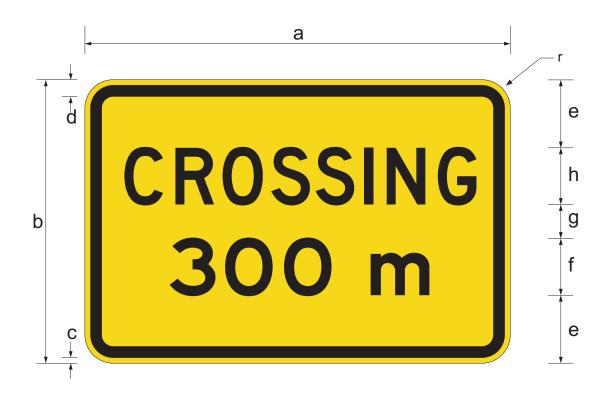
JD 8/95

Checked Scale

Not to Scale

PRINCIPAL ENGINEER (Traffic Engineering) 24/06/16 Date

W8-Q01



	а	b	С	d	е	f	g	h	r
W8-Q02B	750	500	10	30	120	100E/100E(Ic)	60	100D	50
W8-Q02C	900	600	10	30	144	120E/120E(Ic)	72	120DN	50



Black



Retroreflective yellow



### SUPPLEMENTARY PLATE "CROSSING 300m"

Department of Transport and Main Roads Infrastructure Management & Delivery Division

Designed Checked RH 8/95 JD 8/95

cked Scale 8/95 Not to Scale PRINCIPAL ENGINEER

(Traffic Engineering)

APPROVED AS OFFICIAL TRAFFIC SIGN

24/06/16 Date W8-Q02



	а	b	С	d	е	f	g	r
Α	600	400	5	15	75	100E	50	25
В	750	500	10	30	94	125E	62	50
С	900	600	10	30	112	150E	75	50

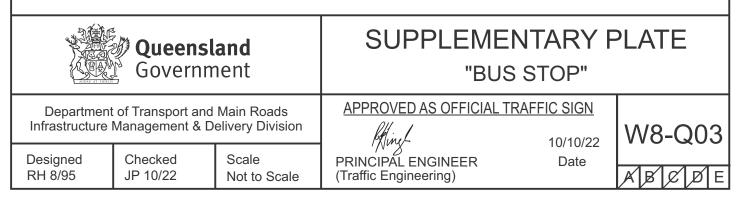
#### Notes:

- 1. This sign shall only be used with W6-3.
- 2. Refer to the Queensland Road Safety Technical User Volumes (QRSTUV) Guide to Schools for guidance.

#### **Colour Legend**

Black (legend and border)

Fluorescent retroreflective yellow/green (background)







Black



Retroreflective yellow



### SUPPLEMENTARY PLATE "WAIT TILL ROAD CLEAR"

APPROVED AS OFFICIAL TRAFFIC SIGN

Department of Transport and Main Roads Infrastructure Management & Delivery Division

Designed RH 8/95 Checked JD 8/95 Scale Not to Scale PRINCIPAL ENGINEER (Traffic Engineering) 24/06/16 Date W8-Q05

A B





Black



Retroreflective yellow



### SUPPLEMENTARY PLATE "WATCH FOR TRAFFIC"

APPROVED AS OFFICIAL TRAFFIC SIGN

Department of Transport and Main Roads

Infrastructure Management & Delivery Division

Designed RH 8/95

Checked JD 8/95

Scale Not to Scale PRINCIPAL ENGINEER (Traffic Engineering)

24/06/16 Date

W8-Q06

В



	а	b	С	d	е	f	g	h	r
W8-Q10A	600	400	8	24	75	100C	50	100B	40
W8-Q10B	750	500	10	30	94	125C	62	125B	50
W8-Q10C	900	600	16	48	113	150C	74	150B	60

Retroreflective yellow



Black



# SUPPLEMENTARY PLATE "AT RAIL CROSSING"

APPROVED AS OFFICIAL TRAFFIC SIGN

Department of Transport and Main Roads Infrastructure Management & Delivery Division

Designed Checked Scale
TV 05/19 DJ 05/19 Not to Scale

PRINCIPAL ENGINEER (Traffic Engineering) 28/05/19

W8-Q10

Date A



	а	b	С	d	е	f	g	h	r
SIZE A	600	400	5	15	60	80E	35	50E	25
SIZE B	750	500	10	20	75	100E	45	60E	50
SIZE C	900	600	15	45	90	120E	52.5	75E	100





Black



Retroreflective yellow

**Note:** This sign shall only be used to supplement W6-Q04\_1 and W6-Q04\_2.

# **Queensland**Government

### SUPPLEMENTARY PLATE "SHARE THE ROAD"

APPROVED AS OFFICIAL TRAFFIC SIGN

Department of Transport and Main Roads Infrastructure Management & Delivery Division

Designed RH 02/21

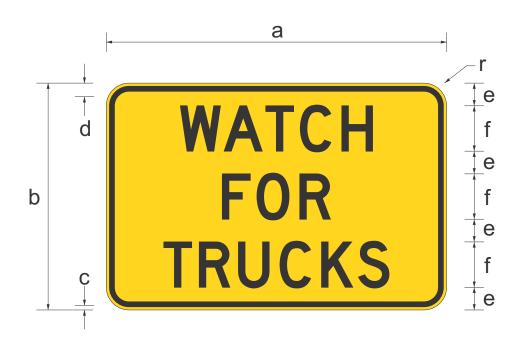
Checked JP 12/23

Scale Not to Scale PRINCIPAL ENGINEER (Traffic Engineering) 13/12/23

Date

W8-Q11

A B



	а	b	С	d	е	f	r
Α	600	400	5	15	40	80D	25
В	750	500	10	30	50	100D	50
С	900	600	10	30	60	120D	50



Retroreflective yellow



Black

**Note:** Supplements curve warning signs on narrow windy roads when there have been problems with large vehicles sweeping across the centre line.



### SUPPLEMENTARY PLATE WATCH FOR TRUCKS

Department of Transport and Main Roads Infrastructure Management & Delivery Division

Designed RH 05/23

Checked JP 05/23

Scale Not to Scale PRINCIPAL ENGINE

PRINCIPAL ENGINEER (Traffic Engineering Practice)

APPROVED AS OFFICIAL TRAFFIC SIGN

11/05/23 Date W8-Q12



	а	b	С	d	е	f	g	r
Α	600	400	5	15	100	65D	70	25
В	750	500	10	30	125	85D	80	50
С	900	600	10	30	150	100D	100	50

Note: This sign shall only be used below the Stock warning sign (W5-38).

# W5-38 WANDERING STOCK

### **Colour Legend**



Black (legend and border)



Retroreflective yellow (background)



# SUPPLEMENTARY WARNING PLATE WANDERING STOCK

Department of Transport and Main Roads Infrastructure Management & Delivery Division

Designed RH 03/23

Checked JP 03/23

Scale Not to Scale DRINGIPAL ENGIN

PRINCIPAL ENGINEER (Traffic Engineering Practice)

APPROVED AS OFFICIAL TRAFFIC SIGN

24/03/23 Date W8-Q13



	а	b	С	d	е	f	g	r
Α	600	400	5	15	90	80C	60	25
В	750	500	10	30	112	100C	76	50
С	900	600	10	30	134	120C	92	50

#### Notes:

- 1. For use in exposed areas where there is potential vehicle stability issues arising from strong cross winds.
- 2. To be used with W5-Q12, as shown in the example.

### W5-Q12 **HIGH WIND AREA Example**

#### **Colour Legend**

Retroreflective yellow

Black



### SUPPLEMENTARY PLATE HIGH WIND AREA

Department of Transport and Main Roads Infrastructure Management & Delivery Division

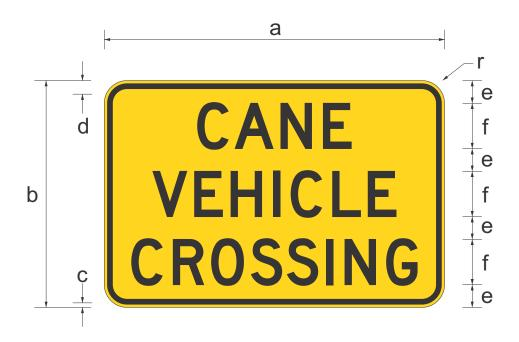
Designed RH 05/23 Checked JP 05/23

Scale Not to Scale PRINCIPAL ENGINEER (Traffic Engineering Practice)

APPROVED AS OFFICIAL TRAFFIC SIGN

22/05/23 Date

W8-Q14



	а	b	С	d	е	f	r
Α	600	400	5	15	40	80D	25
В	750	500	10	30	50	100D	50
С	900	600	10	30	60	120D	50



**Note:** Sign is to be mounted under Q5-50-Q01.

#### **Colour Legend**

Retroreflective yellow

Black

**Example use** 

SUPPLEMENTARY PLATE

CANE VEHICLE CROSSING

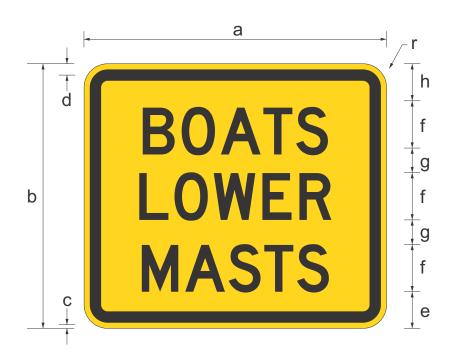


APPROVED AS OFFICIAL TRAFFIC SIGN Department of Transport and Main Roads Infrastructure Management & Delivery Division

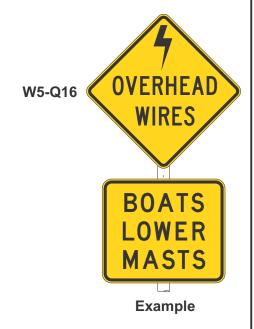
Designed RH 06/99 Checked JP 05/23

Scale Not to Scale PRINCIPAL ENGINEER (Traffic Engineering Practice) 11/05/23 Date

W8-Q15



	а	b	С	d	е	f	g	h	r
SIZE A	650	550	10	30	75	100D	50	75	50
SIZE B	800	800	15	45	97	125D	65	98	75



Retroreflective yellow

Black

#### Note:

1. To be erected under the sign W5-Q16. See example.

APPROVED AS OFFICIAL TRAFFIC SIGN



### SUPPLEMENTARY PLATE BOATS LOWER MASTS

Department of Transport and Main Roads Infrastructure Management & Delivery Division

Designed RH 04/98

Checked JP 05/23 Scale
Not to Scale

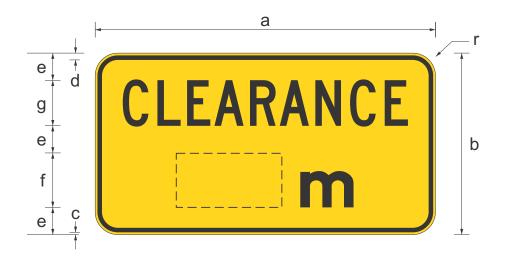
Ang -

PRINCIPAL ENGINEER (Traffic Engineering Practice)

08/05/23

Date

W8-Q16



	а	b	С	d	е	f	g	r
SIZE A	750	400	5	15	60	120D/80Em	100C	50
SIZE B	950	500	10	30	75	150D/100Em	125C	50







#### Notes:

1. This sign may be installed in conjunction with W5-Q16 to show the clearance to overhead wires traversing a roadway, waterway or thoroughfare - see example.

APPROVED AS OFFICIAL TRAFFIC SIGN

2. \* Insert appropriate clearance, e.g. 4.6.



# SUPPLEMENTARY PLATE "CLEARANCE ... m"

Department of Transport and Main Roads Infrastructure Management & Delivery Division

Designed TV 1/14

Checked JP 05/23 Scale Not to Scale PRINCIPAL ENGIN

PRINCIPAL ENGINEER (Traffic Engineering Practice)

15/05/23 Date W8-Q17



	а	b	С	d	е	f	g	h	r
Α	600	400	5	15	64	55C	53	54	25
В	750	500	10	30	80	70C	65	65	50
С	900	600	10	30	96	85C	76	77	50

#### Notes:

- 1. This supplementary plate is only to be used in conjunction with and installed under a Wildlife Warning or Wildlife Information sign.
- 2. The 1300 ANIMAL (1300 264625) number is an initiative of and operated by the RSPCA.
- 3. This supplementary plate should only be installed at locations where there is a documented history of injured animals.
- 4. All locations for the installation of the supplementary plate must be requested by the RSPCA.
- 5. For information on the use of this sign refer to Queensland MUTCD Part 2.

### Colour Legend

Retroreflective white

Retroreflective green



### SUPPLEMENTARY PLATE

REPORT INJURED ANIMALS PHONE 1300 ANIMAL

Department of Transport and Main Roads Infrastructure Management & Delivery Division

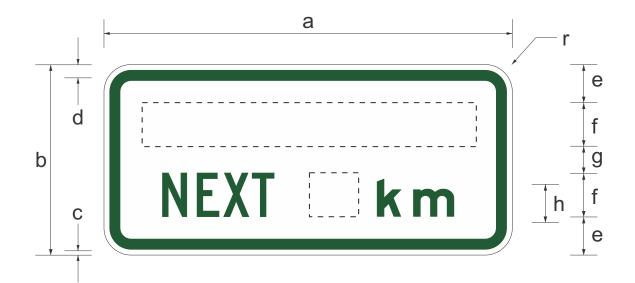
Designed Checked Sca RH 06/23 JP 06/23 Not

Scale Not to Scale

PRINCIPAL ENGINEER (Traffic Engineering Practice)

APPROVED AS OFFICIAL TRAFFIC SIGN

08/06/23 Date W8-Q18



	а	b	С	d	е	f	g	h	r
SIZE A	750	350	10	30	70	80C	50	70Em	50
SIZE B	900	400	10	30	70	100C	60	85Em	50



Retroreflective white

Retroreflective green

### Notes:

- 1. This sign may be installed under W5-Q20 if motorists are likely to encounter animals over a km of road.
- 2. Insert appropriate animal name and distance. For long animal name refer to W8-Q19 2.

APPROVED AS OFFICIAL TRAFFIC SIGN

3. For information on the use of this sign refer to Queensland MUTCD Part 2.



# SUPPLEMENTARY PLATE "ANIMAL NAME NEXT ...km"

Department of Transport and Main Roads Infrastructure Management & Delivery Division

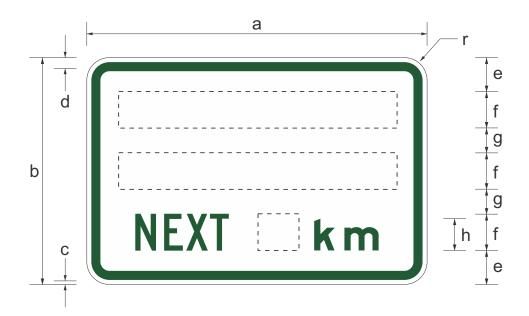
Designed RH 06/23

Checked JP 06/23

Scale Not to Scale PRINCIPAL ENGINEER

12/06/23 Date W8-Q19\_1 Page 1 of 2

PRINCIPAL ENGINEER (Traffic Engineering Practice)



	а	b	С	d	е	f	g	h	r
SIZE A	750	500	10	30	75	80C	55	70Em	50
SIZE B	900	600	10	30	90	100C	60	85Em	50



Retroreflective white

Retrore

Retroreflective green

### Notes:

- 1. This sign may be installed under W5-Q20 if motorists are likely to encounter animals over a km of road.
- 2. Insert appropriate animal name and distance.
- 3. For information on the use of this sign refer to Queensland MUTCD Part 2.

APPROVED AS OFFICIAL TRAFFIC SIGN



### SUPPLEMENTARY PLATE

"ANIMAL NAME NEXT ...km"

Department of Transport and Main Roads Infrastructure Management & Delivery Division

Designed RH 06/23

Checked JP 06/23

Scale Not to Scale PRINCIPAL ENGINEER (Traffic Engineering Practice) 12/06/23 Date W8-Q19\_2 Page 2 of 2

